

SCHOOL PERFORMANCE FACT SHEET CALENDAR YEARS 2020 & 2021

Business Management, AA – 13 Months

On-Time Completion Rates (Graduation Rates)

Includes data for the two calendar years prior to reporting.

Calendar Year	Number of Students Who Began the Program	Students Available for Graduation	Number of On-Time Graduates	On-Time Completion Rate
2020	16	16	6	38%
2021	15	15	5	33%

Student's Initials:	Date:	

Initial only after you have had sufficient time to read and understand the information.

Students Completing Within 150% of the Published Program Length

Calendar Year	Number of Students Who Began the Program	Students Available for Graduation	150% Graduates	150% Completion Rate
2018	11	11	9	82%
2019	13	13	9	69%
2020	16	16	9	56%
2021	15	15	5	33%

Student's Initials: D	Date:
-----------------------	-------

Initial only after you have had sufficient time to read and understand the information.



Job Placement Rates

Includes data for the two calendar years prior to reporting.

Calendar Year	Number of Students Who Began Program	Number of Graduates	Graduates Available for Employment	Graduates Employed in the Field	Placement Rate % Employed in the Field
2020	16	9	7	5	71%
2021	15	5	5	4	80%

You may obtain from the institution a list of the employment positions determined to be in the field for which a student received education and training by contacting the Director of Career Services.

Gainfully Employed Categories

Includes data for the two calendar years prior to reporting.

Part-Time vs. Full-Time Employment

Calendar Year	Graduates Employed in the Field 20-29 Hours per Week	Graduates Employed in the Field at Least 30 Hours per Week	Total Graduates Employed in the Field
2020	1	4	5
2021	2	2	4

Student's Initials:	Date:
Initial only after you have had s	ufficient time to read and understand the information



Single Position vs. Concurrent Aggregated Position

Calendar	Graduates	Graduates Employed in	Total Graduates
Year	Employed in the	the Field in Concurrent	Employed in the
	Field in a Single	Aggregated Positions	Field
	Position		
2020	4	1	5
2021	4	0	4

Self-Employed / Freelance Positions

Calendar Year	Graduates Employed who are Self- Employed or Working Freelance	Total Graduate Employed in the Field
2020	1	5
2021	1	4

Institutional Employment

Calendar	Graduates Employed in the Field who are	Total Graduates
Year	Employed by the Institution, an Employer	Employed in the
	Owned by the Institution, or an Employer	Field
	who Shares Ownership with the Institution.	
2020	0	5
2021	0	4

Student's Initials:	Date:		
-			

Initial only after you have had sufficient time to read and understand the information.



License Examination Passage Rates

Includes data for the two calendar years prior to reporting. This program does not have a license examination.

Calendar Year	Number of Graduates in Calendar Year	Number of Graduates Taking Exam	Number Who Passed First Available Exam	Number Who Failed First Available Exam	Passage Rate
2020	NA	NA	NA	NA	NA
2021	NA	NA	NA	NA	NA

Licensure examination passage data is not available from the state agency administering the examination. We are unable to collect data from 0 graduates.

Student's Initials:	Date:
Initial only after you have had su	ufficient time to read and understand the information.



Salary and Wage Information

Includes data for the two calendar years prior to reporting.

Annual salary and wages reported for graduates employed in the field.

Cale	Gradu	Grad	\$10 ,	\$15,	\$25,	\$30,	\$35,	\$40,	\$45,	\$50 ,	No
ndar	ates	uates	001	001	001	001	001	001	001	001	Sala
Year	Availa	Empl	-	-	-	-	-	-	-	-	ry
	ble for	oyed	\$15 ,	\$20 ,	\$30,	\$35,	\$40 ,	\$45,	\$50 ,	\$55 ,	Rep
	Emplo	in	000	000	000	000	000	000	000	000	orte
	yment	Field									d
2020	7	5	0	0	0	1	1	1	0	2	0
2021	5	4	0	1	0	1	0	1	0	1	0

A list of sources used to substantiate salary disclosures is available from the school. Please see the Director of Career Services.

Student's Initials:	Date:	
Initial only after you have had	ufficient time to read and understand the information.	

Cost of Educational Program

Total charges for the program for students completing on-time in 2021: \$31,766. Total charges may be higher for students that do not complete on-time.

Total charges for the program for students completing on-time in 2020: \$31,170. Total charges may be higher for students that do not complete on-time.

Student's Initials:	Date:
Initial only after you have had so	ufficient time to read and understand the information.



Federal Student Loan Debt at Platt College

Calendar	Most recent	The	The average	The
Year(s)	three-year	percentage of	amount of	percentage of
	cohort default	enrolled	federal student	graduates in
	rate, as	students in	loan debt of	2020/2021
	reported by	2020/2021	2020/2021	who took out
	the United	receiving	graduates who	federal
	State	federal	took out	student loans
	Department of	student loans	federal student	to pay for this
	Education. ¹	to pay for this	loans at this	program.
		program.	institution:	
2020	4.8%	81%	\$18,881	78%
2021	0.70%	67%	\$17,636	26%

¹The percentage of students who defaulted on their federal student loans is called the Cohort Default Rate (CDR). It shows the percentage of this school's students who were more than 270 days (9 months) behind on their federal student loans within three years of when the first payment was due. This is the most recent CDR reported by the U.S. Department of Education.

Initial only after yo	ou have had sufficie	ent time to read and	l understand th	e information.

Student's Initials: _____ Date: ____





This fact sheet is filed with the Bureau for Private Postsecondary Education. Regardless of any information you may have relating to completion rates, placement rates, starting salaries, or license exam passage rates, this fact sheet contains the information as calculated pursuant to state law.

Any questions a student may have regarding this fact sheet that have not been satisfactorily answered by the institution may be directed to the Bureau for Private Postsecondary Education at 1747 N. Market Blvd, Suite 225, Sacramento, CA 95834, www.bppe.ca.gov, toll-free telephone number (888)370-7589 or by fax (916)263-1897.

Student Name – Print	-
Student Signature	Date
School Official	Date



Definitions

- "Number of Students who Began the Program" means the number of students who began a program who were scheduled to complete the program within 100% of the published program length within the reporting calendar year and excludes all students who cancelled during the cancellation period.
- "Students Available for Graduation" is the number of students who began the program minus the number of students who have died, been incarcerated, or been called to active military duty.
- "Number of On-time Graduates" is the number of students who completed the program within 100% of the published program length within the reporting calendar year.
- "On-time Completion Rate" is the number of on-time graduates divided by the number of students available for graduation.
- "150% Graduates" is the number of students who completed the program within 150% of the program length (includes on-time graduates).
- "150% Completion Rate" is the number of students who completed the program in the reported calendar year within 150% of the published program length, including on-time graduates, divided by the number of students available for graduation.
- "Graduates Available for Employment" means the number of graduates minus the number of graduates unavailable for employment.
- "Graduates Unavailable for Employment" means the graduates who, after graduation, die, become incarcerated, are called to active military duty, are international students that leave the United States or do not have a visa allowing employment in the United States, or continuing their education in an accredited or bureau-approved postsecondary institution.
- "Graduates Employed in the Field" means graduates who beginning within six months after a student completes the applicable educational program are gainfully employed, whose employment has been reported, and for whom the institution has documented verification of employment. For occupations for which the state requires passing an examination available after a student completes an applicable educational program.
- "Placement Rate Employed in the Field" is calculated by dividing the number of graduates gainfully employed in the filed by the number of graduates available for employment.
- "Number of Graduates Taking Exam" is the number of graduates who took the first available exam in the reported calendar year.
- "First Available Exam Date" is the date for the first available exam after a student completed a program.





- "Passage Rate" is calculated by dividing the number of graduates who passed the exam by the number of graduates who took the reported licensing exam.
- "Number Who Passed First Available Exam" is the number of graduates who took and passed the first available licensing exam after completing the program.
- "No Salary Information Reported" is the number of graduates for whom, after making reasonable attempts, the school was not able to obtain salary information.



Student's Right To Cancel

- 1. You may cancel your contract for school, without any penalty or obligation up to and including the seventh calendar day following your first class session as described in the Notice of Cancellation form that will be given to you at the first class you attend.
 - Read the Notice of Cancellation form for an explanation of your cancellation rights and responsibilities. If you have lost your Notice of Cancellation form, ask the school for a sample copy.
- 2. After the end of the cancellation period, you also have the right to stop school at any time, and you have the right to receive a refund for the part of the course not taken. Your refund rights are described in the contract. If you have lost your contract, ask the school for a description of the refund policy
- 3. If the school closes before you graduate, you may be entitled to a refund. Contact the Bureau for Private Postsecondary Education at the address and telephone number printed below for information.
- 4. If you have any complaints, questions, or problems which you cannot work out with the school, write or call:

Bureau for Private Postsecondary Education PO Box 980818 Sacramento, CA 95798-0818 (916) 574-7774

Student's Initials:	: D	ate:		
Initial only after	you have had suffici	ient time to read a	and understand t	he information



SCHOOL PERFORMANCE FACT SHEET CALENDAR YEARS 2020 & 2021

Business Management, BA – 25 Months

On-Time Completion Rates (Graduation Rates)

Includes data for the two calendar years prior to reporting.

Calendar Year	Number of Students Who Began the Program	Students Available for Graduation	Number of On-Time Graduates	On-Time Completion Rate
2020	0	0	0	0
2021	0	0	0	0

Student's Initials:	Date:
---------------------	-------

Initial only after you have had sufficient time to read and understand the information.

Job Placement Rates

Includes data for the two calendar years prior to reporting.

Calendar Year	Number of Students Who Began Program	Number of Graduates	Graduates Available for Employment	Graduates Employed in the Field	Placement Rate % Employed in the Field
2020	0	0	0	0	0
2021	0	0	0	0	0

You may obtain from the institution a list of the employment positions determined to be in the field for which a student received education and training by contacting the Director of Career Services.



Gainfully Employed Categories

Includes data for the two calendar years prior to reporting.

Part-Time vs. Full-Time Employment

Calendar Year	Graduates Employed in the Field 20-29 Hours per Week	Graduates Employed in the Field at Least 30 Hours per Week	Total Graduates Employed in the Field
2020	0	0	0
2021	0	0	0

Student's Initials:	Date:

Initial only after you have had sufficient time to read and understand the information.

Single Position vs. Concurrent Aggregated Position

Calendar Year	Graduates Employed in the Field in a Single Position	Graduates Employed in the Field in Concurrent Aggregated Positions	Total Graduates Employed in the Field
2020	0	0	0
2021	0	0	0

Self-Employed / Freelance Positions

Calendar Year	Graduates Employed who are Self- Employed or Working Freelance	Total Graduate Employed in the Field
2020	0	0
2021	0	0



Institutional Employment

Calendar	Graduates Employed in the Field who are	Total Graduates
Year	Employed by the Institution, an Employer	Employed in the
	Owned by the Institution, or an Employer	Field
	who Shares Ownership with the Institution.	
2020	0	0
2021	0	0

T '4' 1 1 64		ee ·		1 4 141	• • .•
Initial only after	you nave nad s	sufficient time to) read and u	inderstand the	e information.

License Examination Passage Rates

Includes data for the two calendar years prior to reporting. This program does not have a license examination.

Calendar Year	Number of Graduates in Calendar Year	Number of Graduates Taking Exam	Number Who Passed First Available Exam	Number Who Failed First Available Exam	Passage Rate
2020	NA	NA	NA	NA	NA
2021	NA	NA	NA	NA	NA

Licensure examination passage data is not available from the state agency administering the examination. We are unable to collect data from 0 graduates.

Initial only after you have had	sufficient time to read and understand the information.
Student's Initials:	Date:

Page 3 of 9



Salary and Wage Information

Includes data for the two calendar years prior to reporting.

Annual salary and wages reported for graduates employed in the field.

Calen	Graduat	Gradu	\$20 ,	\$35,	\$40 ,	\$45,	\$50 ,	\$55,	No
dar	es	ates	001 -	001 -	001 -	001 -	001 -	001 -	Salar
Year	Availabl	Emplo	\$25 ,	\$40,	\$45,	\$50 ,	\$55 ,	\$60 ,	\mathbf{y}
	e for	yed in	000	000	000	000	000	000	Repor
	Employ	Field							ted
	ment								
2020	0	0	0	0	0	0	0	0	0
2021	0	0	0	0	0	0	0	0	0

A list of sources used to substantia	te salary disclosures is available from the	school. Please see
the Director of Career Services.		
Student's Initials:	Date:	

Initial only after you have had sufficient time to read and understand the information.

Cost of Educational Program

Total charges for the program for students completing on-time in 2021: \$47,321.50. Total charges may be higher for students that do not completed on-time.

Total charges for the program for students completing on-time in 2020: \$46,441. Total charges may be higher for students that do not completed on-time.

Student's Initials: _	Date: _			
Initial only after v	ou have had sufficient	time to read and	understand	the information.

Page **4** of **9**



Federal Student Loan Debt

Calendar Year(s)	Most recent three-year cohort default rate, as reported by the United State Department of Education ¹	The percentage of enrolled students in 2020/2021 receiving federal student loans to pay for this program.	The average amount of federal student loan debt of 2020/2021 graduates who took out federal student loans at this institution.	The percentage of graduates in 2020/2021 who took out federal student loans to pay for this program.
2020	4.8%	NA	\$18,881	NA
2021	0.70%	NA	\$17,636	NA

The percentage of students who defaulted on their federal student loans is called the Cohort Default Rate (CDR). It shows the percentage of this school's students who were more than 270 days (9 months) behind on their federal student loans within three years of when the first payment was due. This is the most recent CDR reported by the U.S. Department of Education.

Student's Initials: ______ Date: ______

Initial only after you have had sufficient time to read and understand the information.





This fact sheet is filed with the Bureau for Private Postsecondary Education. Regardless of any information you may have relating to completion rates, placement rates, starting salaries, or license exam passage rates, this fact sheet contains the information as calculated pursuant to state law.

Any questions a student may have regarding this fact sheet that have not been satisfactorily answered by the institution may be directed to the Bureau for Private Postsecondary Education at 1747 N. Market Blvd, Suite 225, Sacramento, CA 95834, www.bppe.ca.gov, toll-free telephone number (888)370-7589 or by fax (916)263-1897.

Student Name – Print	-
Student Signature	Date
School Official	Date

*This program is new. Therefore, the number of students who graduate, the number of students who are placed, or the starting salary you can earn after finishing the educational program are unknown at this time. Information regarding general salary and placement statistics may be available for government sources or from the institution, but is not equivalent to actual performance data. This program was approved by the Bureau on 04/23/2018. As of 12/01/2023, two full years of data for this program will be available.



Definitions

- "Number of Students who Began the Program" means the number of students who began a program who were scheduled to complete the program within 100% of the published program length within the reporting calendar year and excludes all students who cancelled during the cancellation period.
- "Students Available for Graduation" is the number of students who began the program minus the number of students who have died, been incarcerated, or been called to active military duty.
- "Number of On-time Graduates" is the number of students who completed the program within 100% of the published program length within the reporting calendar year.
- "On-time Completion Rate" is the number of on-time graduates divided by the number of students available for graduation.
- "150% Graduates" is the number of students who completed the program within 150% of the program length (includes on-time graduates).
- "150% Completion Rate" is the number of students who completed the program in the reported calendar year within 150% of the published program length, including on-time graduates, divided by the number of students available for graduation.
- "Graduates Available for Employment" means the number of graduates minus the number of graduates unavailable for employment.
- "Graduates Unavailable for Employment" means the graduates who, after graduation,
 die, become incarcerated, are called to active military duty, are international students that
 leave the United States or do not have a visa allowing employment in the United States,
 or continuing their education in an accredited or bureau-approved postsecondary
 institution.
- "Graduates Employed in the Field" means graduates who beginning within six months after a student completes the applicable educational program are gainfully employed, whose employment has been reported, and for whom the institution has documented verification of employment. For occupations for which the state requires passing an examination available after a student completes an applicable educational program.
- "Placement Rate Employed in the Field" is calculated by dividing the number of graduates gainfully employed in the filed by the number of graduates available for employment.
- "Number of Graduates Taking Exam" is the number of graduates who took the first available exam in the reported calendar year.
- "First Available Exam Date" is the date for the first available exam after a student completed a program.





- "Passage Rate" is calculated by dividing the number of graduates who passed the exam by the number of graduates who took the reported licensing exam.
- "Number Who Passed First Available Exam" is the number of graduates who took and passed the first available licensing exam after completing the program.
- "No Salary Information Reported" is the number of graduates for whom, after making reasonable attempts, the school was not able to obtain salary information.



Student's Right To Cancel

- 1. You may cancel your contract for school, without any penalty or obligation up to and including the seventh calendar day following your first class session as described in the Notice of Cancellation form that will be given to you at the first class you attend.
 - Read the Notice of Cancellation form for an explanation of your cancellation rights and responsibilities. If you have lost your Notice of Cancellation form, ask the school for a sample copy.
- 2. After the end of the cancellation period, you also have the right to stop school at any time, and you have the right to receive a refund for the part of the course not taken. Your refund rights are described in the contract. If you have lost your contract, ask the school for a description of the refund policy
- 3. If the school closes before you graduate, you may be entitled to a refund. Contact the Bureau for Private Postsecondary Education at the address and telephone number printed below for information.
- 4. If you have any complaints, questions, or problems which you cannot work out with the school, write or call:

Bureau for Private Postsecondary Education PO Box 980818 Sacramento, CA 95798-0818 (916) 574-7774

Student's Initials:	Date:			
Initial only after yo	ou have had sufficient t	ime to read and	understand the	information



SCHOOL PERFORMANCE FACT SHEET CALENDAR YEARS 2020 & 2021

Business Management, AA – 13 Months

On-Time Completion Rates (Graduation Rates)

Includes data for the two calendar years prior to reporting.

Calendar Year	Number of Students Who Began the Program	Students Available for Graduation	Number of On-Time Graduates	On-Time Completion Rate
2020	*	*	*	*
2021	*	*	*	*

Student's Initials:		Date:				
Initial only after	you have had s	ufficient time to	read and	understand t	the information	ı.

Students Completing Within 150% of the Published Program Length

Calendar Year	Number of Students Who Began the Program	Students Available for Graduation	150% Graduates	150% Completion Rate
2018	*	*	*	*
2019	*	*	*	*
2020	*	*	*	*
2021	*	*	*	*

Student's Initials:	Date:			
Initial only after you have	a had sufficient time	to road and unders	stand the information	



Job Placement Rates

Includes data for the two calendar years prior to reporting.

Calendar Year	Number of Students Who Began Program	Number of Graduates	Graduates Available for Employment	Graduates Employed in the Field	Placement Rate % Employed in the Field
2020	*	*	*	*	*
2021	*	*	*	*	*

You may obtain from the institution a list of the employment positions determined to be in the field for which a student received education and training by contacting the Director of Career Services.

Gainfully Employed Categories

Includes data for the two calendar years prior to reporting.

Part-Time vs. Full-Time Employment

Calendar Year	Graduates Employed in the Field 20-29 Hours per Week	Graduates Employed in the Field at Least 30 Hours per Week	Total Graduates Employed in the Field
2020	*	*	*
2021	*	*	*

Student's Initials: _		Date:		_		
Initial only after v	ou have had s	ufficient 1	time to reac	d and under	stand the i	nformation.



Single Position vs. Concurrent Aggregated Position

Calendar Year	Graduates Employed in the Field in a Single Position	Graduates Employed in the Field in Concurrent Aggregated Positions	Total Graduates Employed in the Field
2020	*	*	*
2021	*	*	*

Self-Employed / Freelance Positions

Calendar Year	Graduates Employed who are Self- Employed or Working Freelance	Total Graduate Employed in the Field
2020	*	*
2021	*	*

Institutional Employment

Calendar	Graduates Employed in the Field who are	Total Graduates
Year	Employed by the Institution, an Employer	Employed in the
	Owned by the Institution, or an Employer	Field
	who Shares Ownership with the Institution.	
2020	*	*
2021	*	*

Student's Initials:	Date:
Initial only after you have had	sufficient time to read and understand the information.



License Examination Passage Rates

Includes data for the two calendar years prior to reporting. This program does not have a license examination.

Calendar Year	Number of Graduates in Calendar Year	Number of Graduates Taking Exam	Number Who Passed First Available Exam	Number Who Failed First Available Exam	Passage Rate
2020	NA	NA	NA	NA	NA
2021	NA	NA	NA	NA	NA

Licensure examination passage data is not available from the state agency administering the examination. We are unable to collect data from 0 graduates.

Student's Initials:	Date:
Initial only after you have had si	ufficient time to read and understand the information.



Salary and Wage Information

Includes data for the two calendar years prior to reporting.

Annual salary and wages reported for graduates employed in the field.

Cale	Gradu	Grad	\$10 ,	\$15,	\$25,	\$30,	\$35,	\$40,	\$45,	\$50 ,	No
ndar	ates	uates	001	001	001	001	001	001	001	001	Sala
Year	Availa	Empl	-	-	-	-	-	-	-	-	ry
	ble for	oyed	\$15 ,	\$20 ,	\$30 ,	\$35,	\$40 ,	\$45,	\$50 ,	\$55 ,	Rep
	Emplo	in	000	000	000	000	000	000	000	000	orte
	yment	Field									d
2020	*	*	*	*	*	*	*	*	*	*	*
2021	*	*	*	*	*	*	*	*	*	*	*

A list of sources used to substantiate salary disclosures is available from the school. Please see the Director of Career Services.

Student's Initials:

Date:

Initial only after you have had sufficient time to read and understand the information.

Cost of Educational Program

Total charges for the program for students completing on-time in 2021: \$31,766. Total charges may be higher for students that do not complete on-time.

Total charges for the program for students completing on-time in 2020: \$31,170. Total charges may be higher for students that do not complete on-time.

Student's Initials:		Date:	
---------------------	--	-------	--

Initial only after you have had sufficient time to read and understand the information.

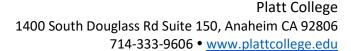


Federal Student Loan Debt at Platt College

Calendar	Most recent	The	The average	The
Year(s)	three-year	percentage of	amount of	percentage of
	cohort default	enrolled	federal student	graduates in
	rate, as	students in	loan debt of	2020/2021
	reported by	2020/2021	2020/2021	who took out
	the United	receiving	graduates who	federal
	State	federal	took out	student loans
	Department of	student loans	federal student	to pay for this
	Education. ¹	to pay for this	loans at this	program.
		program.	institution:	
2020	4.8%	*	\$18,881	*
2021	0.70%	*	\$17,636	*

The percentag	ge of students who de	faulted on their feder	al student loans is cal	led the Cohort
Default Rate (CDR). It shows the p	percentage of this sch	ool's students who w	ere more than 270
days (9 month	s) behind on their fed	leral student loans wi	thin three years of wh	en the first
payment was o	due. This is the most	recent CDR reported	by the U.S. Departm	ent of Education.
Student's Initi	ลใจ	Date:		

Initial only after you have had sufficient time to read and understand the information.





This fact sheet is filed with the Bureau for Private Postsecondary Education. Regardless of any information you may have relating to completion rates, placement rates, starting salaries, or license exam passage rates, this fact sheet contains the information as calculated pursuant to state law.

Any questions a student may have regarding this fact sheet that have not been satisfactorily answered by the institution may be directed to the Bureau for Private Postsecondary Education at 1747 N. Market Blvd, Suite 225, Sacramento, CA 95834, www.bppe.ca.gov, toll-free telephone number (888)370-7589 or by fax (916)263-1897.

Student Name – Print		
Student Signature	Date	
School Official	Date	

*This program is new. Therefore, the number of students who graduate, the number of students who are placed, or the starting salary you can earn after finishing the educational program are unknown at this time. Information regarding general salary and placement statistics may be available for government sources or from the institution, but is not equivalent to actual performance data. This program was approved by the Bureau on 3/24/2021. As of 12/1/2024, two full years of data for this program will be available.



Definitions

- "Number of Students who Began the Program" means the number of students who began a program who were scheduled to complete the program within 100% of the published program length within the reporting calendar year and excludes all students who cancelled during the cancellation period.
- "Students Available for Graduation" is the number of students who began the program minus the number of students who have died, been incarcerated, or been called to active military duty.
- "Number of On-time Graduates" is the number of students who completed the program within 100% of the published program length within the reporting calendar year.
- "On-time Completion Rate" is the number of on-time graduates divided by the number of students available for graduation.
- "150% Graduates" is the number of students who completed the program within 150% of the program length (includes on-time graduates).
- "150% Completion Rate" is the number of students who completed the program in the reported calendar year within 150% of the published program length, including on-time graduates, divided by the number of students available for graduation.
- "Graduates Available for Employment" means the number of graduates minus the number of graduates unavailable for employment.
- "Graduates Unavailable for Employment" means the graduates who, after graduation,
 die, become incarcerated, are called to active military duty, are international students that
 leave the United States or do not have a visa allowing employment in the United States,
 or continuing their education in an accredited or bureau-approved postsecondary
 institution.
- "Graduates Employed in the Field" means graduates who beginning within six months after a student completes the applicable educational program are gainfully employed, whose employment has been reported, and for whom the institution has documented verification of employment. For occupations for which the state requires passing an examination available after a student completes an applicable educational program.
- "Placement Rate Employed in the Field" is calculated by dividing the number of graduates gainfully employed in the filed by the number of graduates available for employment.
- "Number of Graduates Taking Exam" is the number of graduates who took the first available exam in the reported calendar year.





- "First Available Exam Date" is the date for the first available exam after a student completed a program.
- "Passage Rate" is calculated by dividing the number of graduates who passed the exam by the number of graduates who took the reported licensing exam.
- "Number Who Passed First Available Exam" is the number of graduates who took and passed the first available licensing exam after completing the program.
- "No Salary Information Reported" is the number of graduates for whom, after making reasonable attempts, the school was not able to obtain salary information.



Student's Right To Cancel

1. You may cancel your contract for school, without any penalty or obligation up to and including the seventh calendar day following your first class session as described in the Notice of Cancellation form that will be given to you at the first class you attend.

Read the Notice of Cancellation form for an explanation of your cancellation rights and responsibilities. If you have lost your Notice of Cancellation form, ask the school for a sample copy.

- 2. After the end of the cancellation period, you also have the right to stop school at any time, and you have the right to receive a refund for the part of the course not taken. Your refund rights are described in the contract. If you have lost your contract, ask the school for a description of the refund policy
- 3. If the school closes before you graduate, you may be entitled to a refund. Contact the Bureau for Private Postsecondary Education at the address and telephone number printed below for information.
- 4. If you have any complaints, questions, or problems which you cannot work out with the school, write or call:

Bureau for Private Postsecondary Education PO Box 980818 Sacramento, CA 95798-0818 (916) 574-7774

Student's Initials:	Date	:		
Initial only after y	you have had sufficient	t time to read and	understand the	information.



SCHOOL PERFORMANCE FACT SHEET CALENDAR YEARS 2020 & 2021

Certification Prep and First Aid and CPR Avocational Course – 5 Weeks On-Time Completion Rates (Graduation Rates)

Includes data for the two calendar years prior to reporting.

Calendar Year	Number of Students Who Began the Program	Students Available for Graduation	Number of On-Time Graduates	On-Time Completion Rate
2020	0	0	0	0
2021	0	0	0	0

Student's Initials:	Date:
---------------------	-------

Initial only after you have had sufficient time to read and understand the information.

Job Placement Rates

Includes data for the two calendar years prior to reporting.

Calendar Year	Number of Students Who Began Program	Number of Graduates	Graduates Available for Employment	Graduates Employed in the Field	Placement Rate % Employed in the Field
2020	0	0	0	0	0
2021	0	0	0	0	0

You may obtain from the institution a list of the employment positions determined to be in the field for which a student received education and training by contacting the Director of Career Services.



Gainfully Employed Categories

Includes data for the two calendar years prior to reporting.

Part-Time vs. Full-Time Employment

Calendar Year	Graduates Employed in the Field 20-29 Hours per Week	Graduates Employed in the Field at Least 30 Hours per Week	Total Graduates Employed in the Field
2020	0	0	0
2021	0	0	0

Student's Initials:	Date:	
Initial only after you l	have had sufficient time to	eard and understand the information

Single Position vs. Concurrent Aggregated Position

Calendar Year	Graduates Employed in the Field in a Single Position	Graduates Employed in the Field in Concurrent Aggregated Positions	Total Graduates Employed in the Field
2020	0	0	0
2021	0	0	0

Self-Employed / Freelance Positions

Calendar Year	Graduates Employed who are Self- Employed or Working Freelance	Total Graduate Employed in the Field
2020	0	0
2021	0	0



Institutional Employment

Calendar Year	Graduates Employed in the Field who are Employed by the Institution, an Employer Owned by the Institution, or an Employer who Shares Ownership with the Institution.	Total Graduates Employed in the Field
2020	0	0
2021	0	0

Student's Initials:	Date:
Initial only after you have had s	ufficient time to read and understand the information.

License Examination Passage Rates

Includes data for the two calendar years prior to reporting. This program does not have a license examination.

Calendar Year	Number of Graduates in Calendar Year	Number of Graduates Taking Exam	Number Who Passed First Available Exam	Number Who Failed First Available Exam	Passage Rate
2020	NA	NA	NA	NA	NA
2021	NA	NA	NA	NA	NA

Licensure examination passage data is not available from the state agency administering the examination. We are unable to collect data from 0 graduates.

Student's Initials:	Date:
Initial only after you have had s	ufficient time to read and understand the information.



Salary and Wage Information

Includes data for the two calendar years prior to reporting.

Annual salary and wages reported for graduates employed in the field.

Calen	Graduat	Gradu	\$20,	\$35,	\$40 ,	\$45,	\$50 ,	\$55,	No
dar	es	ates	001 -	001 -	001 -	001 -	001 -	001 -	Salar
Year	Availabl	Emplo	\$25,	\$40 ,	\$45,	\$50 ,	\$55 ,	\$60 ,	y
	e for	yed in	000	000	000	000	000	000	Repor
	Employ	Field							ted
	ment								
2020	0	0	0	0	0	0	0	0	0
2020	· ·		_	_					

A list of sources used to substantiate salary disclosures is available from the school. Please see the Director of Career Services.

Student's Initials:

Date:

Initial only after you have had sufficient time to read and understand the information.

Cost of Educational Program

Total charges for the program for students completing on-time in 2020: \$1,200. Total charges may be higher for students that do not completed on-time.

Total charges for the program for students completing on-time in 2021: \$1,200. Total charges may be higher for students that do not completed on-time.

Student's Initials:	Date:
Initial only after you have had s	ufficient time to read and understand the information.



Federal Student Loan Debt

Calendar	Most recent	The	The average	The
Year(s)	three-year	percentage of	amount of	percentage of
	cohort default	enrolled	federal student	graduates in
	rate, as	students in	loan debt of	2020/2021
	reported by the	2020/2021	2020/2021	who took out
	United State	receiving	graduates who	federal
	Department of	federal	took out	student loans
	Education ¹	student loans	federal student	to pay for this
		to pay for this	loans at this	program.
		program.	institution.	
2020	4.8%	NA	\$18,881	NA
2021	0.70%	NA	\$17,636	NA

¹The percentage of students who defaulted on their federal student loans is called the Cohort Default Rate (CDR). It shows the percentage of this school's students who were more than 270 days (9 months) behind on their federal student loans within three years of when the first payment was due. This is the most recent CDR reported by the U.S. Department of Education.

Initial only after you have had sufficient time to read and understand the information.



Platt College 1400 South Douglass Rd Suite 150, Anaheim CA 92806 714-333-9606 • www.plattcollege.edu

This fact sheet is filed with the Bureau for Private Postsecondary Education. Regardless of any information you may have relating to completion rates, placement rates, starting salaries, or license exam passage rates, this fact sheet contains the information as calculated pursuant to state law.

Any questions a student may have regarding this fact sheet that have not been satisfactorily answered by the institution may be directed to the Bureau for Private Postsecondary Education at 1747 N. Market Blvd, Suite 225, Sacramento, CA 95834, www.bppe.ca.gov, toll-free telephone number (888)370-7589 or by fax (916)263-1897.

Student Name – Print	
Student Signature	Date
School Official	Date

*This program is new. Therefore, the number of students who graduate, the number of students who are placed, or the starting salary you can earn after finishing the educational program are unknown at this time. Information regarding general salary and placement statistics may be available for government sources or from the institution, but is not equivalent to actual performance data. This program was approved by the Bureau on 09/23/2020. As of 12/01/2023, two full years of data for this program will be available.



Definitions

- "Number of Students who Began the Program" means the number of students who began a program who were scheduled to complete the program within 100% of the published program length within the reporting calendar year and excludes all students who cancelled during the cancellation period.
- "Students Available for Graduation" is the number of students who began the program minus the number of students who have died, been incarcerated, or been called to active military duty.
- "Number of On-time Graduates" is the number of students who completed the program within 100% of the published program length within the reporting calendar year.
- "On-time Completion Rate" is the number of on-time graduates divided by the number of students available for graduation.
- "150% Graduates" is the number of students who completed the program within 150% of the program length (includes on-time graduates).
- "150% Completion Rate" is the number of students who completed the program in the reported calendar year within 150% of the published program length, including on-time graduates, divided by the number of students available for graduation.
- "Graduates Available for Employment" means the number of graduates minus the number of graduates unavailable for employment.
- "Graduates Unavailable for Employment" means the graduates who, after graduation,
 die, become incarcerated, are called to active military duty, are international students that
 leave the United States or do not have a visa allowing employment in the United States,
 or continuing their education in an accredited or bureau-approved postsecondary
 institution.
- "Graduates Employed in the Field" means graduates who beginning within six months after a student completes the applicable educational program are gainfully employed, whose employment has been reported, and for whom the institution has documented verification of employment. For occupations for which the state requires passing an examination available after a student completes an applicable educational program.
- "Placement Rate Employed in the Field" is calculated by dividing the number of graduates gainfully employed in the filed by the number of graduates available for employment.
- "Number of Graduates Taking Exam" is the number of graduates who took the first available exam in the reported calendar year.
- "First Available Exam Date" is the date for the first available exam after a student completed a program.
- "Passage Rate" is calculated by dividing the number of graduates who passed the exam by the number of graduates who took the reported licensing exam.





- "Number Who Passed First Available Exam" is the number of graduates who took and passed the first available licensing exam after completing the program.
- "No Salary Information Reported" is the number of graduates for whom, after making reasonable attempts, the school was not able to obtain salary information.



Student's Right To Cancel

1. You may cancel your contract for school, without any penalty or obligation up to and including the seventh calendar day following your first class session as described in the Notice of Cancellation form that will be given to you at the first class you attend.

Read the Notice of Cancellation form for an explanation of your cancellation rights and responsibilities. If you have lost your Notice of Cancellation form, ask the school for a sample copy.

- 2. After the end of the cancellation period, you also have the right to stop school at any time, and you have the right to receive a refund for the part of the course not taken. Your refund rights are described in the contract. If you have lost your contract, ask the school for a description of the refund policy
- 3. If the school closes before you graduate, you may be entitled to a refund. Contact the Bureau for Private Postsecondary Education at the address and telephone number printed below for information.
- 4. If you have any complaints, questions, or problems which you cannot work out with the school, write or call:

Bureau for Private Postsecondary Education PO Box 980818 Sacramento, CA 95798-0818 (916) 574-7774

Student's I	nitials: _		Date:		·			
Initial only	after yo	u have had	sufficient	time to	read and	understand	the info	ormation



SCHOOL PERFORMANCE FACT SHEET CALENDAR YEARS 2020 & 2021

Criminal Justice, AA – 15 months

On-Time Completion Rates (Graduation Rates)

Includes data for the two calendar years prior to reporting.

Calendar Year	Number of Students Who Began the Program	Students Available for Graduation	Number of On-Time Graduates	On-Time Completion Rate
2020	5	5	2	40%
2021	17	17	5	29%

Student's Initials:	Date:
---------------------	-------

Initial only after you have had sufficient time to read and understand the information.

Job Placement Rates

Includes data for the two calendar years prior to reporting.

Calendar Year	Number of Students Who Began Program	Number of Graduates	Graduates Available for Employment	Graduates Employed in the Field	Placement Rate % Employed in the Field
2020	5	2	4	2	50%
2021	17	7	1	0	0%

You may obtain from the institution a list of the employment positions determined to be in the field for which a student received education and training by contacting the Director of Career Services.



Gainfully Employed Categories

Includes data for the two calendar years prior to reporting.

Part-Time vs. Full-Time Employment

Calendar Year	Graduates Employed in the Field 20-29 Hours per Week	Graduates Employed in the Field at Least 30 Hours per Week	Total Graduates Employed in the Field
2020	1	1	2
2021	0	0	0

Student's Initials:	Date:	

Initial only after you have had sufficient time to read and understand the information.

Single Position vs. Concurrent Aggregated Position

Calendar Year	Graduates Employed in the Field in a Single Position	Graduates Employed in the Field in Concurrent Aggregated Positions	Total Graduates Employed in the Field
2020	2	0	2
2021	0	0	0

Self-Employed / Freelance Positions

Calendar Year	Graduates Employed who are Self- Employed or Working Freelance	Total Graduate Employed in the Field
2020	0	2
2021	0	0



Institutional Employment

Calendar Year	Graduates Employed in the Field who are Employed by the Institution, an Employer Owned by the Institution, or an Employer who Shares Ownership with the Institution.	Total Graduates Employed in the Field
2020	0	2
2021	0	0

Student's Initials:	Date:			
Initial only after you ha	ve had sufficient time	to read and unde	rstand the information	

License Examination Passage Rates

Includes data for the two calendar years prior to reporting. This program does not have a license examination.

Calendar Year	Number of Graduates in Calendar Year	Number of Graduates Taking Exam	Number Who Passed First Available Exam	Number Who Failed First Available Exam	Passage Rate
2020	NA	NA	NA	NA	NA
2021	NA	NA	NA	NA	NA

Licensure examination passage data is not available from the state agency administering the examination. We are unable to collect data from 0 graduates.

Student's Initials:	Data	
Student's Initials:	Date:	



Initial only after you have had sufficient time to read and understand the information.

Salary and Wage Information

Includes data for the two calendar years prior to reporting.

Annual salary and wages reported for graduates employed in the field.

Calend ar Year	Graduates Available for Employme nt	Graduat es Employe d in Field	\$35,00 1 - \$40,00 0	\$40,00 1 - \$45,00 0	\$45,00 1 - \$50,00 0	\$50,00 1 - \$55,00 0	No Salary Reporte d
2020	4	2	0	1	1	0	0
2021	1	0	0	0	0	0	0

A list of sour	ces used to subs	tantiate salary	disclosure	es is availa	ble from th	e school.	Please see
the Director of Career Services.							
Student's Ini	tials:	Date:					
Initial only after you have had sufficient time to read and understand the information.							

Cost of Educational Program

Total charges for the program for students completing on-time in 2021: \$31,185.50. Total charges may be higher for students that do not complete on-time.

Total charges for the program for students completing on-time in 2020: \$30,600. Total charges may be higher for students that do not complete on-time.

Student's Initials:	Date:		
Initial only after you hav	ve had sufficient time to	read and understand the inf	ormation.

Page **4** of **9**



Federal Student Loan Debt

Calendar	Most recent	The	The average	The
Year(s)	three-year	percentage of	amount of	percentage of
	cohort default	enrolled	federal student	graduates in
	rate, as	students in	loan debt of	2020/2021
	reported by the	2020/2021	2020/2021	who took out
	United State	receiving	graduates who	federal
	Department of	federal	took out	student loans
	Education ¹	student loans	federal student	to pay for this
		to pay for this	loans at this	program.
		program.	institution.	
2020	4.8%	100%	\$18,881	100%
2021	0.70%	68%	\$17,636	22%

¹The percentage of students who defaulted on their federal student loans is called the Cohort Default Rate (CDR). It shows the percentage of this school's students who were more than 270 days (9 months) behind on their federal student loans within three years of when the first payment was due. This is the most recent CDR reported by the U.S. Department of Education.

Initial or	ılv after v	an have had	sufficient	time to read	and und	derstand th	e information.
minual or	my ancer y	ou nave nau	Summerchit	unic to i cau	and un	uci stanu tii	c miioi matiom.

Student's Initials: _____ Date: ____





This fact sheet is filed with the Bureau for Private Postsecondary Education. Regardless of any information you may have relating to completion rates, placement rates, starting salaries, or license exam passage rates, this fact sheet contains the information as calculated pursuant to state law.

Any questions a student may have regarding this fact sheet that have not been satisfactorily answered by the institution may be directed to the Bureau for Private Postsecondary Education at 1747 N. Market Blvd, Suite 225, Sacramento, CA 95834, www.bppe.ca.gov, toll-free telephone number (888)370-7589 or by fax (916)263-1897.

Student Name – Print	-
Student Signature	Date
School Official	- Date



Definitions

- "Number of Students who Began the Program" means the number of students who began a program who were scheduled to complete the program within 100% of the published program length within the reporting calendar year and excludes all students who cancelled during the cancellation period.
- "Students Available for Graduation" is the number of students who began the program minus the number of students who have died, been incarcerated, or been called to active military duty.
- "Number of On-time Graduates" is the number of students who completed the program within 100% of the published program length within the reporting calendar year.
- "On-time Completion Rate" is the number of on-time graduates divided by the number of students available for graduation.
- "150% Graduates" is the number of students who completed the program within 150% of the program length (includes on-time graduates).
- "150% Completion Rate" is the number of students who completed the program in the reported calendar year within 150% of the published program length, including on-time graduates, divided by the number of students available for graduation.
- "Graduates Available for Employment" means the number of graduates minus the number of graduates unavailable for employment.
- "Graduates Unavailable for Employment" means the graduates who, after graduation,
 die, become incarcerated, are called to active military duty, are international students that
 leave the United States or do not have a visa allowing employment in the United States,
 or continuing their education in an accredited or bureau-approved postsecondary
 institution.
- "Graduates Employed in the Field" means graduates who beginning within six months after a student completes the applicable educational program are gainfully employed, whose employment has been reported, and for whom the institution has documented verification of employment. For occupations for which the state requires passing an examination available after a student completes an applicable educational program.
- "Placement Rate Employed in the Field" is calculated by dividing the number of graduates gainfully employed in the filed by the number of graduates available for employment.
- "Number of Graduates Taking Exam" is the number of graduates who took the first available exam in the reported calendar year.
- "First Available Exam Date" is the date for the first available exam after a student completed a program.





- "Passage Rate" is calculated by dividing the number of graduates who passed the exam by the number of graduates who took the reported licensing exam.
- "Number Who Passed First Available Exam" is the number of graduates who took and passed the first available licensing exam after completing the program.
- "No Salary Information Reported" is the number of graduates for whom, after making reasonable attempts, the school was not able to obtain salary information.



Student's Right To Cancel

- 1. You may cancel your contract for school, without any penalty or obligation up to and including the seventh calendar day following your first class session as described in the Notice of Cancellation form that will be given to you at the first class you attend.
 - Read the Notice of Cancellation form for an explanation of your cancellation rights and responsibilities. If you have lost your Notice of Cancellation form, ask the school for a sample copy.
- 2. After the end of the cancellation period, you also have the right to stop school at any time, and you have the right to receive a refund for the part of the course not taken. Your refund rights are described in the contract. If you have lost your contract, ask the school for a description of the refund policy
- 3. If the school closes before you graduate, you may be entitled to a refund. Contact the Bureau for Private Postsecondary Education at the address and telephone number printed below for information.
- 4. If you have any complaints, questions, or problems which you cannot work out with the school, write or call:

Bureau for Private Postsecondary Education PO Box 980818 Sacramento, CA 95798-0818 (916) 574-7774

Student's Initials:	Date:			
Initial only after yo	ou have had sufficient t	ime to read and	understand the	information



SCHOOL PERFORMANCE FACT SHEET CALENDAR YEARS 2020 & 2021

Criminal Justice, BA – 30 Months

On-Time Completion Rates (Graduation Rates)

Includes data for the two calendar years prior to reporting.

Calendar Year	Number of Students Who Began the Program	Students Available for Graduation	Number of On-Time Graduates	On-Time Completion Rate
2020	0	0	0	0
2021	0	0	0	0

Student's Initials:	Date:	
---------------------	-------	--

Initial only after you have had sufficient time to read and understand the information.

Job Placement Rates

Includes data for the two calendar years prior to reporting.

Calendar	Number	Number of	Graduates	Graduates	Placement
Year	of	Graduates	Available for	Employed	Rate %
	Students		Employment	in the Field	Employed
	Who				in the Field
	Began				
	Program				
2020	0	0	0	0	0
2021	0	0	2	2	100%

You may obtain from the institution a list of the employment positions determined to be in the field for which a student received education and training by contacting the Director of Career Services.



Gainfully Employed Categories

Includes data for the two calendar years prior to reporting.

Part-Time vs. Full-Time Employment

Calendar Year	Graduates Employed in the Field 20-29 Hours per Week	Graduates Employed in the Field at Least 30 Hours per Week	Total Graduates Employed in the Field
2020	0	0	0
2021	0	2	2

Student's Initials:	Date:

Initial only after you have had sufficient time to read and understand the information.

Single Position vs. Concurrent Aggregated Position

Calendar Year	Graduates Employed in the Field in a Single Position	Graduates Employed in the Field in Concurrent Aggregated Positions	Total Graduates Employed in the Field
2020	0	0	0
2021	2	0	2

Self-Employed / Freelance Positions

Calendar Year	Graduates Employed who are Self- Employed or Working Freelance	Total Graduate Employed in the Field
2020	0	0
2021	0	2



Institutional Employment

Calendar	Graduates Employed in the Field who are	Total Graduates
Year	Employed by the Institution, an Employer	Employed in the
	Owned by the Institution, or an Employer	Field
	who Shares Ownership with the Institution.	
2020	0	0

T '4' 1 1 64		ee ·		1 4 141	• • 4•
Initial only after	you nave nad s	sufficient time to) read and u	inderstand the	e information.

License Examination Passage Rates

Includes data for the two calendar years prior to reporting. This program does not have a license examination.

Calendar Year	Number of Graduates in Calendar Year	Number of Graduates Taking Exam	Number Who Passed First Available Exam	Number Who Failed First Available Exam	Passage Rate
2020	NA	NA	NA	NA	NA
2021	NA	NA	NA	NA	NA

Licensure examination passage data is not available from the state agency administering the examination. We are unable to collect data from 0 graduates.

Initial only after vou have h	ad sufficient time to read and u	ınderstand the information.
Student's Initials:	Date:	



Salary and Wage Information

Includes data for the two calendar years prior to reporting.

Annual salary and wages reported for graduates employed in the field.

Calen dar Year	Graduat es Availabl e for Employ ment	Gradu ates Emplo yed in Field	\$20, 001 - \$25, 000	\$35, 001 - \$40, 000	\$40, 001 - \$45, 000	\$45, 001 - \$50, 000	\$50, 001 - \$55, 000	\$55, 001 - \$60, 000	No Salar y Repor ted
2020	0	0	0	0	0	0	0	0	0
2021	2	2	0	2	0	0	0	0	0

nitial only after you have had sufficient time to read and understand the information.				
Student's Initials:	Date:			
the Director of Career Servi	ces.			
A list of sources used to sub	stantiate salary disclos	sures is available from the schoo	d. Please see	

Cost of Educational Program

Total charges for the program for students completing on-time in 2021: \$57,118.50. Total charges may be higher for students that do not complete on-time.

Total charges for the program for students completing on-time in 2020: \$56,040. Total charges may be higher for students that do not complete on-time.

	
Student's Initials:	Date:

Page **4** of **9**



Federal Student Loan Debt

Calendar	Most recent	The	The average	The
Year(s)	three-year	percentage of	amount of	percentage of
	cohort default	enrolled	federal student	graduates in
	rate, as	students in	loan debt of	2020/2021
	reported by the	2020/2021	2020/2021	who took out
	United State	receiving	graduates who	federal
	Department of	federal	took out	student loans
	Education ¹	student loans	federal student	to pay for this
		to pay for this	loans at this	program.
		program.	institution.	
2020	4.8%	0%	\$18,881	0%
2021	0.70%	50%	\$17,636	67%

¹The percentage of students who defaulted on their federal student loans is called the Cohort Default Rate (CDR). It shows the percentage of this school's students who were more than 270 days (9 months) behind on their federal student loans within three years of when the first payment was due. This is the most recent CDR reported by the U.S. Department of Education.

Student's Initials:	Date:		
Initial only after you hay	ve had sufficient time	to read and understand the info	ormation.





This fact sheet is filed with the Bureau for Private Postsecondary Education. Regardless of any information you may have relating to completion rates, placement rates, starting salaries, or license exam passage rates, this fact sheet contains the information as calculated pursuant to state law.

Any questions a student may have regarding this fact sheet that have not been satisfactorily answered by the institution may be directed to the Bureau for Private Postsecondary Education at 1747 N. Market Blvd, Suite 225, Sacramento, CA 95834, www.bppe.ca.gov, toll-free telephone number (888)370-7589 or by fax (916)263-1897.

Student Name – Print	
Student Signature	Date
School Official	



Definitions

- "Number of Students who Began the Program" means the number of students who began a program who were scheduled to complete the program within 100% of the published program length within the reporting calendar year and excludes all students who cancelled during the cancellation period.
- "Students Available for Graduation" is the number of students who began the program minus the number of students who have died, been incarcerated, or been called to active military duty.
- "Number of On-time Graduates" is the number of students who completed the program within 100% of the published program length within the reporting calendar year.
- "On-time Completion Rate" is the number of on-time graduates divided by the number of students available for graduation.
- "150% Graduates" is the number of students who completed the program within 150% of the program length (includes on-time graduates).
- "150% Completion Rate" is the number of students who completed the program in the reported calendar year within 150% of the published program length, including on-time graduates, divided by the number of students available for graduation.
- "Graduates Available for Employment" means the number of graduates minus the number of graduates unavailable for employment.
- "Graduates Unavailable for Employment" means the graduates who, after graduation,
 die, become incarcerated, are called to active military duty, are international students that
 leave the United States or do not have a visa allowing employment in the United States,
 or continuing their education in an accredited or bureau-approved postsecondary
 institution.
- "Graduates Employed in the Field" means graduates who beginning within six months after a student completes the applicable educational program are gainfully employed, whose employment has been reported, and for whom the institution has documented verification of employment. For occupations for which the state requires passing an examination available after a student completes an applicable educational program.
- "Placement Rate Employed in the Field" is calculated by dividing the number of graduates gainfully employed in the filed by the number of graduates available for employment.
- "Number of Graduates Taking Exam" is the number of graduates who took the first available exam in the reported calendar year.
- "First Available Exam Date" is the date for the first available exam after a student completed a program.
- "Passage Rate" is calculated by dividing the number of graduates who passed the exam by the number of graduates who took the reported licensing exam.



Platt College 1400 South Douglass Rd Suite 150, Anaheim CA 92806 714-333-9606 • www.plattcollege.edu

- "Number Who Passed First Available Exam" is the number of graduates who took and passed the first available licensing exam after completing the program.
- "No Salary Information Reported" is the number of graduates for whom, after making reasonable attempts, the school was not able to obtain salary information.



Student's Right To Cancel

- 1. You may cancel your contract for school, without any penalty or obligation up to and including the seventh calendar day following your first class session as described in the Notice of Cancellation form that will be given to you at the first class you attend.
 - Read the Notice of Cancellation form for an explanation of your cancellation rights and responsibilities. If you have lost your Notice of Cancellation form, ask the school for a sample copy.
- 2. After the end of the cancellation period, you also have the right to stop school at any time, and you have the right to receive a refund for the part of the course not taken. Your refund rights are described in the contract. If you have lost your contract, ask the school for a description of the refund policy
- 3. If the school closes before you graduate, you may be entitled to a refund. Contact the Bureau for Private Postsecondary Education at the address and telephone number printed below for information.
- 4. If you have any complaints, questions, or problems which you cannot work out with the school, write or call:

Bureau for Private Postsecondary Education PO Box 980818 Sacramento, CA 95798-0818 (916) 574-7774

Student's Initials: _	Date: _			
Initial only after yo	ou have had sufficient t	ime to read and	understand th	e information



SCHOOL PERFORMANCE FACT SHEET CALENDAR YEARS 2020 & 2021

Criminal Justice Hybrid, AA – 15 months

On-Time Completion Rates (Graduation Rates)

Includes data for the two calendar years prior to reporting.

Calendar Year	Number of Students Who Began the Program	Students Available for Graduation	Number of On-Time Graduates	On-Time Completion Rate
2020	*	*	*	*
2021	*	*	*	*

Student's Initials:	Date:
---------------------	-------

Initial only after you have had sufficient time to read and understand the information.

Job Placement Rates

Includes data for the two calendar years prior to reporting.

Calendar	Number	Number of	Graduates	Graduates	Placement
Year	of	Graduates	Available for	Employed	Rate %
	Students		Employment	in the Field	Employed
	Who				in the Field
	Began				
	Program				
2020	*	*	*	*	*
2021	*	*	*	*	*

You may obtain from the institution a list of the employment positions determined to be in the field for which a student received education and training by contacting the Director of Career Services.



Gainfully Employed Categories

Includes data for the two calendar years prior to reporting.

Part-Time vs. Full-Time Employment

Calendar Year	Graduates Employed in the Field 20-29 Hours per Week	Graduates Employed in the Field at Least 30 Hours per Week	Total Graduates Employed in the Field
2020	*	*	*
2021	*	*	*

Student's Initials:	Date:
Initial only after you have had s	ufficient time to read and understand the information.

Single Position vs. Concurrent Aggregated Position

Calendar Year	Graduates Employed in the Field in a Single Position	Graduates Employed in the Field in Concurrent Aggregated Positions	Total Graduates Employed in the Field
2020	*	*	*
2021	*	*	*

Self-Employed / Freelance Positions

Calendar Year	Graduates Employed who are Self- Employed or Working Freelance	Total Graduate Employed in the Field
2020	*	*
2021	*	*



Institutional Employment

Calendar	Graduates Employed in the Field who are	Total Graduates
Year	Employed by the Institution, an Employer	Employed in the
	Owned by the Institution, or an Employer	Field
	who Shares Ownership with the Institution.	
2020	*	*
2020		

Student's Initials:	Date:		
Initial anly after you have	had sufficient time	e to read and under	stand the information

License Examination Passage Rates

Includes data for the two calendar years prior to reporting. This program does not have a license examination.

Calendar Year	Number of Graduates in Calendar Year	Number of Graduates Taking Exam	Number Who Passed First Available Exam	Number Who Failed First Available Exam	Passage Rate
2020	NA	NA	NA	NA	NA
2021	NA	NA	NA	NA	NA

Licensure examination passage data is not available from the state agency administering the examination. We are unable to collect data from 0 graduates.

	d sufficient time to read and understand the information.
Student's Initials:	Date:



Salary and Wage Information

Includes data for the two calendar years prior to reporting.

Annual salary and wages reported for graduates employed in the field.

Calend	Graduates	Graduat	\$35,00	\$40,00	\$45,00	\$50,00	No
ar Year	Available	es	1 -	1 -	1 -	1 -	Salary
	for	Employe	\$40,00	\$45,00	\$50,00	\$55,00	Reporte
	Employme	d in	0	0	0	0	d
	nt	Field					
2020	*	*	*	*	*	*	*
2021	*	*	*	*	*	*	*

Initial only after you have had sufficient time to read and understand the information.			
Student's Initials: Date:			
the Director of Career Services.			
A list of sources used to substantiate salary disclosures is available from the school. Please see			

Cost of Educational Program

Total charges for the program for students completing on-time in 2021: \$31,185.50. Total charges may be higher for students that do not complete on-time.

Total charges for the program for students completing on-time in 2020: \$30,600. Total charges may be higher for students that do not complete on-time.

Student's Initials:	Date:
Initial only after you have had so	ufficient time to read and understand the information.




Federal Student Loan Debt

Calendar	Most recent	The	The average	The
Year(s)	three-year	percentage of	amount of	percentage of
	cohort default	enrolled	federal student	graduates in
	rate, as	students in	loan debt of	2020/2021
	reported by the	2020/2021	2020/2021	who took out
	United State	receiving	graduates who	federal
	Department of	federal	took out	student loans
	Education ¹	student loans	federal student	to pay for this
		to pay for this	loans at this	program.
		program.	institution.	
2020	4.8%	*	\$18,881	*
2021	0.70%	*	\$17,636	*

¹The percentage of students who defaulted on their federal student loans is called the Cohort Default Rate (CDR). It shows the percentage of this school's students who were more than 270 days (9 months) behind on their federal student loans within three years of when the first payment was due. This is the most recent CDR reported by the U.S. Department of Education.

otudent s initials. Date.	Student's Initials:	Date:	
---------------------------	---------------------	-------	--

Initial only after you have had sufficient time to read and understand the information.





This fact sheet is filed with the Bureau for Private Postsecondary Education. Regardless of any information you may have relating to completion rates, placement rates, starting salaries, or license exam passage rates, this fact sheet contains the information as calculated pursuant to state law.

Any questions a student may have regarding this fact sheet that have not been satisfactorily answered by the institution may be directed to the Bureau for Private Postsecondary Education at 1747 N. Market Blvd, Suite 225, Sacramento, CA 95834, www.bppe.ca.gov, toll-free telephone number (888)370-7589 or by fax (916)263-1897.

Student Name – Print	
Student Signature	Date
School Official	Date

*This program is new. Therefore, the number of students who graduate, the number of students who are placed, or the starting salary you can earn after finishing the educational program are unknown at this time. Information regarding general salary and placement statistics may be available for government sources or from the institution, but is not equivalent to actual performance data. This program was approved by the Bureau on 3/24/2021. As of 12/1/2024, two full years of data for this program will be available.



Definitions

- "Number of Students who Began the Program" means the number of students who began a program who were scheduled to complete the program within 100% of the published program length within the reporting calendar year and excludes all students who cancelled during the cancellation period.
- "Students Available for Graduation" is the number of students who began the program minus the number of students who have died, been incarcerated, or been called to active military duty.
- "Number of On-time Graduates" is the number of students who completed the program within 100% of the published program length within the reporting calendar year.
- "On-time Completion Rate" is the number of on-time graduates divided by the number of students available for graduation.
- "150% Graduates" is the number of students who completed the program within 150% of the program length (includes on-time graduates).
- "150% Completion Rate" is the number of students who completed the program in the reported calendar year within 150% of the published program length, including on-time graduates, divided by the number of students available for graduation.
- "Graduates Available for Employment" means the number of graduates minus the number of graduates unavailable for employment.
- "Graduates Unavailable for Employment" means the graduates who, after graduation,
 die, become incarcerated, are called to active military duty, are international students that
 leave the United States or do not have a visa allowing employment in the United States,
 or continuing their education in an accredited or bureau-approved postsecondary
 institution.
- "Graduates Employed in the Field" means graduates who beginning within six months after a student completes the applicable educational program are gainfully employed, whose employment has been reported, and for whom the institution has documented verification of employment. For occupations for which the state requires passing an examination available after a student completes an applicable educational program.
- "Placement Rate Employed in the Field" is calculated by dividing the number of graduates gainfully employed in the filed by the number of graduates available for employment.
- "Number of Graduates Taking Exam" is the number of graduates who took the first available exam in the reported calendar year.
- "First Available Exam Date" is the date for the first available exam after a student completed a program.





- "Passage Rate" is calculated by dividing the number of graduates who passed the exam by the number of graduates who took the reported licensing exam.
- "Number Who Passed First Available Exam" is the number of graduates who took and passed the first available licensing exam after completing the program.
- "No Salary Information Reported" is the number of graduates for whom, after making reasonable attempts, the school was not able to obtain salary information.



Student's Right To Cancel

1. You may cancel your contract for school, without any penalty or obligation up to and including the seventh calendar day following your first class session as described in the Notice of Cancellation form that will be given to you at the first class you attend.

Read the Notice of Cancellation form for an explanation of your cancellation rights and responsibilities. If you have lost your Notice of Cancellation form, ask the school for a sample copy.

- 2. After the end of the cancellation period, you also have the right to stop school at any time, and you have the right to receive a refund for the part of the course not taken. Your refund rights are described in the contract. If you have lost your contract, ask the school for a description of the refund policy
- 3. If the school closes before you graduate, you may be entitled to a refund. Contact the Bureau for Private Postsecondary Education at the address and telephone number printed below for information.
- 4. If you have any complaints, questions, or problems which you cannot work out with the school, write or call:

Bureau for Private Postsecondary Education PO Box 980818 Sacramento, CA 95798-0818 (916) 574-7774

Student's Initials:	Date:	_
Initial only after you ha	ve had sufficient time to read a	nd understand the information



SCHOOL PERFORMANCE FACT SHEET CALENDAR YEARS 2020 & 2021

Certified Nurse Assistant, Certificate— 2 Months On-Time Completion Rates (Graduation Rates)

Includes data for the two calendar years prior to reporting.

Calendar Year	Number of Students Who Began the Program	Students Available for Graduation	Number of On-Time Graduates	On-Time Completion Rate
2020	14	14	7	50%
	I .			

Student's Initials: Date:

Initial only after you have had sufficient time to read and understand the information.

Job Placement Rates

Includes data for the two calendar years prior to reporting.

Calendar	Number	Number of	Graduates	Graduates	Placement
Year	of	Graduates	Available for	Employed	Rate %
	Students		Employment	in the Field	Employed
	Who				in the Field
	Began				
	Program				
2020	14	13	12	10	83%
2021	0	0	0	0	0%

You may obtain from the institution a list of the employment positions determined to be in the field for which a student received education and training by contacting the Director of Career Services.



Gainfully Employed Categories

Includes data for the two calendar years prior to reporting.

Part-Time vs. Full-Time Employment

Calendar Year	Graduates Employed in the Field 20-29 Hours per Week	Graduates Employed in the Field at Least 30 Hours per Week	Total Graduates Employed in the Field
2020	3	7	10
2021	0	0	0

Student's Initials:	Date:
Initial only after you have had s	ufficient time to read and understand the information.

Single Position vs. Concurrent Aggregated Position

Calendar Year	Graduates Employed in the Field in a Single Position	Graduates Employed in the Field in Concurrent Aggregated Positions	Total Graduates Employed in the Field
2020	10	0	10
2021	0	0	0

Self-Employed / Freelance Positions

Calendar Year	Graduates Employed who are Self- Employed or Working Freelance	Total Graduate Employed in the Field
2020	0	10
2021	0	0



Institutional Employment

Calendar	Graduates Employed in the Field who are	Total Graduates	
Year	Employed by the Institution, an Employer	Employed in the	
	Owned by the Institution, or an Employer	Field	
	who Shares Ownership with the Institution.		
2020	0	10	

Student's Initials:	Date:
Initial only after you have had s	ufficient time to read and understand the information.

License Examination Passage Rates

Includes data for the two calendar years prior to reporting. This program does not have a license examination.

Calendar Year	Number of Graduates in Calendar Year	Number of Graduates Taking Exam	Number Who Passed First Available Exam	Number Who Failed First Available Exam	Passage Rate
2020	13	13	13	0	100%
2021	0	0	0	0	0%

Licensure examination passage data is not available from the state agency administering the examination. We are unable to collect data from 0 graduates.

Initial only after you hav	e had sufficient time	to read and un	derstand the info	ormation.
Student's Initials:	Date:			



Salary and Wage Information

Includes data for the two calendar years prior to reporting.

Annual salary and wages reported for graduates employed in the field.

Cale	Gradu	Grad	\$10 ,	\$15,	\$20,	\$25,	\$30,	\$35,	\$40,	\$50 ,	No
ndar	ates	uates	001	001	001	001	001	001	001	001	Sala
Year	Availa	Empl	-	-	-	-	-	-	-	-	ry
	ble for	oyed	\$15 ,	\$20 ,	\$25,	\$30,	\$35,	\$40 ,	\$45,	\$55 ,	Rep
	Emplo	in	000	000	000	000	000	000	000	000	orte
	yment	Field									d
2020	12	10	0	2	0	0	5	1	2	0	0
2021	0	0	0	0	0	0	0	0	0	0	0

A list of sources used to substantiate salary disclosures is available from the school. Please see the Director of Career Services.

Student's Initials: Initial only after you have had so	Date:ufficient time to read and understand the information.
<u>Co</u> :	st of Educational Program
Total charges for the program for smay be higher for student that do n	students completing on-time in 2021: \$2,031. Total charges not complete on-time.
Total charges for the program for smay be higher for student that do n	students completing on-time in 2020: \$1,995. Total charges not complete on-time.
Student's Initials:	Date:
Initial only after you have had so	ufficient time to read and understand the information.



Federal Student Loan Debt

Calendar	Most recent	The	The average	The
Year(s)	three-year	percentage of	amount of	percentage of
	cohort default	enrolled	federal student	graduates in
	rate, as	students in	loan debt of	2019/2020
	reported by the	2019/2020	2019/2020	who took out
	United State	receiving	graduates who	federal
	Department of	federal	took out	student loans
	Education ¹	student loans	federal student	to pay for this
		to pay for this	loans at this	program.
		program.	institution.	
2020	4.8%	0%	\$18,881	0%
2021	0.70%	0%	\$17,636	0%

¹The percentage of students who defaulted on their federal student loans is called the Cohort Default Rate (CDR). It shows the percentage of this school's students who were more than 270 days (9 months) behind on their federal student loans within three years of when the first payment was due. This is the most recent CDR reported by the U.S. Department of Education.

Initial only after y	ou have had sufficient time to read	and understand the information.
Student's Initials: _	Date:	
payment was due.	This is the most recent CDR reported	by the U.S. Department of Education





This fact sheet is filed with the Bureau for Private Postsecondary Education. Regardless of any information you may have relating to completion rates, placement rates, starting salaries, or license exam passage rates, this fact sheet contains the information as calculated pursuant to state law.

Any questions a student may have regarding this fact sheet that have not been satisfactorily answered by the institution may be directed to the Bureau for Private Postsecondary Education at 1747 N. Market Blvd, Suite 225, Sacramento, CA 95834, www.bppe.ca.gov, toll-free telephone number (888)370-7589 or by fax (916)263-1897.

Student Name – Print	
Student Signature	Date
School Official	Date



Definitions

- "Number of Students who Began the Program" means the number of students who began a program who were scheduled to complete the program within 100% of the published program length within the reporting calendar year and excludes all students who cancelled during the cancellation period.
- "Students Available for Graduation" is the number of students who began the program minus the number of students who have died, been incarcerated, or been called to active military duty.
- "Number of On-time Graduates" is the number of students who completed the program within 100% of the published program length within the reporting calendar year.
- "On-time Completion Rate" is the number of on-time graduates divided by the number of students available for graduation.
- "150% Graduates" is the number of students who completed the program within 150% of the program length (includes on-time graduates).
- "150% Completion Rate" is the number of students who completed the program in the reported calendar year within 150% of the published program length, including on-time graduates, divided by the number of students available for graduation.
- "Graduates Available for Employment" means the number of graduates minus the number of graduates unavailable for employment.
- "Graduates Unavailable for Employment" means the graduates who, after graduation,
 die, become incarcerated, are called to active military duty, are international students that
 leave the United States or do not have a visa allowing employment in the United States,
 or continuing their education in an accredited or bureau-approved postsecondary
 institution.
- "Graduates Employed in the Field" means graduates who beginning within six months after a student completes the applicable educational program are gainfully employed, whose employment has been reported, and for whom the institution has documented verification of employment. For occupations for which the state requires passing an examination available after a student completes an applicable educational program.
- "Placement Rate Employed in the Field" is calculated by dividing the number of graduates gainfully employed in the filed by the number of graduates available for employment.
- "Number of Graduates Taking Exam" is the number of graduates who took the first available exam in the reported calendar year.
- "First Available Exam Date" is the date for the first available exam after a student completed a program.
- "Passage Rate" is calculated by dividing the number of graduates who passed the exam by the number of graduates who took the reported licensing exam.



Platt College 1400 South Douglass Rd Suite 150, Anaheim CA 92806 714-333-9606 • www.plattcollege.edu

- "Number Who Passed First Available Exam" is the number of graduates who took and passed the first available licensing exam after completing the program.
- "No Salary Information Reported" is the number of graduates for whom, after making reasonable attempts, the school was not able to obtain salary information.



Student's Right To Cancel

- 1. You may cancel your contract for school, without any penalty or obligation up to and including the seventh calendar day following your first class session as described in the Notice of Cancellation form that will be given to you at the first class you attend.
 - Read the Notice of Cancellation form for an explanation of your cancellation rights and responsibilities. If you have lost your Notice of Cancellation form, ask the school for a sample copy.
- 2. After the end of the cancellation period, you also have the right to stop school at any time, and you have the right to receive a refund for the part of the course not taken. Your refund rights are described in the contract. If you have lost your contract, ask the school for a description of the refund policy
- 3. If the school closes before you graduate, you may be entitled to a refund. Contact the Bureau for Private Postsecondary Education at the address and telephone number printed below for information.
- 4. If you have any complaints, questions, or problems which you cannot work out with the school, write or call:

Bureau for Private Postsecondary Education PO Box 980818 Sacramento, CA 95798-0818 (916) 574-7774

Student's Initials	: Date:			
Initial only after	you have had sufficient	time to read and	understand the	information



SCHOOL PERFORMANCE FACT SHEET CALENDAR YEARS 2020 & 2021

Diagnostic Medical Sonography, AS – 18 Months

On-Time Completion Rates (Graduation Rates)

Includes data for the two calendar years prior to reporting.

Calendar Year	Number of Students Who Began the Program	Students Available for Graduation	Number of On-Time Graduates	On-Time Completion Rate
2020	62	62	45	73%
2021	121	121	35	29%

Student's Initials:	Date:

Initial only after you have had sufficient time to read and understand the information.

Students Completing Within 150% of the Published Program Length

Calendar Year	Number of Students Who Began the Program	Students Available for Graduation	150% Graduates	150% Completion Rate
2018	67	67	52	78%
2019	91	91	80	88%
2020	62	62	51	82%
2021	121	121	87	72%

Student's Initials:	Date:	



Job Placement Rates

Includes data for the two calendar years prior to reporting.

Calendar Year	Number of Students Who Began Program	Number of Graduates	Graduates Available for Employment	Graduates Employed in the Field	Placement Rate % Employed in the Field
2020	62	51	36	15	42%
2021	121	87	62	33	53%

You may obtain from the institution a list of the employment positions determined to be in the field for which a student received education and training by contacting the Director of Career Services.

Gainfully Employed Categories

Includes data for the two calendar years prior to reporting.

Part-Time vs. Full-Time Employment

Calendar	Graduates	Graduates Employed	Total Graduates
Year	Employed in the Field 20-29 Hours per Week	in the Field at Least 30 Hours per Week	Employed in the Field
2020	10	5	15
2021	18	14	33

Student's Initials:	Date:	
Initial only after yo	ou have had sufficient time to	read and understand the information.



Single Position vs. Concurrent Aggregated Position

Calendar Year	Graduates Employed in the Field in a Single Position	Graduates Employed in the Field in Concurrent Aggregated Positions	Total Graduates Employed in the Field
2020	15	0	15
2021	32	0	33

Self-Employed / Freelance Positions

Calendar Year	Graduates Employed who are Self- Employed or Working Freelance	Total Graduate Employed in the Field
2020	0	15
2021	0	33

Institutional Employment

Calendar Year	Graduates Employed in the Field who are Employed by the Institution, an Employer Owned by the Institution, or an Employer who Shares Ownership with the Institution.	Total Graduates Employed in the Field
2020	0	15
2021	0	33



License Examination Passage Rates

Includes data for the two calendar years prior to reporting. This program does not have a license examination.

Calendar Year	Number of Graduates in Calendar Year	Number of Graduates Taking Exam	Number Who Passed First Available Exam	Number Who Failed First Available Exam	Passage Rate
2020	NA	NA	NA	NA	NA
2021	NA	NA	NA	NA	NA

Licensure examination passage data is not available from the state agency administering the examination. We are unable to collect data from 0 graduates.

Student's Initials:	Date:
Initial only after you have had so	ufficient time to read and understand the information.



Salary and Wage Information

Includes data for the two calendar years prior to reporting.

Annual salary and wages reported for graduates employed in the field.

Ca len da r Ye ar	Gra dua tes Ava ilab le for Em plo yme nt	Gr ad uat es Em plo yed in Fie ld	\$1 0, 00 1 - \$1 5, 00 0	\$1 5, 00 1 - \$2 0, 00 0	\$2 0, 00 1 - \$2 5, 00 0	\$2 5, 00 1 - \$3 0, 00 0	\$3 0, 00 1 - \$3 5, 00 0	\$3 5, 00 1 - \$4 0, 00 0	\$4 0, 00 1 - \$4 5, 00 0	\$4 5, 00 1 - \$5 0, 00 0	\$5 0, 00 1 - \$5 5, 00 0	\$5 5, 00 1 - \$6 0, 00 0	\$6 0, 00 1 - \$6 5, 00 0	\$7 0, 00 1 - \$7 5, 00 0	\$1 00, 00 1 - \$1 05, 00	No Sal ar y Re po rte d
20 20	36	15	1	3	4	1	1	2	1	0	0	1	0	0	0	0
20 21	62	33	0	4	4	3	0	4	1	1	3	3	1	3	1	5

A list of sources used to substantiate salary disclosures is available from the school. Please see the Director of Career Services.

Student's Initials:	Date:		
	_		



Cost of Educational Program

Total charges for the program for students completing on-time in 2021: \$35,763. Total charges may be higher for students that do not complete on-time.

Total charges for the program for students completing on-time in 2020: \$35,101. Total charges may be higher for students that do not complete on-time.

Student's Initials:	Date:
Initial only after you have had s	ufficient time to read and understand the information.

Federal Student Loan Debt

Calendar	Most recent	The	The average	The
Year(s)	three-year	percentage of	amount of	percentage of
	cohort default	enrolled	federal student	graduates in
	rate, as	students in	loan debt of	2019/2020
	reported by the	2019/2020	2019/2020	who took out
	United State	receiving	graduates who	federal
	Department of	federal	took out	student loans
	Education ¹	student loans	federal student	to pay for this
		to pay for this	loans at this	program.
		program.	institution.	
2020	4.8%	81%	\$18,881	86%
2021	0.70%	80%	\$17,636	53%

¹The percentage of students who defaulted on their federal student loans is called the Cohort Default Rate (CDR). It shows the percentage of this school's students who were more than 270 days (9 months) behind on their federal student loans within three years of when the first payment was due. This is the most recent CDR reported by the U.S. Department of Education.

Student's Initials:	Date:





This fact sheet is filed with the Bureau for Private Postsecondary Education. Regardless of any information you may have relating to completion rates, placement rates, starting salaries, or license exam passage rates, this fact sheet contains the information as calculated pursuant to state law.

Any questions a student may have regarding this fact sheet that have not been satisfactorily answered by the institution may be directed to the Bureau for Private Postsecondary Education at 1747 N. Market Blvd, Suite 225, Sacramento, CA 95833, www.bppe.ca.gov, toll-free telephone number (888)370-7589 or by fax (916)263-1897.

Student Name – Print	
Student Signature	Date
School Official	Date



Definitions

- "Number of Students who Began the Program" means the number of students who began a program who were scheduled to complete the program within 100% of the published program length within the reporting calendar year and excludes all students who cancelled during the cancellation period.
- "Students Available for Graduation" is the number of students who began the program minus the number of students who have died, been incarcerated, or been called to active military duty.
- "Number of On-time Graduates" is the number of students who completed the program within 100% of the published program length within the reporting calendar year.
- "On-time Completion Rate" is the number of on-time graduates divided by the number of students available for graduation.
- "150% Graduates" is the number of students who completed the program within 150% of the program length (includes on-time graduates).
- "150% Completion Rate" is the number of students who completed the program in the reported calendar year within 150% of the published program length, including on-time graduates, divided by the number of students available for graduation.
- "Graduates Available for Employment" means the number of graduates minus the number of graduates unavailable for employment.
- "Graduates Unavailable for Employment" means the graduates who, after graduation, die, become incarcerated, are called to active military duty, are international students that leave the United States or do not have a visa allowing employment in the United States, or continuing their education in an accredited or bureau-approved postsecondary institution.
- "Graduates Employed in the Field" means graduates who beginning within six months after a student completes the applicable educational program are gainfully employed, whose employment has been reported, and for whom the institution has documented verification of employment. For occupations for which the state requires passing an examination available after a student completes an applicable educational program.
- "Placement Rate Employed in the Field" is calculated by dividing the number of graduates gainfully employed in the filed by the number of graduates available for employment.
- "Number of Graduates Taking Exam" is the number of graduates who took the first available exam in the reported calendar year.





- "First Available Exam Date" is the date for the first available exam after a student completed a program.
- "Passage Rate" is calculated by dividing the number of graduates who passed the exam by the number of graduates who took the reported licensing exam.
- "Number Who Passed First Available Exam" is the number of graduates who took and passed the first available licensing exam after completing the program.
- "No Salary Information Reported" is the number of graduates for whom, after making reasonable attempts, the school was not able to obtain salary information.



Student's Right To Cancel

1. You may cancel your contract for school, without any penalty or obligation up to and including the seventh calendar day following your first class session as described in the Notice of Cancellation form that will be given to you at the first class you attend.

Read the Notice of Cancellation form for an explanation of your cancellation rights and responsibilities. If you have lost your Notice of Cancellation form, ask the school for a sample copy.

- 2. After the end of the cancellation period, you also have the right to stop school at any time, and you have the right to receive a refund for the part of the course not taken. Your refund rights are described in the contract. If you have lost your contract, ask the school for a description of the refund policy
- 3. If the school closes before you graduate, you may be entitled to a refund. Contact the Bureau for Private Postsecondary Education at the address and telephone number printed below for information.
- 4. If you have any complaints, questions, or problems which you cannot work out with the school, write or call:

Bureau for Private Postsecondary Education PO Box 980818 Sacramento, CA 95798-0818 (916) 574-7774

Student's Initials: _	Date:			
Initial only after yo	u have had sufficient t	ime to read and	understand the infor	mation.



SCHOOL PERFORMANCE FACT SHEET

CALENDAR YEARS 2020 & 2021

Diagnostic Medical Sonography

Concentration in Health Care Management, BS – 27 Months

On-Time Completion Rates (Graduation Rates)

Includes data for the two calendar years prior to reporting.

Calendar Year	Number of Students Who Began the Program	Students Available for Graduation	Number of On-Time Graduates	On-Time Completion Rate
2020	3	3	2	67%
2021	33	33	30	91%

Student's Initials: Date:

Initial only after you have had sufficient time to read and understand the information.

Job Placement Rates

Includes data for the two calendar years prior to reporting.

Calendar	Number	Number of	Graduates	Graduates	Placement
Year	of	Graduates	Available for	Employed	Rate %
	Students		Employment	in the Field	Employed
	Who				in the Field
	Began				
	Program				
2020	3	2	28	2	7%
2021	33	30	16	5	31%

You may obtain from the institution a list of the employment positions determined to be in the field for which a student received education and training by contacting the Director of Career Services.



Gainfully Employed Categories

Includes data for the two calendar years prior to reporting.

Part-Time vs. Full-Time Employment

Calendar Year	Graduates Employed in the Field 20-29 Hours per Week	Graduates Employed in the Field at Least 30 Hours per Week	Total Graduates Employed in the Field
2020	2	0	2
2021	1	4	5

Student's Initials:	Date:
Initial only after you have had s	ufficient time to read and understand the information.

Single Position vs. Concurrent Aggregated Position

Calendar Year	Graduates Employed in the Field in a Single Position	Graduates Employed in the Field in Concurrent Aggregated Positions	Total Graduates Employed in the Field
2020	2	0	2
2021	5	0	5

Self-Employed / Freelance Positions

Calendar Year	Graduates Employed who are Self- Employed or Working Freelance	Total Graduate Employed in the Field
2020	0	2
2021	0	5



Institutional Employment

Calendar Year	Graduates Employed in the Field who are Employed by the Institution, an Employer Owned by the Institution, or an Employer who Shares Ownership with the Institution.	Total Graduates Employed in the Field
2020	0	2
2021	0	5

Student's Initials:	Date:
Initial only after you have had s	ufficient time to read and understand the information.

License Examination Passage Rates

Includes data for the two calendar years prior to reporting. This program does not have a license examination.

Calendar Year	Number of Graduates in Calendar Year	Number of Graduates Taking Exam	Number Who Passed First Available Exam	Number Who Failed First Available Exam	Passage Rate
2020	NA	NA	NA	NA	NA
2021	NA	NA	NA	NA	NA

Licensure examination passage data is not available from the state agency administering the examination. We are unable to collect data from 0 graduates.

Student's Initials:	Date:
Initial only after you have had s	ufficient time to read and understand the information.



Salary and Wage Information

Includes data for the two calendar years prior to reporting.

Annual salary and wages reported for graduates employed in the field.

Calen dar Year	Graduat es Availabl e for Employ ment	Gradu ates Emplo yed in Field	\$20, 001 - \$25, 000	\$30, 001 - \$35, 000	\$35, 001 - \$40, 000	\$75, 001 - \$80, 000	\$90, 001 - \$95, 000	Over \$100, 000	No Salar y Repor ted
2020	28	2	2	0	0	0	0	0	0
2021	16	5	0	2	1	1	1	0	0

A list of sources used to substantiate salary disclosures is available from the school. Please see the Director of Career Services.

the Director of Career Serv	ices.	
Student's Initials:	Date:	
Initial only after you have	e had sufficient tim	e to read and understand the information.
	Cost of Educa	ational Program
Total charges for the programay be higher for students		pleting on-time in 2021: \$66,405. Total charges e on-time.
Total charges for the programay be higher for students		pleting on-time in 2020: \$65,148. Total charges e on-time.
Student's Initials:	Date:	
Initial only after you have	had sufficient tim	e to read and understand the information.



Federal Student Loan Debt

Calendar	Most recent	The	The average	The
Year(s)	three-year	percentage of	amount of	percentage of
	cohort default	enrolled	federal student	graduates in
	rate, as	students in	loan debt of	2020/2021
	reported by	2020/2021	2020/2021	who took out
	the United	receiving	graduates who	federal
	State	federal	took out	student loans
	Department of	student loans	federal student	to pay for this
	Education ¹	to pay for this	loans at this	program.
		program.	institution.	
2020	4.8%	100%	\$18,881	100%
2021	0.70%	90%	\$17,636	29%

¹The percentage of students who defaulted on their federal student loans is called the Cohort Default Rate (CDR). It shows the percentage of this school's students who were more than 270 days (9 months) behind on their federal student loans within three years of when the first payment was due. This is the most recent CDR reported by the U.S. Department of Education.

Student's Initials:	 Date:	





This fact sheet is filed with the Bureau for Private Postsecondary Education. Regardless of any information you may have relating to completion rates, placement rates, starting salaries, or license exam passage rates, this fact sheet contains the information as calculated pursuant to state law.

Any questions a student may have regarding this fact sheet that have not been satisfactorily answered by the institution may be directed to the Bureau for Private Postsecondary Education at 1747 N. Market Blvd, Suite 225, Sacramento, CA 95834, www.bppe.ca.gov, toll-free telephone number (888)370-7589 or by fax (916)263-1897.

Student Name – Print		
Student Signature	Date	
School Official	Date	



Definitions

- "Number of Students who Began the Program" means the number of students who began a program who were scheduled to complete the program within 100% of the published program length within the reporting calendar year and excludes all students who cancelled during the cancellation period.
- "Students Available for Graduation" is the number of students who began the program minus the number of students who have died, been incarcerated, or been called to active military duty.
- "Number of On-time Graduates" is the number of students who completed the program within 100% of the published program length within the reporting calendar year.
- "On-time Completion Rate" is the number of on-time graduates divided by the number of students available for graduation.
- "150% Graduates" is the number of students who completed the program within 150% of the program length (includes on-time graduates).
- "150% Completion Rate" is the number of students who completed the program in the reported calendar year within 150% of the published program length, including on-time graduates, divided by the number of students available for graduation.
- "Graduates Available for Employment" means the number of graduates minus the number of graduates unavailable for employment.
- "Graduates Unavailable for Employment" means the graduates who, after graduation,
 die, become incarcerated, are called to active military duty, are international students that
 leave the United States or do not have a visa allowing employment in the United States,
 or continuing their education in an accredited or bureau-approved postsecondary
 institution.
- "Graduates Employed in the Field" means graduates who beginning within six months after a student completes the applicable educational program are gainfully employed, whose employment has been reported, and for whom the institution has documented verification of employment. For occupations for which the state requires passing an examination available after a student completes an applicable educational program.
- "Placement Rate Employed in the Field" is calculated by dividing the number of graduates gainfully employed in the filed by the number of graduates available for employment.
- "Number of Graduates Taking Exam" is the number of graduates who took the first available exam in the reported calendar year.
- "First Available Exam Date" is the date for the first available exam after a student completed a program.
- "Passage Rate" is calculated by dividing the number of graduates who passed the exam by the number of graduates who took the reported licensing exam.





- "Number Who Passed First Available Exam" is the number of graduates who took and passed the first available licensing exam after completing the program.
- "No Salary Information Reported" is the number of graduates for whom, after making reasonable attempts, the school was not able to obtain salary information.



Student's Right To Cancel

1. You may cancel your contract for school, without any penalty or obligation up to and including the seventh calendar day following your first class session as described in the Notice of Cancellation form that will be given to you at the first class you attend.

Read the Notice of Cancellation form for an explanation of your cancellation rights and responsibilities. If you have lost your Notice of Cancellation form, ask the school for a sample copy.

- 2. After the end of the cancellation period, you also have the right to stop school at any time, and you have the right to receive a refund for the part of the course not taken. Your refund rights are described in the contract. If you have lost your contract, ask the school for a description of the refund policy
- 3. If the school closes before you graduate, you may be entitled to a refund. Contact the Bureau for Private Postsecondary Education at the address and telephone number printed below for information.
- 4. If you have any complaints, questions, or problems which you cannot work out with the school, write or call:

Bureau for Private Postsecondary Education PO Box 980818 Sacramento, CA 95798-0818 (916) 574-7774

Student's Initials:	Date:	
Initial only after you have	e had sufficient time to read	and understand the information



SCHOOL PERFORMANCE FACT SHEET CALENDAR YEARS 2020 & 2021

Diagnostic Medical Sonography Concentration in Health Care Management, BS Hybrid – 27 Months

On-Time Completion Rates (Graduation Rates)

Includes data for the two calendar years prior to reporting.

Calendar Year	Number of Students Who Began the Program	Students Available for Graduation	Number of On-Time Graduates	On-Time Completion Rate
2020	*	*	*	*
2021	*	*	*	*

Student's Initials:	Date:
Student 8 miliais.	Date.

Initial only after you have had sufficient time to read and understand the information.

Job Placement Rates

Includes data for the two calendar years prior to reporting.

Calendar	Number	Number of	Graduates	Graduates	Placement
Year	of	Graduates	Available for	Employed	Rate %
	Students		Employment	in the Field	Employed
	Who				in the Field
	Began				
	Program				
2020	*	*	*	*	*
2021	*	*	*	*	*



You may obtain from the institution a list of the employment positions determined to be in the field for which a student received education and training by contacting the Director of Career Services.

Gainfully Employed Categories

Includes data for the two calendar years prior to reporting.

Part-Time vs. Full-Time Employment

Calendar Year	Graduates Employed in the Field 20-29 Hours per Week	Graduates Employed in the Field at Least 30 Hours per Week	Total Graduates Employed in the Field
2020	*	*	*
2021	*	*	*

Student's Initials:	D	ate:

Initial only after you have had sufficient time to read and understand the information.

Single Position vs. Concurrent Aggregated Position

Calendar	Graduates	Graduates Employed in	Total Graduates
Year	Employed in the	the Field in Concurrent	Employed in the
	Field in a Single	Aggregated Positions	Field
	Position		
2020	*	*	*
2021	*	*	*

Self-Employed / Freelance Positions

Calendar	Graduates Employed who are Self-	Total Graduate
Year	Employed or Working Freelance	Employed in the Field
2020	*	*
2021	*	*



Institutional Employment

Calendar Year	Graduates Employed in the Field who are Employed by the Institution, an Employer Owned by the Institution, or an Employer who Shares Ownership with the Institution.	Total Graduates Employed in the Field
2020	*	*
2021	*	*

						. •
Initial only after	you have had s	ufficient time to	read and	understand	the informat	tion.

License Examination Passage Rates

Includes data for the two calendar years prior to reporting. This program does not have a license examination.

Calendar Year	Number of Graduates in Calendar Year	Number of Graduates Taking Exam	Number Who Passed First Available Exam	Number Who Failed First Available Exam	Passage Rate
2020	NA	NA	NA	NA	NA
2021	NA	NA	NA	NA	NA

Licensure examination passage data is not available from the state agency administering the examination. We are unable to collect data from 0 graduates.

Student's Initials: Date:



Salary and Wage Information

Includes data for the two calendar years prior to reporting.

Annual salary and wages reported for graduates employed in the field.

Calend ar Year	Graduates Available for Employme nt	Graduat es Employe d in Field	\$35,00 1 - \$40,00 0	\$40,00 1 - \$45,00 0	\$45,00 1 - \$50,00 0	\$50,00 1 - \$55,00 0	No Salary Reporte d
2020	*	*	*	*	*	*	*
2021	*	*	*	*	*	*	*

Initial only after you have had su	ifficient time to read and understand the information.	
Student's Initials:	Date:	
the Director of Career Services.		
A list of sources used to substantia	te salary disclosures is available from the school. Please see	,

Cost of Educational Program

Total charges for the program for students completing on-time in 2021: \$66,405. Total charges may be higher for students that do not complete on-time.

Total charges for the program for students completing on-time in 2020: \$65,148. Total charges may be higher for students that do not complete on-time.

Initial only after y	ou have had sufficien	t time to read and understand the information.
Student's Initials: _	Date:	




Federal Student Loan Debt

Calendar	Most recent	The	The average	The
Year(s)	three-year	percentage of	amount of	percentage of
	cohort default	enrolled	federal student	graduates in
	rate, as	students in	loan debt of	2020/2021
	reported by the	2020/2021	2020/2021	who took out
	United State	receiving	graduates who	federal
	Department of	federal	took out	student loans
	Education ¹	student loans	federal student	to pay for this
		to pay for this	loans at this	program.
		program.	institution.	
2020	4.8%	*	\$18,881	*
2021	0.70%	*	\$17,636	*

¹The percentage of students who defaulted on their federal student loans is called the Cohort Default Rate (CDR). It shows the percentage of this school's students who were more than 270 days (9 months) behind on their federal student loans within three years of when the first payment was due. This is the most recent CDR reported by the U.S. Department of Education.

Student's Initials:	Date:
---------------------	-------





This fact sheet is filed with the Bureau for Private Postsecondary Education. Regardless of any information you may have relating to completion rates, placement rates, starting salaries, or license exam passage rates, this fact sheet contains the information as calculated pursuant to state law.

Any questions a student may have regarding this fact sheet that have not been satisfactorily answered by the institution may be directed to the Bureau for Private Postsecondary Education at 1747 N. Market Blvd, Suite 225, Sacramento, CA 95834, www.bppe.ca.gov, toll-free telephone number (888)370-7589 or by fax (916)263-1897.

Student Name – Print	
Student Signature	Date
School Official	Date

*This program is new. Therefore, the number of students who graduate, the number of students who are placed, or the starting salary you can earn after finishing the educational program are unknown at this time. Information regarding general salary and placement statistics may be available for government sources or from the institution, but is not equivalent to actual performance data. This program was approved by the Bureau on 3/24/2021. As of 12/1/2024, two full years of data for this program will be available.



Definitions

- "Number of Students who Began the Program" means the number of students who began a program who were scheduled to complete the program within 100% of the published program length within the reporting calendar year and excludes all students who cancelled during the cancellation period.
- "Students Available for Graduation" is the number of students who began the program minus the number of students who have died, been incarcerated, or been called to active military duty.
- "Number of On-time Graduates" is the number of students who completed the program within 100% of the published program length within the reporting calendar year.
- "On-time Completion Rate" is the number of on-time graduates divided by the number of students available for graduation.
- "150% Graduates" is the number of students who completed the program within 150% of the program length (includes on-time graduates).
- "150% Completion Rate" is the number of students who completed the program in the reported calendar year within 150% of the published program length, including on-time graduates, divided by the number of students available for graduation.
- "Graduates Available for Employment" means the number of graduates minus the number of graduates unavailable for employment.
- "Graduates Unavailable for Employment" means the graduates who, after graduation,
 die, become incarcerated, are called to active military duty, are international students that
 leave the United States or do not have a visa allowing employment in the United States,
 or continuing their education in an accredited or bureau-approved postsecondary
 institution.
- "Graduates Employed in the Field" means graduates who beginning within six months after a student completes the applicable educational program are gainfully employed, whose employment has been reported, and for whom the institution has documented verification of employment. For occupations for which the state requires passing an examination available after a student completes an applicable educational program.
- "Placement Rate Employed in the Field" is calculated by dividing the number of graduates gainfully employed in the filed by the number of graduates available for employment.
- "Number of Graduates Taking Exam" is the number of graduates who took the first available exam in the reported calendar year.
- "First Available Exam Date" is the date for the first available exam after a student completed a program.





- "Passage Rate" is calculated by dividing the number of graduates who passed the exam by the number of graduates who took the reported licensing exam.
- "Number Who Passed First Available Exam" is the number of graduates who took and passed the first available licensing exam after completing the program.
- "No Salary Information Reported" is the number of graduates for whom, after making reasonable attempts, the school was not able to obtain salary information.



Student's Right To Cancel

1. You may cancel your contract for school, without any penalty or obligation up to and including the seventh calendar day following your first class session as described in the Notice of Cancellation form that will be given to you at the first class you attend.

Read the Notice of Cancellation form for an explanation of your cancellation rights and responsibilities. If you have lost your Notice of Cancellation form, ask the school for a sample copy.

- 2. After the end of the cancellation period, you also have the right to stop school at any time, and you have the right to receive a refund for the part of the course not taken. Your refund rights are described in the contract. If you have lost your contract, ask the school for a description of the refund policy
- 3. If the school closes before you graduate, you may be entitled to a refund. Contact the Bureau for Private Postsecondary Education at the address and telephone number printed below for information.
- 4. If you have any complaints, questions, or problems which you cannot work out with the school, write or call:

Bureau for Private Postsecondary Education PO Box 980818 Sacramento, CA 95798-0818 (916) 574-7774

Student's Initials:	Date:	
Initial only after you have	e had sufficient time to read	and understand the information



SCHOOL PERFORMANCE FACT SHEET CALENDAR YEARS 2020 & 2021

Exercise Science, Diploma-8 Months

On-Time Completion Rates (Graduation Rates)

Includes data for the two calendar years prior to reporting.

Calendar Year	Number of Students Who Began the Program	Students Available for Graduation	Number of On-Time Graduates	On-Time Completion Rate
2020	0	0	0	0
2021	0	0	0	0

Student's Initials:	Date:
---------------------	-------

Initial only after you have had sufficient time to read and understand the information.

Job Placement Rates

Includes data for the two calendar years prior to reporting.

Calendar Year	Number of Students Who Began Program	Number of Graduates	Graduates Available for Employment	Graduates Employed in the Field	Placement Rate % Employed in the Field
2020	0	0	0	0	0
2021	0	0	0	0	0

You may obtain from the institution a list of the employment positions determined to be in the field for which a student received education and training by contacting the Director of Career Services.



Gainfully Employed Categories

Includes data for the two calendar years prior to reporting.

Part-Time vs. Full-Time Employment

Calendar Year	Graduates Employed in the Field 20-29 Hours per Week	Graduates Employed in the Field at Least 30 Hours per Week	Total Graduates Employed in the Field
2020	0	0	0
2021	0	0	0

Student's Initials:	Date:	
Initial only after yo	ou have had sufficient time to	read and understand the information.

Single Position vs. Concurrent Aggregated Position

Calendar Year	Graduates Employed in the Field in a Single Position	Graduates Employed in the Field in Concurrent Aggregated Positions	Total Graduates Employed in the Field
2020	0	0	0
2021	0	0	0

Self-Employed / Freelance Positions

Calendar Year	Graduates Employed who are Self- Employed or Working Freelance	Total Graduate Employed in the Field
2020	0	0
2021	0	0



Institutional Employment

Calendar Year	Graduates Employed in the Field who are Employed by the Institution, an Employer Owned by the Institution, or an Employer who Shares Ownership with the Institution.	Total Graduates Employed in the Field
2020	0	0
2021	0	0

Student's Initials:		Date:	_	
Initial only after y	you have had s	ufficient time to rea	d and understand	the information.

License Examination Passage Rates

Includes data for the two calendar years prior to reporting. This program does not have a license examination.

Calendar Year	Number of Graduates in Calendar Year	Number of Graduates Taking Exam	Number Who Passed First Available Exam	Number Who Failed First Available Exam	Passage Rate
2020	NA	NA	NA	NA	NA
2021	NA	NA	NA	NA	NA

Licensure examination passage data is not available from the state agency administering the examination. We are unable to collect data from 0 graduates.

Student's Initials:	Date:
Initial only after you have had	sufficient time to read and understand the information.



Salary and Wage Information

Includes data for the two calendar years prior to reporting.

Annual salary and wages reported for graduates employed in the field.

Calen	Graduat	Gradu	\$20,	\$35,	\$40,	\$45,	\$50 ,	\$55,	No
dar	es	ates	001 -	001 -	001 -	001 -	001 -	001 -	Salar
Year	Availabl	Emplo	\$25 ,	\$40 ,	\$45 ,	\$50 ,	\$55 ,	\$60 ,	y
	e for	yed in	000	000	000	000	000	000	Repor
	Employ	Field							ted
	ment								
2020	0	0	0	0	0	0	0	0	0

A list of sources used to substantiate salary disclosures is available from the school. Please see the Director of Career Services.

Student's Initials: _____ Date: _____

Initial only after you have had sufficient time to read and understand the information.

Cost of Educational Program

Total charges for the program for students completing on-time in 2021: NA. Total charges may be higher for students that do not complete on-time.

Total charges for the program for students completing on-time in 2020: \$16,303. Total charges may be higher for students that do not complete on-time.



Federal Student Loan Debt

Calendar	Most recent	The	The average	The
Year(s)	three-year	percentage of	amount of	percentage of
	cohort default	enrolled	federal student	graduates in
	rate, as	students in	loan debt of	2020/2021
	reported by the	2020/2021	2020/2021	who took out
	United State	receiving	graduates who	federal
	Department of	federal	took out	student loans
	Education ¹	student loans	federal student	to pay for this
		to pay for this	loans at this	program.
		program.	institution.	
2020	4.8%	NA	\$18,881	NA
2021	0.70%	NA	\$17,636	NA

¹The percentage of students who defaulted on their federal student loans is called the Cohort Default Rate (CDR). It shows the percentage of this school's students who were more than 270 days (9 months) behind on their federal student loans within three years of when the first payment was due. This is the most recent CDR reported by the U.S. Department of Education.

Student's Initials:	 Date:	
Student's Initials:	Date:	





This fact sheet is filed with the Bureau for Private Postsecondary Education. Regardless of any information you may have relating to completion rates, placement rates, starting salaries, or license exam passage rates, this fact sheet contains the information as calculated pursuant to state law.

Any questions a student may have regarding this fact sheet that have not been satisfactorily answered by the institution may be directed to the Bureau for Private Postsecondary Education at 1747 N. Market Blvd, Suite 225, Sacramento, CA 95834, www.bppe.ca.gov, toll-free telephone number (888)370-7589 or by fax (916)263-1897.

Student Name – Print		
Student Signature	Date	
School Official	Date	

*This program is new. Therefore, the number of students who graduate, the number of students who are placed, or the starting salary you can earn after finishing the educational program are unknown at this time. Information regarding general salary and placement statistics may be available for government sources or from the institution, but is not equivalent to actual performance data. This program was approved by the Bureau on 1/30/2020. As of 12/01/2022, two full years of data for this program will be available.



Definitions

- "Number of Students who Began the Program" means the number of students who began a program who were scheduled to complete the program within 100% of the published program length within the reporting calendar year and excludes all students who cancelled during the cancellation period.
- "Students Available for Graduation" is the number of students who began the program minus the number of students who have died, been incarcerated, or been called to active military duty.
- "Number of On-time Graduates" is the number of students who completed the program within 100% of the published program length within the reporting calendar year.
- "On-time Completion Rate" is the number of on-time graduates divided by the number of students available for graduation.
- "150% Graduates" is the number of students who completed the program within 150% of the program length (includes on-time graduates).
- "150% Completion Rate" is the number of students who completed the program in the reported calendar year within 150% of the published program length, including on-time graduates, divided by the number of students available for graduation.
- "Graduates Available for Employment" means the number of graduates minus the number of graduates unavailable for employment.
- "Graduates Unavailable for Employment" means the graduates who, after graduation, die, become incarcerated, are called to active military duty, are international students that leave the United States or do not have a visa allowing employment in the United States, or continuing their education in an accredited or bureau-approved postsecondary institution.
- "Graduates Employed in the Field" means graduates who beginning within six months after a student completes the applicable educational program are gainfully employed, whose employment has been reported, and for whom the institution has documented verification of employment. For occupations for which the state requires passing an examination available after a student completes an applicable educational program.
- "Placement Rate Employed in the Field" is calculated by dividing the number of graduates gainfully employed in the filed by the number of graduates available for employment.
- "Number of Graduates Taking Exam" is the number of graduates who took the first available exam in the reported calendar year.
- "First Available Exam Date" is the date for the first available exam after a student completed a program.





- "Passage Rate" is calculated by dividing the number of graduates who passed the exam by the number of graduates who took the reported licensing exam.
- "Number Who Passed First Available Exam" is the number of graduates who took and passed the first available licensing exam after completing the program.
- "No Salary Information Reported" is the number of graduates for whom, after making reasonable attempts, the school was not able to obtain salary information.



Student's Right To Cancel

1. You may cancel your contract for school, without any penalty or obligation up to and including the seventh calendar day following your first class session as described in the Notice of Cancellation form that will be given to you at the first class you attend.

Read the Notice of Cancellation form for an explanation of your cancellation rights and responsibilities. If you have lost your Notice of Cancellation form, ask the school for a sample copy.

- 2. After the end of the cancellation period, you also have the right to stop school at any time, and you have the right to receive a refund for the part of the course not taken. Your refund rights are described in the contract. If you have lost your contract, ask the school for a description of the refund policy
- 3. If the school closes before you graduate, you may be entitled to a refund. Contact the Bureau for Private Postsecondary Education at the address and telephone number printed below for information.
- 4. If you have any complaints, questions, or problems which you cannot work out with the school, write or call:

Bureau for Private Postsecondary Education PO Box 980818 Sacramento, CA 95798-0818 (916) 574-7774

Student's Initials:	Date:	
Initial only after you have	e had sufficient time to read	and understand the information



SCHOOL PERFORMANCE FACT SHEET CALENDAR YEARS 2020 & 2021

Health Care Management, BA – 15 Months

On-Time Completion Rates (Graduation Rates)

Includes data for the two calendar years prior to reporting.

Calendar Year	Number of Students Who Began the Program	Students Available for Graduation	Number of On-Time Graduates	On-Time Completion Rate
2020	3	3	2	67%
2021	8	8	4	50%

Student's Initials:	Date:

Initial only after you have had sufficient time to read and understand the information.

Students Completing Within 150% of the Published Program Length

Calendar Year	Number of Students Who Began the Program	Students Available for Graduation	150% Graduates	150% Completion Rate
2018	0	0	0	0
2019	7	7	3	43%
2020	3	3	3	100%
2021	8	8	5	63%

Student's Initials:	Date:



Job Placement Rates

Includes data for the two calendar years prior to reporting.

Calendar Year	Number of Students Who Began Program	Number of Graduates	Graduates Available for Employment	Graduates Employed in the Field	Placement Rate % Employed in the Field
2020	3	3	3	2	67%
2021	8	5	3	3	100%

You may obtain from the institution a list of the employment positions determined to be in the field for which a student received education and training by contacting the Director of Career Services.

Gainfully Employed Categories

Includes data for the two calendar years prior to reporting.

Part-Time vs. Full-Time Employment

Calendar	Graduates	Graduates Employed	Total Graduates
Year	Employed in the Field 20-29 Hours per Week	in the Field at Least 30 Hours per Week	Employed in the Field
2020	1	1	2
2021	0	3	3

Student's Initials:	Date:
Initial only after you have had s	ufficient time to read and understand the information



Single Position vs. Concurrent Aggregated Position

Calendar Year	Graduates Employed in the Field in a Single Position	Graduates Employed in the Field in Concurrent Aggregated Positions	Total Graduates Employed in the Field
2020	1	1	2
2021	3	0	3

Self-Employed / Freelance Positions

Calendar Year	Graduates Employed who are Self- Employed or Working Freelance	Total Graduate Employed in the Field
2020	0	2
2021	0	3

Institutional Employment

Calendar Year	Graduates Employed in the Field who are Employed by the Institution, an Employer Owned by the Institution, or an Employer who Shares Ownership with the Institution.	Total Graduates Employed in the Field
2020	0	2
2021	0	3

Student's Initials:	Data	
Student's Initials:	Date:	



License Examination Passage Rates

Includes data for the two calendar years prior to reporting. This program does not have a license examination.

Calendar Year	Number of Graduates in Calendar Year	Number of Graduates Taking Exam	Number Who Passed First Available Exam	Number Who Failed First Available Exam	Passage Rate
2020	NA	NA	NA	NA	NA
2021	NA	NA	NA	NA	NA

Licensure examination passage data is not available from the state agency administering the examination. We are unable to collect data from 0 graduates.

Student's Initials:	Date:
Initial only after you have had s	sufficient time to read and understand the information.



Salary and Wage Information

Includes data for the two calendar years prior to reporting.

Annual salary and wages reported for graduates employed in the field.

Calen dar Year	Graduate s Available for Employm ent	Gradua tes Employ ed in Field	\$15,0 01 - \$20,0 00	\$40,0 01 - \$45,0 00	\$45,0 01 - \$50,0 00	\$50,0 01 - \$55,0 00	\$100,0 01 - \$105,0 00	No Salary Report ed
2020	3	2	1	0	1	0	0	0
2021	3	3	0	2	0	0	1	0

A list of sources used to substantiate salary disclosures is available from the school. Please see the Director of Career Services.

Student's Initials:

Date:

Initial only after you have had sufficient time to read and understand the information.

Cost of Educational Program

Total charges for the program for students completing on-time in 2021: \$26,416. Total charges may be higher for students that not complete on-time.

Total charges for the program for students completing on-time in 2020: \$25,916. Total charges may be higher for students that not complete on-time.

Student's Initials:	Date:
Initial only after you have had s	ufficient time to read and understand the information.

Page **5** of **10**



Federal Student Loan Debt

Calendar	Most recent	The	The average	The
Year(s)	three-year	percentage of	amount of	percentage of
	cohort default	enrolled	federal student	graduates in
	rate, as	students in	loan debt of	2020/2021
	reported by the	2020/2021	2020/2021	who took out
	United State	receiving	graduates who	federal
	Department of	federal	took out	student loans
	Education ¹	student loans	federal student	to pay for this
		to pay for this	loans at this	program.
		program.	institution.	
2020	4.8%	100%	\$18,881	100%
2021	0.70%	74%	\$17,636	43%

¹The percentage of students who defaulted on their federal student loans is called the Cohort Default Rate (CDR). It shows the percentage of this school's students who were more than 270 days (9 months) behind on their federal student loans within three years of when the first payment was due. This is the most recent CDR reported by the U.S. Department of Education.

Student's Initials:	 Date:	
Student's Initials:	Date:	





This fact sheet is filed with the Bureau for Private Postsecondary Education. Regardless of any information you may have relating to completion rates, placement rates, starting salaries, or license exam passage rates, this fact sheet contains the information as calculated pursuant to state law.

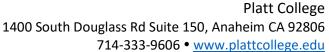
Any questions a student may have regarding this fact sheet that have not been satisfactorily answered by the institution may be directed to the Bureau for Private Postsecondary Education at 1747 N. Market Blvd, Suite 225, Sacramento, CA 95834, www.bppe.ca.gov, toll-free telephone number (888)370-7589 or by fax (916)263-1897.

Student Name – Print	-
Student Signature	Date
School Official	Date



Definitions

- "Number of Students who Began the Program" means the number of students who began a program who were scheduled to complete the program within 100% of the published program length within the reporting calendar year and excludes all students who cancelled during the cancellation period.
- "Students Available for Graduation" is the number of students who began the program minus the number of students who have died, been incarcerated, or been called to active military duty.
- "Number of On-time Graduates" is the number of students who completed the program within 100% of the published program length within the reporting calendar year.
- "On-time Completion Rate" is the number of on-time graduates divided by the number of students available for graduation.
- "150% Graduates" is the number of students who completed the program within 150% of the program length (includes on-time graduates).
- "150% Completion Rate" is the number of students who completed the program in the reported calendar year within 150% of the published program length, including on-time graduates, divided by the number of students available for graduation.
- "Graduates Available for Employment" means the number of graduates minus the number of graduates unavailable for employment.
- "Graduates Unavailable for Employment" means the graduates who, after graduation,
 die, become incarcerated, are called to active military duty, are international students that
 leave the United States or do not have a visa allowing employment in the United States,
 or continuing their education in an accredited or bureau-approved postsecondary
 institution.
- "Graduates Employed in the Field" means graduates who beginning within six months after a student completes the applicable educational program are gainfully employed, whose employment has been reported, and for whom the institution has documented verification of employment. For occupations for which the state requires passing an examination available after a student completes an applicable educational program.
- "Placement Rate Employed in the Field" is calculated by dividing the number of graduates gainfully employed in the filed by the number of graduates available for employment.





- "Number of Graduates Taking Exam" is the number of graduates who took the first available exam in the reported calendar year.
- "First Available Exam Date" is the date for the first available exam after a student completed a program.
- "Passage Rate" is calculated by dividing the number of graduates who passed the exam by the number of graduates who took the reported licensing exam.
- "Number Who Passed First Available Exam" is the number of graduates who took and passed the first available licensing exam after completing the program.
- "No Salary Information Reported" is the number of graduates for whom, after making reasonable attempts, the school was not able to obtain salary information.



Student's Right To Cancel

1. You may cancel your contract for school, without any penalty or obligation up to and including the seventh calendar day following your first class session as described in the Notice of Cancellation form that will be given to you at the first class you attend.

Read the Notice of Cancellation form for an explanation of your cancellation rights and responsibilities. If you have lost your Notice of Cancellation form, ask the school for a sample copy.

- 2. After the end of the cancellation period, you also have the right to stop school at any time, and you have the right to receive a refund for the part of the course not taken. Your refund rights are described in the contract. If you have lost your contract, ask the school for a description of the refund policy
- 3. If the school closes before you graduate, you may be entitled to a refund. Contact the Bureau for Private Postsecondary Education at the address and telephone number printed below for information.
- 4. If you have any complaints, questions, or problems which you cannot work out with the school, write or call:

Bureau for Private Postsecondary Education PO Box 980818 Sacramento, CA 95798-0818 (916) 574-7774

Student's Initials:	Date:	_
Initial only after you ha	ve had sufficient time to read a	nd understand the information



SCHOOL PERFORMANCE FACT SHEET CALENDAR YEARS 2020 & 2021

Health & Fitness Trainer, AS – 15 Months

On-Time Completion Rates (Graduation Rates)

Includes data for the two calendar years prior to reporting.

Calendar Year	Number of Students Who Began the Program	Students Available for Graduation	Number of On-Time Graduates	On-Time Completion Rate
2020	16	16	7	44%
2021	0	0	0	0%

Student's Initials:	Date:

Initial only after you have had sufficient time to read and understand the information.

Students Completing Within 150% of the Published Program Length

Calendar Year	Number of Students Who Began the Program	Students Available for Graduation	150% Graduates	150% Completion Rate
2018	14	14	7	50%
2019	21	21	8	38%
2020	16	16	7	44%
2021	0	0	0	0%

Student's Initials:	Date:	



Job Placement Rates

Includes data for the two calendar years prior to reporting.

Calendar Year	Number of Students Who Began Program	Number of Graduates	Graduates Available for Employment	Graduates Employed in the Field	Placement Rate % Employed in the Field
2020	16	7	8	5	63%
2021	0	0	5	3	60%

You may obtain from the institution a list of the employment positions determined to be in the field for which a student received education and training by contacting the Director of Career Services.

Gainfully Employed Categories

Includes data for the two calendar years prior to reporting.

Part-Time vs. Full-Time Employment

Calendar	Graduates	Graduates Employed	Total Graduates
Year	Employed in the Field 20-29 Hours per Week	in the Field at Least 30 Hours per Week	Employed in the Field
2020	4	1	5
2021	3	0	3

Student's Initials:	Date:	
Initial only after yo	ou have had sufficient time to	read and understand the information.



Single Position vs. Concurrent Aggregated Position

Calendar Year	Graduates Employed in the Field in a Single Position	Graduates Employed in the Field in Concurrent Aggregated Positions	Total Graduates Employed in the Field
2020	5	0	5
2021	3	0	3

Self-Employed / Freelance Positions

Calendar	Graduates Employed who are Self-	Total Graduate
Year	Employed or Working Freelance	Employed in the Field
2020	1	5
2021	1	3

Institutional Employment

Calendar Year	Graduates Employed in the Field who are Employed by the Institution, an Employer Owned by the Institution, or an Employer who Shares Ownership with the Institution.	Total Graduates Employed in the Field
2020	0	5
2021	0	3

This program may result in freelance or self-employment.

- The work available to graduates of this program is usually for freelance or selfemployment.
- This type of work may not be consistent.
- The period of employment can range from one day to weeks to several months.
- Hours worked in a day or week may be more or less than the traditional 8 hour work day or 40 hour work week.
- You can expect to spend unpaid time expanding your networks, advertising, promoting your services, or honing your skills.



- Once graduates begin to work freelance or are self-employed, they will be asked to provide documentation that they are employed as such so that they may be counted as placed for our job placement records.
- Students initialing this disclosure understand that either a majority or all of this school's graduates are employed in this manner and understands what comprises this work style.

Initial only after you have had s	ufficient time to read and understand the information.
Student's Initials:	Date:

License Examination Passage Rates

Includes data for the two calendar years prior to reporting. This program does not have a license examination.

Calendar Year	Number of Graduates in Calendar Year	Number of Graduates Taking Exam	Number Who Passed First Available Exam	Number Who Failed First Available Exam	Passage Rate
2020	NA	NA	NA	NA	NA

Licensure examination passage data is not available from the state agency administering the examination. We are unable to collect data from 0 graduates.

Student's Initials:	Date:
Initial only after you have had s	ufficient time to read and understand the information.



Salary and Wage Information

Includes data for the two calendar years prior to reporting.

Annual salary and wages reported for graduates employed in the field.

Calen dar Year	Graduat es Availabl e for Employ ment	Gradu ates Emplo yed in Field	\$15, 001 - \$20, 000	\$20, 001 - \$25, 000	\$25, 001 - \$30, 000	\$30, 001 - \$35, 000	\$35, 001 - \$40, 000	\$45, 001 - \$50, 000	No Salar y Repor ted
2020	8	5	0	1	2	1	0	1	0
2021	5	3	1	0	2	0	0	0	0

A list of sources used to substantiate salary disclosures is available from the school. Please see the Director of Career Services.

Student's Initials:	Date:		
Initial only after you ha	ve had sufficient time	to read and understan	d the information.

Cost of Educational Program

Total charges for the program for students completing on-time in 2021: \$24,945.50. Total charges may be higher for students that do not complete on-time.

Total charges for the program for students completing on-time in 2020: \$24,483. Total charges may be higher for students that do not complete on-time.

Student's Initials:	Date:
Initial only after you have had s	ufficient time to read and understand the information.



Federal Student Loan Debt

Calendar	Most recent	The	The average	The
Year(s)	three-year	percentage of	amount of	percentage of
	cohort default	enrolled	federal student	graduates in
	rate, as	students in	loan debt of	2020/2021
	reported by the	2020/2021	2020/2021	who took out
	United State	receiving	graduates who	federal
	Department of	federal	took out	student loans
	Education ¹	student loans	federal student	to pay for this
		to pay for this	loans at this	program.
		program.	institution.	
2020	4.8%	69%	\$18,881	71%
2021	0.70%	56%	\$17,636	33%

¹The percentage of students who defaulted on their federal student loans is called the Cohort Default Rate (CDR). It shows the percentage of this school's students who were more than 270 days (9 months) behind on their federal student loans within three years of when the first payment was due. This is the most recent CDR reported by the U.S. Department of Education.

Student	s Initials:	Date:	





This fact sheet is filed with the Bureau for Private Postsecondary Education. Regardless of any information you may have relating to completion rates, placement rates, starting salaries, or license exam passage rates, this fact sheet contains the information as calculated pursuant to state law.

Any questions a student may have regarding this fact sheet that have not been satisfactorily answered by the institution may be directed to the Bureau for Private Postsecondary Education at 1747 N. Market Blvd, Suite 225, Sacramento, CA 95834, www.bppe.ca.gov, toll-free telephone number (888)370-7589 or by fax (916)263-1897.

Student Name – Print	-
Student Signature	Date
School Official	- Date



Definitions

- "Number of Students who Began the Program" means the number of students who began a program who were scheduled to complete the program within 100% of the published program length within the reporting calendar year and excludes all students who cancelled during the cancellation period.
- "Students Available for Graduation" is the number of students who began the program minus the number of students who have died, been incarcerated, or been called to active military duty.
- "Number of On-time Graduates" is the number of students who completed the program within 100% of the published program length within the reporting calendar year.
- "On-time Completion Rate" is the number of on-time graduates divided by the number of students available for graduation.
- "150% Graduates" is the number of students who completed the program within 150% of the program length (includes on-time graduates).
- "150% Completion Rate" is the number of students who completed the program in the reported calendar year within 150% of the published program length, including on-time graduates, divided by the number of students available for graduation.
- "Graduates Available for Employment" means the number of graduates minus the number of graduates unavailable for employment.
- "Graduates Unavailable for Employment" means the graduates who, after graduation,
 die, become incarcerated, are called to active military duty, are international students that
 leave the United States or do not have a visa allowing employment in the United States,
 or continuing their education in an accredited or bureau-approved postsecondary
 institution.
- "Graduates Employed in the Field" means graduates who beginning within six months after a student completes the applicable educational program are gainfully employed, whose employment has been reported, and for whom the institution has documented verification of employment. For occupations for which the state requires passing an examination available after a student completes an applicable educational program.
- "Placement Rate Employed in the Field" is calculated by dividing the number of graduates gainfully employed in the filed by the number of graduates available for employment.
- "Number of Graduates Taking Exam" is the number of graduates who took the first available exam in the reported calendar year.
- "First Available Exam Date" is the date for the first available exam after a student completed a program.





- "Passage Rate" is calculated by dividing the number of graduates who passed the exam by the number of graduates who took the reported licensing exam.
- "Number Who Passed First Available Exam" is the number of graduates who took and passed the first available licensing exam after completing the program.
- "No Salary Information Reported" is the number of graduates for whom, after making reasonable attempts, the school was not able to obtain salary information.



Student's Right To Cancel

- 1. You may cancel your contract for school, without any penalty or obligation up to and including the seventh calendar day following your first class session as described in the Notice of Cancellation form that will be given to you at the first class you attend.
 - Read the Notice of Cancellation form for an explanation of your cancellation rights and responsibilities. If you have lost your Notice of Cancellation form, ask the school for a sample copy.
- 2. After the end of the cancellation period, you also have the right to stop school at any time, and you have the right to receive a refund for the part of the course not taken. Your refund rights are described in the contract. If you have lost your contract, ask the school for a description of the refund policy
- 3. If the school closes before you graduate, you may be entitled to a refund. Contact the Bureau for Private Postsecondary Education at the address and telephone number printed below for information.
- 4. If you have any complaints, questions, or problems which you cannot work out with the school, write or call:

Bureau for Private Postsecondary Education PO Box 980818 Sacramento, CA 95798-0818 (916) 574-7774

Student's Initials:	Date:	
Initial only after you ha	ve had sufficient time to re	ead and understand the information



SCHOOL PERFORMANCE FACT SHEET CALENDAR YEARS 2020 & 2021

Information Technology, AS – 15 Months

On-Time Completion Rates (Graduation Rates)

Includes data for the two calendar years prior to reporting.

Calendar Year	Number of Students Who Began the Program	Students Available for Graduation	Number of On-Time Graduates	On-Time Completion Rate
2020	24	23	18	78%
2021	24	24	8	33%

Student's Initials:	Date:

Initial only after you have had sufficient time to read and understand the information.

Students Completing Within 150% of the Published Program Length

Calendar Year	Number of Students Who Began the Program	Students Available for Graduation	150% Graduates	150% Completion Rate
2018	18	18	6	33%
2019	19	19	13	68%
2020	24	23	20	87%
2021	24	24	9	38%

Student's Initials:	Date:	



Job Placement Rates

Includes data for the two calendar years prior to reporting.

Calendar Year	Number of Students Who Began Program	Number of Graduates	Graduates Available for Employment	Graduates Employed in the Field	Placement Rate % Employed in the Field
2020	24	20	15	8	53%
2021	24	9	9	7	78%

You may obtain from the institution a list of the employment positions determined to be in the field for which a student received education and training by contacting the Director of Career Services.

Gainfully Employed Categories

Includes data for the two calendar years prior to reporting.

Part-Time vs. Full-Time Employment

Calendar Year	Graduates Employed in the Field 20-29 Hours per Week	Graduates Employed in the Field at Least 30 Hours per Week	Total Graduates Employed in the Field
2020	3	5	8
2021	2	5	7

Student's Initials:	Date:	
Initial only after yo	ou have had sufficient time to	read and understand the information.



Single Position vs. Concurrent Aggregated Position

Calendar Year	Graduates Employed in the Field in a Single Position	Graduates Employed in the Field in Concurrent Aggregated Positions	Total Graduates Employed in the Field
2020	6	2	8
2021	7	0	7

Self-Employed / Freelance Positions

Calendar	Graduates Employed who are Self-	Total Graduate
Year	Employed or Working Freelance	Employed in the Field
2020	2	8
2021	1	7

Institutional Employment

Calendar	Graduates Employed in the Field who are	Total Graduates
Year	Employed by the Institution, an Employer	Employed in the
	Owned by the Institution, or an Employer	Field
	who Shares Ownership with the Institution.	
2020	0	8
2021	0	7

Student's Initials:	Date:



License Examination Passage Rates

Includes data for the two calendar years prior to reporting. This program does not have a license examination.

Calendar Year	Number of Graduates in Calendar Year	Number of Graduates Taking Exam	Number Who Passed First Available Exam	Number Who Failed First Available Exam	Passage Rate
2020	NA	NA	NA	NA	NA
2021	NA	NA	NA	NA	NA

Licensure examination passage data is not available from the state agency administering the examination. We are unable to collect data from 0 graduates.

Student's Initials:	Date:
Initial only after you have had so	ufficient time to read and understand the information.



Salary and Wage Information

Includes data for the two calendar years prior to reporting.

Annual salary and wages reported for graduates employed in the field.

Cale nda r Yea r	Grad uates Avail able for Empl oyme nt	Graduat es Employed in Field	\$10 ,00 1 - \$15 ,00 0	\$15 ,00 1 - \$20 ,00	\$30 ,00 1 - \$35 ,00 0	\$45 ,00 1 - \$50 ,00	\$50 ,00 1 - \$55 ,00 0	\$55 ,00 1 - \$60 ,00	\$60 ,00 1 - \$65 ,00 0	\$70 ,00 1 - \$75 ,00	\$75 ,00 1 - \$80 ,00	No Sala ry Rep orte d
202 0	15	8	1	2	2	1	1	0	1	0	0	0
202 1	9	7	0	1	0	1	0	1	0	1	1	2

A list of sources used to substantiate salary disclosures is available from the school. Please see the Director of Career Services.

Student's Initials:	Date:		
Initial only after you ha	eve had sufficient time	e to read and understand the information	•

Cost of Educational Program

Total charges for the program for students completing on-time in 2021: \$35,923. Total charges may be higher for students that do not complete on-time.

Total charges for the program for students completing on-time in 2020: \$35,242. Total charges may be higher for students that do not complete on-time.

Initial only after you have had su	ifficient time to read and understand the information.
Student's Initials:	Date:

Page **5** of **10**



Federal Student Loan Debt

Calendar	Most recent	The	The average	The
Year(s)	three-year	percentage of	amount of	percentage of
	cohort default	enrolled	federal student	graduates in
	rate, as	students in	loan debt of	2020/2021
	reported by the	2020/2021	2020/2021	who took out
	United State	receiving	graduates who	federal
	Department of	federal	took out	student loans
	Education ¹	student loans	federal student	to pay for this
		to pay for this	loans at this	program.
		program.	institution.	
2020	4.8%	75%	\$18,881	70%
2021	0.70%	61%	\$17,636	19%

¹The percentage of students who defaulted on their federal student loans is called the Cohort Default Rate (CDR). It shows the percentage of this school's students who were more than 270 days (9 months) behind on their federal student loans within three years of when the first payment was due. This is the most recent CDR reported by the U.S. Department of Education.

Student's Initials:	Date:	
~	2000	





This fact sheet is filed with the Bureau for Private Postsecondary Education. Regardless of any information you may have relating to completion rates, placement rates, starting salaries, or license exam passage rates, this fact sheet contains the information as calculated pursuant to state law.

Any questions a student may have regarding this fact sheet that have not been satisfactorily answered by the institution may be directed to the Bureau for Private Postsecondary Education at 1747 N. Market Blvd, Suite 225, Sacramento, CA 95834, www.bppe.ca.gov, toll-free telephone number (888)370-7589 or by fax (916)263-1897.

Student Name – Print	
Student Signature	Date
School Official	Date



Definitions

- "Number of Students who Began the Program" means the number of students who began a program who were scheduled to complete the program within 100% of the published program length within the reporting calendar year and excludes all students who cancelled during the cancellation period.
- "Students Available for Graduation" is the number of students who began the program minus the number of students who have died, been incarcerated, or been called to active military duty.
- "Number of On-time Graduates" is the number of students who completed the program within 100% of the published program length within the reporting calendar year.
- "On-time Completion Rate" is the number of on-time graduates divided by the number of students available for graduation.
- "150% Graduates" is the number of students who completed the program within 150% of the program length (includes on-time graduates).
- "150% Completion Rate" is the number of students who completed the program in the reported calendar year within 150% of the published program length, including on-time graduates, divided by the number of students available for graduation.
- "Graduates Available for Employment" means the number of graduates minus the number of graduates unavailable for employment.
- "Graduates Unavailable for Employment" means the graduates who, after graduation, die, become incarcerated, are called to active military duty, are international students that leave the United States or do not have a visa allowing employment in the United States, or continuing their education in an accredited or bureau-approved postsecondary institution.
- "Graduates Employed in the Field" means graduates who beginning within six months after a student completes the applicable educational program are gainfully employed, whose employment has been reported, and for whom the institution has documented verification of employment. For occupations for which the state requires passing an examination available after a student completes an applicable educational program.
- "Placement Rate Employed in the Field" is calculated by dividing the number of graduates gainfully employed in the filed by the number of graduates available for employment.
- "Number of Graduates Taking Exam" is the number of graduates who took the first available exam in the reported calendar year.
- "First Available Exam Date" is the date for the first available exam after a student completed a program.
- "Passage Rate" is calculated by dividing the number of graduates who passed the exam by the number of graduates who took the reported licensing exam.



- "Number Who Passed First Available Exam" is the number of graduates who took and passed the first available licensing exam after completing the program.
- "No Salary Information Reported" is the number of graduates for whom, after making reasonable attempts, the school was not able to obtain salary information.



Student's Right To Cancel

- 1. You may cancel your contract for school, without any penalty or obligation up to and including the seventh calendar day following your first class session as described in the Notice of Cancellation form that will be given to you at the first class you attend.
 - Read the Notice of Cancellation form for an explanation of your cancellation rights and responsibilities. If you have lost your Notice of Cancellation form, ask the school for a sample copy.
- 2. After the end of the cancellation period, you also have the right to stop school at any time, and you have the right to receive a refund for the part of the course not taken. Your refund rights are described in the contract. If you have lost your contract, ask the school for a description of the refund policy
- 3. If the school closes before you graduate, you may be entitled to a refund. Contact the Bureau for Private Postsecondary Education at the address and telephone number printed below for information.
- 4. If you have any complaints, questions, or problems which you cannot work out with the school, write or call:

Bureau for Private Postsecondary Education PO Box 980818 Sacramento, CA 95798-0818 (916) 574-7774

Student's Initials:	Date:	
Initial only after you hav	e had sufficient time to re	ead and understand the information



SCHOOL PERFORMANCE FACT SHEET CALENDAR YEARS 2020 & 2021

Medical Assisting, AS – 15 Months

On-Time Completion Rates (Graduation Rates)

Includes data for the two calendar years prior to reporting.

Calendar Year	Number of Students Who Began the Program	Students Available for Graduation	Number of On-Time Graduates	On-Time Completion Rate
2020	34	34	9	26%
2021	49	49	17	35%

Student's Initials: Date:	
---------------------------	--

Initial only after you have had sufficient time to read and understand the information.

Students Completing Within 150% of the Published Program Length

Calendar Year	Number of Students Who Began the Program	Students Available for Graduation	150% Graduates	150% Completion Rate
2018	20	20	8	40%
2019	12	12	6	50%
2020	34	34	25	74%
2021	49	49	22	45%



Job Placement Rates

Includes data for the two calendar years prior to reporting.

Calendar Year	Number of Students Who Began Program	Number of Graduates	Graduates Available for Employment	Graduates Employed in the Field	Placement Rate % Employed in the Field
2020	34	25	24	21	88%
2021	49	22	18	11	61%

You may obtain from the institution a list of the employment positions determined to be in the field for which a student received education and training by contacting the Director of Career Services.

Gainfully Employed Categories

Includes data for the two calendar years prior to reporting.

Part-Time vs. Full-Time Employment

Calendar	Graduates	Graduates Employed	Total Graduates
Year	Employed in the Field 20-29 Hours per Week	in the Field at Least 30 Hours per Week	Employed in the Field
2020	5	16	21
2021	2	9	11

Student's Initials:	Date:
Initial only after you have had s	ufficient time to read and understand the information.



Single Position vs. Concurrent Aggregated Position

Calendar Year	Graduates Employed in the Field in a Single Position	Graduates Employed in the Field in Concurrent Aggregated Positions	Total Graduates Employed in the Field
2020	21	0	21
			

Self-Employed / Freelance Positions

Calendar	Graduates Employed who are Self-	Total Graduates	
Year	Employed or Working Freelance	Employed in the Field	
2020	0	21	
2021	0	11	

Institutional Employment

Calendar	Graduates Employed in the Field who are	Total Graduates
Year	Employed by the Institution, an Employer	Employed in the
	Owned by the Institution, or an Employer	Field
	who Shares Ownership with the Institution.	
2020	0	21
2021	0	11



License Examination Passage Rates

Includes data for the two calendar years prior to reporting. This program does not have a license examination.

Calendar Year	Number of Graduates in Calendar Year	Number of Graduates Taking Exam	Number Who Passed First Available Exam	Number Who Failed First Available Exam	Passage Rate
2020	NA	NA	NA	NA	NA
2021	NA	NA	NA	NA	NA

Licensure examination passage data is not available from the state agency administering the examination. We are unable to collect data from 0 graduates.

Student's Initials:	Date:	<u></u>
Initial only after you ha	ve had sufficient time to	read and understand the information.

Salary and Wage Information



Includes data for the two calendar years prior to reporting.

Annual salary and wages reported for graduates employed in the field.

Cale	Gradu	Grad	\$10,	\$15,	\$20,	\$25,	\$30,	\$35,	\$40,	\$45,	No
ndar	ates	uates	000	001	001	001	001	001	001	001	Sala
Year	Availa	Empl	-	-	-	-	-	-	-	-	ry
	ble for	oyed	\$15,	\$20 ,	\$25 ,	\$30,	\$35,	\$40 ,	\$45,	\$50 ,	Rep
	Emplo	in	000	000	000	000	000	000	000	000	orte
	yment	Field									d
2020	24	21	1	3	1	2	13	0	1	0	0
2021	18	11	0	0	1	1	5	3	1	0	0

A list of sources used to substantiate salary disclosures is available from the school. Please see

Date:
fficient time to read and understand the information.
t of Educational Program
tudents completing on-time in 2021: \$28,594.50. Total that do not complete on-time.
tudents completing on-time in 2020: \$28,051. Total charges not complete on-time.
Date:
fficient time to read and understand the information.



Federal Student Loan Debt

Calendar	Most recent	The	The average	The
Year(s)	three-year	percentage of	amount of	percentage of
	cohort default	enrolled	federal student	graduates in
	rate, as	students in	loan debt of	2020/2021
	reported by the	2020/2021	2020/2021	who took out
	United State	receiving	graduates who	federal
	Department of	federal	took out	student loans
	Education ¹	student loans	federal student	to pay for this
		to pay for this	loans at this	program.
		program.	institution.	
2020	4.8%	88%	\$18,881	80%
2021	0.70%	81%	\$17,636	39%

¹The percentage of students who defaulted on their federal student loans is called the Cohort Default Rate (CDR). It shows the percentage of this school's students who were more than 270 days (9 months) behind on their federal student loans within three years of when the first payment was due. This is the most recent CDR reported by the U.S. Department of Education.

Student's Initials: Date:	
---------------------------	--

Initial only after you have had sufficient time to read and understand the information.





This fact sheet is filed with the Bureau for Private Postsecondary Education. Regardless of any information you may have relating to completion rates, placement rates, starting salaries, or license exam passage rates, this fact sheet contains the information as calculated pursuant to state law.

Any questions a student may have regarding this fact sheet that have not been satisfactorily answered by the institution may be directed to the Bureau for Private Postsecondary Education at 1747 N. Market Blvd, Suite 225, Sacramento, CA 95834, www.bppe.ca.gov, toll-free telephone number (888)370-7589 or by fax (916)263-1897.

Student Name – Print	
Student Signature	Date
School Official	Date



Definitions

- "Number of Students who Began the Program" means the number of students who began a program who were scheduled to complete the program within 100% of the published program length within the reporting calendar year and excludes all students who cancelled during the cancellation period.
- "Students Available for Graduation" is the number of students who began the program minus the number of students who have died, been incarcerated, or been called to active military duty.
- "Number of On-time Graduates" is the number of students who completed the program within 100% of the published program length within the reporting calendar year.
- "On-time Completion Rate" is the number of on-time graduates divided by the number of students available for graduation.
- "150% Graduates" is the number of students who completed the program within 150% of the program length (includes on-time graduates).
- "150% Completion Rate" is the number of students who completed the program in the reported calendar year within 150% of the published program length, including on-time graduates, divided by the number of students available for graduation.
- "Graduates Available for Employment" means the number of graduates minus the number of graduates unavailable for employment.
- "Graduates Unavailable for Employment" means the graduates who, after graduation,
 die, become incarcerated, are called to active military duty, are international students that
 leave the United States or do not have a visa allowing employment in the United States,
 or continuing their education in an accredited or bureau-approved postsecondary
 institution.
- "Graduates Employed in the Field" means graduates who beginning within six months after a student completes the applicable educational program are gainfully employed, whose employment has been reported, and for whom the institution has documented verification of employment. For occupations for which the state requires passing an examination available after a student completes an applicable educational program.
- "Placement Rate Employed in the Field" is calculated by dividing the number of graduates gainfully employed in the filed by the number of graduates available for employment.
- "Number of Graduates Taking Exam" is the number of graduates who took the first available exam in the reported calendar year.
- "First Available Exam Date" is the date for the first available exam after a student completed a program.





- "Passage Rate" is calculated by dividing the number of graduates who passed the exam by the number of graduates who took the reported licensing exam.
- "Number Who Passed First Available Exam" is the number of graduates who took and passed the first available licensing exam after completing the program.
- "No Salary Information Reported" is the number of graduates for whom, after making reasonable attempts, the school was not able to obtain salary information.



Student's Right To Cancel

- 1. You may cancel your contract for school, without any penalty or obligation up to and including the seventh calendar day following your first class session as described in the Notice of Cancellation form that will be given to you at the first class you attend.
 - Read the Notice of Cancellation form for an explanation of your cancellation rights and responsibilities. If you have lost your Notice of Cancellation form, ask the school for a sample copy.
- 2. After the end of the cancellation period, you also have the right to stop school at any time, and you have the right to receive a refund for the part of the course not taken. Your refund rights are described in the contract. If you have lost your contract, ask the school for a description of the refund policy
- 3. If the school closes before you graduate, you may be entitled to a refund. Contact the Bureau for Private Postsecondary Education at the address and telephone number printed below for information.
- 4. If you have any complaints, questions, or problems which you cannot work out with the school, write or call:

Bureau for Private Postsecondary Education PO Box 980818 Sacramento, CA 95798-0818 (916) 574-7774

Student's Initials:	Date:	
Initial only after you have	ve had sufficient time to re	ead and understand the information



SCHOOL PERFORMANCE FACT SHEET CALENDAR YEARS 2020 & 2021

Medical Administrative Specialist, AS – 15 Months

On-Time Completion Rates (Graduation Rates)

Includes data for the two calendar years prior to reporting.

Calendar Year	Number of Students Who Began the Program	Students Available for Graduation	Number of On-Time Graduates	On-Time Completion Rate
2020	13	13	4	31%
2021	18	18	12	67%

Student's Initials: Date:

Initial only after you have had sufficient time to read and understand the information.

Job Placement Rates

Includes data for the two calendar years prior to reporting.

Calendar Year	Number of Students Who Began Program	Number of Graduates	Graduates Available for Employment	Graduates Employed in the Field	Placement Rate % Employed in the Field
2020	13	5	6	4	67%
2021	18	12	13	7	54%

You may obtain from the institution a list of the employment positions determined to be in the field for which a student received education and training by contacting the Director of Career Services.



Gainfully Employed Categories

Includes data for the two calendar years prior to reporting.

Part-Time vs. Full-Time Employment

Calendar Year	Graduates Employed in the Field 20-29 Hours per Week	Graduates Employed in the Field at Least 30 Hours per Week	Total Graduates Employed in the Field
2020	0	4	4
2021	2	5	7

Student's Initials:	Date:

Initial only after you have had sufficient time to read and understand the information.

Single Position vs. Concurrent Aggregated Position

Calendar Year	Graduates Employed in the Field in a Single Position	Graduates Employed in the Field in Concurrent Aggregated Positions	Total Graduates Employed in the Field
2020	4	0	4
2021	7	0	7

Self-Employed / Freelance Positions

Calendar Year	Graduates Employed who are Self- Employed or Working Freelance	Total Graduate Employed in the Field
2020	0	4
2021	0	7



Institutional Employment

Calendar Year	Graduates Employed in the Field who are Employed by the Institution, an Employer Owned by the Institution, or an Employer who Shares Ownership with the Institution.	Total Graduates Employed in the Field
2020	0	4
2021	0	7

Student's Initials:	Date:			
Initial only after you have ha	d sufficient tim	e to read and ur	nderstand the	information.

License Examination Passage Rates

Includes data for the two calendar years prior to reporting. This program does not have a license examination.

Calendar Year	Number of Graduates in Calendar Year	Number of Graduates Taking Exam	Number Who Passed First Available Exam	Number Who Failed First Available Exam	Passage Rate
2020	NA	NA	NA	NA	NA
2021	NA	NA	NA	NA	NA

Licensure examination passage data is not available from the state agency administering the examination. We are unable to collect data from 0 graduates.

Initial only after you have had s	ufficient time to read and understand the information.
Student's Initials:	Date:



Salary and Wage Information

Includes data for the two calendar years prior to reporting.

Annual salary and wages reported for graduates employed in the field.

Calen	Graduat	Gradu	\$15,	\$20 ,	\$25,	\$30,	\$35,	\$40,	No
dar	es	ates	001 -	001 -	001 -	001 -	001 -	001 -	Salar
Year	Availabl	Emplo	\$20 ,	\$25,	\$30,	\$35,	\$40 ,	\$45,	y
	e for	yed in	000	000	000	000	000	000	Repor
	Employ	Field							ted
	ment								
2020	6	4	0	0	1	2	1	0	0
2021	13	7	2	0	0	4	3	4	0

A list of sources used to substantiate salary disclosures is available from the school. Please see the Director of Career Services.

Student's Initials:	Date:
Initial only after you have had so	ufficient time to read and understand the information.

Cost of Educational Program

Total charges for the program for students completing on-time in 2021: \$28,594.50. Total charges may be higher for students that do not complete on-time.

Total charges for the program for students completing on-time in 2020: \$28,051. Total charges may be higher for students that do not complete on-time.

Initial only after you hav	e had sufficient time	to read and understand	the information.
Student's Initials:	Date:		



Federal Student Loan Debt

Calendar	Most recent	The	The average	The
Year(s)	three-year	percentage of	amount of	percentage of
	cohort default	enrolled	federal student	graduates in
	rate, as	students in	loan debt of	2020/2021
	reported by the	2020/2021	2020/2021	who took out
	United State	receiving	graduates who	federal
	Department of	federal	took out	student loans
	Education ¹	student loans	federal student	to pay for this
		to pay for this	loans at this	program.
		program.	institution.	
2020	4.8%	85%	\$18,881	100%
2021	0.70%	69%	\$17,636	58%

¹The percentage of students who defaulted on their federal student loans is called the Cohort Default Rate (CDR). It shows the percentage of this school's students who were more than 270 days (9 months) behind on their federal student loans within three years of when the first payment was due. This is the most recent CDR reported by the U.S. Department of Education.

Student's Initials:	·	Date:
---------------------	---	-------

Initial only after you have had sufficient time to read and understand the information.





This fact sheet is filed with the Bureau for Private Postsecondary Education. Regardless of any information you may have relating to completion rates, placement rates, starting salaries, or license exam passage rates, this fact sheet contains the information as calculated pursuant to state law.

Any questions a student may have regarding this fact sheet that have not been satisfactorily answered by the institution may be directed to the Bureau for Private Postsecondary Education at 1747 N. Market Blvd, Suite 225, Sacramento, CA 95834, www.bppe.ca.gov, toll-free telephone number (888)370-7589 or by fax (916)263-1897.

Student Name – Print	
Student Signature	Date
School Official	Date



Definitions

- "Number of Students who Began the Program" means the number of students who began a program who were scheduled to complete the program within 100% of the published program length within the reporting calendar year and excludes all students who cancelled during the cancellation period.
- "Students Available for Graduation" is the number of students who began the program minus the number of students who have died, been incarcerated, or been called to active military duty.
- "Number of On-time Graduates" is the number of students who completed the program within 100% of the published program length within the reporting calendar year.
- "On-time Completion Rate" is the number of on-time graduates divided by the number of students available for graduation.
- "150% Graduates" is the number of students who completed the program within 150% of the program length (includes on-time graduates).
- "150% Completion Rate" is the number of students who completed the program in the reported calendar year within 150% of the published program length, including on-time graduates, divided by the number of students available for graduation.
- "Graduates Available for Employment" means the number of graduates minus the number of graduates unavailable for employment.
- "Graduates Unavailable for Employment" means the graduates who, after graduation, die, become incarcerated, are called to active military duty, are international students that leave the United States or do not have a visa allowing employment in the United States, or continuing their education in an accredited or bureau-approved postsecondary institution.
- "Graduates Employed in the Field" means graduates who beginning within six months after a student completes the applicable educational program are gainfully employed, whose employment has been reported, and for whom the institution has documented verification of employment. For occupations for which the state requires passing an examination available after a student completes an applicable educational program.
- "Placement Rate Employed in the Field" is calculated by dividing the number of graduates gainfully employed in the filed by the number of graduates available for employment.
- "Number of Graduates Taking Exam" is the number of graduates who took the first available exam in the reported calendar year.





- "First Available Exam Date" is the date for the first available exam after a student completed a program.
- "Passage Rate" is calculated by dividing the number of graduates who passed the exam by the number of graduates who took the reported licensing exam.
- "Number Who Passed First Available Exam" is the number of graduates who took and passed the first available licensing exam after completing the program.
- "No Salary Information Reported" is the number of graduates for whom, after making reasonable attempts, the school was not able to obtain salary information.



Student's Right To Cancel

1. You may cancel your contract for school, without any penalty or obligation up to and including the seventh calendar day following your first class session as described in the Notice of Cancellation form that will be given to you at the first class you attend.

Read the Notice of Cancellation form for an explanation of your cancellation rights and responsibilities. If you have lost your Notice of Cancellation form, ask the school for a sample copy.

- 2. After the end of the cancellation period, you also have the right to stop school at any time, and you have the right to receive a refund for the part of the course not taken. Your refund rights are described in the contract. If you have lost your contract, ask the school for a description of the refund policy
- 3. If the school closes before you graduate, you may be entitled to a refund. Contact the Bureau for Private Postsecondary Education at the address and telephone number printed below for information.
- 4. If you have any complaints, questions, or problems which you cannot work out with the school, write or call:

Bureau for Private Postsecondary Education PO Box 980818 Sacramento, CA 95798-0818 (916) 574-7774

Student's Initials: _	Date: _			
Initial only after yo	u have had sufficient ti	me to read and	understand the	information.



SCHOOL PERFORMANCE FACT SHEET CALENDAR YEARS 2020 & 2021

Medical Administrative Specialist Hybrid, AS – 15 months

On-Time Completion Rates (Graduation Rates)

Includes data for the two calendar years prior to reporting.

Calendar Year	Number of Students Who Began the Program	Students Available for Graduation	Number of On-Time Graduates	On-Time Completion Rate
2020	*	*	*	*
2021	*	*	*	*

Student's Initials: Date:

Initial only after you have had sufficient time to read and understand the information.

Job Placement Rates

Includes data for the two calendar years prior to reporting.

Calendar	Number	Number of	Graduates	Graduates	Placement
Year	of	Graduates	Available for	Employed	Rate %
	Students		Employment	in the Field	Employed
	Who				in the Field
	Began				
	Program				
2020	*	*	*	*	*
2021	*	*	*	*	*

You may obtain from the institution a list of the employment positions determined to be in the field for which a student received education and training by contacting the Director of Career Services.



Gainfully Employed Categories

Includes data for the two calendar years prior to reporting.

Part-Time vs. Full-Time Employment

Calendar Year	Graduates Employed in the Field 20-29 Hours per Week	Graduates Employed in the Field at Least 30 Hours per Week	Total Graduates Employed in the Field
2020	*	*	*
2021	*	*	*

Student's Initials:	Date:
Initial only after you have had s	ufficient time to read and understand the information.

Single Position vs. Concurrent Aggregated Position

Calendar Year	Graduates Employed in the Field in a Single Position	Graduates Employed in the Field in Concurrent Aggregated Positions	Total Graduates Employed in the Field
2020	*	*	*
2021	*	*	*

Self-Employed / Freelance Positions

Calendar	Graduates Employed who are Self-	Total Graduate
Year	Employed or Working Freelance	Employed in the Field
2020	*	*
2021	*	*



Institutional Employment

Calendar Year	Graduates Employed in the Field who are Employed by the Institution, an Employer Owned by the Institution, or an Employer	Total Graduates Employed in the Field
	who Shares Ownership with the Institution.	
2020	*	*
2021	*	*

Student's Initials:	Date:
Initial only after you have had s	ufficient time to read and understand the information.

License Examination Passage Rates

Includes data for the two calendar years prior to reporting. This program does not have a license examination.

Calendar Year	Number of Graduates in Calendar Year	Number of Graduates Taking Exam	Number Who Passed First Available Exam	Number Who Failed First Available Exam	Passage Rate
2020	NA	NA	NA	NA	NA
2021	NA	NA	NA	NA	NA

Licensure examination passage data is not available from the state agency administering the examination. We are unable to collect data from 0 graduates.

Student's Initials: Date:



Salary and Wage Information

Includes data for the two calendar years prior to reporting.

Annual salary and wages reported for graduates employed in the field.

Calend ar Year	Graduates Available for Employme nt	Graduat es Employe d in Field	\$35,00 1 - \$40,00 0	\$40,00 1 - \$45,00 0	\$45,00 1 - \$50,00 0	\$50,00 1 - \$55,00 0	No Salary Reporte d
2020	*	*	*	*	*	*	*
2021	*	*	*	*	*	*	*

A list of sources used to substantiate salary disclosures is available from the school. Please see the Director of Career Services.

Student's Initials: ______ Date: _____

Initial only after you have had sufficient time to read and understand the information.

Cost of Educational Program

Total charges for the program for students completing on-time in 2021: \$28,594.50. Total charges may be higher for students that do not complete on-time.

Total charges for the program for students completing on-time in 2020: \$28,051. Total charges may be higher for students that do not complete on-time.



Federal Student Loan Debt

Calendar	Most recent	The	The average	The
Year(s)	three-year	percentage of	amount of	percentage of
	cohort default	enrolled	federal student	graduates in
	rate, as	students in	loan debt of	2020/2021
	reported by the	2020/2021	2020/2021	who took out
	United State	receiving	graduates who	federal
	Department of	federal	took out	student loans
	Education ¹	student loans	federal student	to pay for this
		to pay for this	loans at this	program.
		program.	institution.	
2020	4.8%	*	\$18,881	*
2021	0.70%	*	\$17,636	*

¹The percentage of students who defaulted on their federal student loans is called the Cohort Default Rate (CDR). It shows the percentage of this school's students who were more than 270 days (9 months) behind on their federal student loans within three years of when the first payment was due. This is the most recent CDR reported by the U.S. Department of Education.

Student's Initials: Date	:
--------------------------	----------

Initial only after you have had sufficient time to read and understand the information.





This fact sheet is filed with the Bureau for Private Postsecondary Education. Regardless of any information you may have relating to completion rates, placement rates, starting salaries, or license exam passage rates, this fact sheet contains the information as calculated pursuant to state law.

Any questions a student may have regarding this fact sheet that have not been satisfactorily answered by the institution may be directed to the Bureau for Private Postsecondary Education at 1747 N. Market Blvd, Suite 225, Sacramento, CA 95834, www.bppe.ca.gov, toll-free telephone number (888)370-7589 or by fax (916)263-1897.

Student Name – Print	
Student Signature	Date
School Official	Date

*This program is new. Therefore, the number of students who graduate, the number of students who are placed, or the starting salary you can earn after finishing the educational program are unknown at this time. Information regarding general salary and placement statistics may be available for government sources or from the institution, but is not equivalent to actual performance data. This program was approved by the Bureau on 3/24/2021. As of 12/1/2024, two full years of data for this program will be available.



Definitions

- "Number of Students who Began the Program" means the number of students who began a program who were scheduled to complete the program within 100% of the published program length within the reporting calendar year and excludes all students who cancelled during the cancellation period.
- "Students Available for Graduation" is the number of students who began the program minus the number of students who have died, been incarcerated, or been called to active military duty.
- "Number of On-time Graduates" is the number of students who completed the program within 100% of the published program length within the reporting calendar year.
- "On-time Completion Rate" is the number of on-time graduates divided by the number of students available for graduation.
- "150% Graduates" is the number of students who completed the program within 150% of the program length (includes on-time graduates).
- "150% Completion Rate" is the number of students who completed the program in the reported calendar year within 150% of the published program length, including on-time graduates, divided by the number of students available for graduation.
- "Graduates Available for Employment" means the number of graduates minus the number of graduates unavailable for employment.
- "Graduates Unavailable for Employment" means the graduates who, after graduation, die, become incarcerated, are called to active military duty, are international students that leave the United States or do not have a visa allowing employment in the United States, or continuing their education in an accredited or bureau-approved postsecondary institution.
- "Graduates Employed in the Field" means graduates who beginning within six months after a student completes the applicable educational program are gainfully employed, whose employment has been reported, and for whom the institution has documented verification of employment. For occupations for which the state requires passing an examination available after a student completes an applicable educational program.
- "Placement Rate Employed in the Field" is calculated by dividing the number of graduates gainfully employed in the filed by the number of graduates available for employment.
- "Number of Graduates Taking Exam" is the number of graduates who took the first available exam in the reported calendar year.
- "First Available Exam Date" is the date for the first available exam after a student completed a program.





- "Passage Rate" is calculated by dividing the number of graduates who passed the exam by the number of graduates who took the reported licensing exam.
- "Number Who Passed First Available Exam" is the number of graduates who took and passed the first available licensing exam after completing the program.
- "No Salary Information Reported" is the number of graduates for whom, after making reasonable attempts, the school was not able to obtain salary information.



Student's Right To Cancel

1. You may cancel your contract for school, without any penalty or obligation up to and including the seventh calendar day following your first class session as described in the Notice of Cancellation form that will be given to you at the first class you attend.

Read the Notice of Cancellation form for an explanation of your cancellation rights and responsibilities. If you have lost your Notice of Cancellation form, ask the school for a sample copy.

- 2. After the end of the cancellation period, you also have the right to stop school at any time, and you have the right to receive a refund for the part of the course not taken. Your refund rights are described in the contract. If you have lost your contract, ask the school for a description of the refund policy
- 3. If the school closes before you graduate, you may be entitled to a refund. Contact the Bureau for Private Postsecondary Education at the address and telephone number printed below for information.
- 4. If you have any complaints, questions, or problems which you cannot work out with the school, write or call:

Bureau for Private Postsecondary Education PO Box 980818 Sacramento, CA 95798-0818 (916) 574-7774

Student's Initials:	Date:	_
Initial only after you ha	ve had sufficient time to read a	nd understand the information



SCHOOL PERFORMANCE FACT SHEET CALENDAR YEARS 2020 & 2021

Occupational Therapy Assistant, AS – 20 Months On-Time Completion Rates (Graduation Rates)

Includes data for the two calendar years prior to reporting.

Calendar Year	Number of Students Who Began the Program	Students Available for Graduation	Number of On-Time Graduates	On-Time Completion Rate
2020	0	0	0	0

Student's Initials:	Date:
---------------------	-------

Initial only after you have had sufficient time to read and understand the information.

Job Placement Rates

Includes data for the two calendar years prior to reporting.

Calendar	Number	Number of	Graduates	Graduates	Placement
Year	of	Graduates	Available for	Employed	Rate %
	Students		Employment	in the Field	Employed
	Who				in the Field
	Began				
	Program				
2020	0	0	0	0	0
2021	0	0	0	0	0

You may obtain from the institution a list of the employment positions determined to be in the field for which a student received education and training by contacting the Director of Career Services.



Gainfully Employed Categories

Includes data for the two calendar years prior to reporting.

Part-Time vs. Full-Time Employment

Calendar Year	Graduates Employed in the Field 20-29 Hours per Week	Graduates Employed in the Field at Least 30 Hours per Week	Total Graduates Employed in the Field
2020	0	0	0
2021	0	0	0

Student's Initials:	Date:
Initial only after you have had so	ufficient time to read and understand the information.

Single Position vs. Concurrent Aggregated Position

Calendar Year	Graduates Employed in the Field in a Single Position	Graduates Employed in the Field in Concurrent Aggregated Positions	Total Graduates Employed in the Field
2020	0	0	0
2021	0	0	0

Self-Employed / Freelance Positions

Calendar Year	Graduates Employed who are Self- Employed or Working Freelance	Total Graduate Employed in the Field
2020	0	0
2021	0	0



Institutional Employment

Calendar	Graduates Employed in the Field who are	Total Graduates
Year	Employed by the Institution, an Employer	Employed in the
	Owned by the Institution, or an Employer	Field
	who Shares Ownership with the Institution.	
2020	0	0
2021	0	0

T '4' 1 1 64	 sufficient time to	 141 .	
Student's Initials:	 Date:		

License Examination Passage Rates

Includes data for the two calendar years prior to reporting. This program does not have a license examination.

Calendar Year	Number of Graduates in Calendar Year	Number of Graduates Taking Exam	Number Who Passed First Available Exam	Number Who Failed First Available Exam	Passage Rate
2020	NA	NA	NA	NA	NA
2021	NA	NA	NA	NA	NA

Licensure examination passage data is not available from the state agency administering the examination. We are unable to collect data from 0 graduates.

Initial only after you have had s	sufficient time to read and understand the information.
Student's Initials:	Date:



Salary and Wage Information

Includes data for the two calendar years prior to reporting.

Annual salary and wages reported for graduates employed in the field.

Calen dar Year	Graduat es Availabl e for Employ	Gradu ates Emplo yed in Field	\$20, 001 - \$25, 000	\$35, 001 - \$40, 000	\$40, 001 - \$45, 000	\$45, 001 - \$50, 000	\$50, 001 - \$55, 000	\$55, 001 - \$60, 000	No Salar y Repor ted
	ment	_	_	_	_	_	_	_	_
2020	0	0	0	0	0	0	0	0	0
2021	0	0	0	0	0	0	0	0	0

A list of sources used to substantia	te salary disclosures is available from the school. Plea	ise see
the Director of Career Services.		
Student's Initials:	Date:	

Initial only after you have had sufficient time to read and understand the information.

Cost of Educational Program

Total charges for the program for students completing on-time in 2021: \$49,980. Total charges may be higher for students that do not complete on-time.

Total charges for the program for students completing on-time in 2020: \$49,980. Total charges may be higher for students that do not complete on-time.

Initial only after you have had si	ufficient time to read and understand the information.
Student's Initials:	Date:

Page **4** of **9**



Federal Student Loan Debt

Calendar	Most recent	The	The average	The
Year(s)	three-year	percentage of	amount of	percentage of
	cohort default	enrolled	federal student	graduates in
	rate, as	students in	loan debt of	2020/2021
	reported by the	2020/2021	2020/2021	who took out
	United State	receiving	graduates who	federal
	Department of	federal	took out	student loans
	Education ¹	student loans	federal student	to pay for this
		to pay for this	loans at this	program.
		program.	institution.	
2020	4.8%	NA	\$18,881	NA
2021	0.70%	NA	\$17,636	NA

¹The percentage of students who defaulted on their federal student loans is called the Cohort Default Rate (CDR). It shows the percentage of this school's students who were more than 270 days (9 months) behind on their federal student loans within three years of when the first payment was due. This is the most recent CDR reported by the U.S. Department of Education.

Initial only after	you have had sufficient	ent time to read and u	inderstand the information.

Date:

Student's Initials:





This fact sheet is filed with the Bureau for Private Postsecondary Education. Regardless of any information you may have relating to completion rates, placement rates, starting salaries, or license exam passage rates, this fact sheet contains the information as calculated pursuant to state law.

Any questions a student may have regarding this fact sheet that have not been satisfactorily answered by the institution may be directed to the Bureau for Private Postsecondary Education at 1747 N. Market Blvd, Suite 225, Sacramento, CA 95834, www.bppe.ca.gov, toll-free telephone number (888)370-7589 or by fax (916)263-1897.

Student Name – Print		
Student Signature	Date	
School Official	Date	

*This program is new. Therefore, the number of students who graduate, the number of students who are placed, or the starting salary you can earn after finishing the educational program are unknown at this time. Information regarding general salary and placement statistics may be available for government sources or from the institution, but is not equivalent to actual performance data. This program was approved by the Bureau on 1/30/2020. As of 12/01/2024, two full years of data for this program will be available.



Definitions

- "Number of Students who Began the Program" means the number of students who began a program who were scheduled to complete the program within 100% of the published program length within the reporting calendar year and excludes all students who cancelled during the cancellation period.
- "Students Available for Graduation" is the number of students who began the program minus the number of students who have died, been incarcerated, or been called to active military duty.
- "Number of On-time Graduates" is the number of students who completed the program within 100% of the published program length within the reporting calendar year.
- "On-time Completion Rate" is the number of on-time graduates divided by the number of students available for graduation.
- "150% Graduates" is the number of students who completed the program within 150% of the program length (includes on-time graduates).
- "150% Completion Rate" is the number of students who completed the program in the reported calendar year within 150% of the published program length, including on-time graduates, divided by the number of students available for graduation.
- "Graduates Available for Employment" means the number of graduates minus the number of graduates unavailable for employment.
- "Graduates Unavailable for Employment" means the graduates who, after graduation,
 die, become incarcerated, are called to active military duty, are international students that
 leave the United States or do not have a visa allowing employment in the United States,
 or continuing their education in an accredited or bureau-approved postsecondary
 institution.
- "Graduates Employed in the Field" means graduates who beginning within six months after a student completes the applicable educational program are gainfully employed, whose employment has been reported, and for whom the institution has documented verification of employment. For occupations for which the state requires passing an examination available after a student completes an applicable educational program.
- "Placement Rate Employed in the Field" is calculated by dividing the number of graduates gainfully employed in the filed by the number of graduates available for employment.
- "Number of Graduates Taking Exam" is the number of graduates who took the first available exam in the reported calendar year.
- "First Available Exam Date" is the date for the first available exam after a student completed a program.





- "Passage Rate" is calculated by dividing the number of graduates who passed the exam by the number of graduates who took the reported licensing exam.
- "Number Who Passed First Available Exam" is the number of graduates who took and passed the first available licensing exam after completing the program.
- "No Salary Information Reported" is the number of graduates for whom, after making reasonable attempts, the school was not able to obtain salary information.



Student's Right To Cancel

- 1. You may cancel your contract for school, without any penalty or obligation up to and including the seventh calendar day following your first class session as described in the Notice of Cancellation form that will be given to you at the first class you attend.
 - Read the Notice of Cancellation form for an explanation of your cancellation rights and responsibilities. If you have lost your Notice of Cancellation form, ask the school for a sample copy.
- 2. After the end of the cancellation period, you also have the right to stop school at any time, and you have the right to receive a refund for the part of the course not taken. Your refund rights are described in the contract. If you have lost your contract, ask the school for a description of the refund policy
- 3. If the school closes before you graduate, you may be entitled to a refund. Contact the Bureau for Private Postsecondary Education at the address and telephone number printed below for information.
- 4. If you have any complaints, questions, or problems which you cannot work out with the school, write or call:

Bureau for Private Postsecondary Education PO Box 980818 Sacramento, CA 95798-0818 (916) 574-7774

Student's Initials:	Date:	
Initial only after you hav	e had sufficient time to re	ead and understand the information



SCHOOL PERFORMANCE FACT SHEET CALENDAR YEARS 2020 & 2021

Pharmacy Technician, AS – 15 Months

On-Time Completion Rates (Graduation Rates)

Includes data for the two calendar years prior to reporting.

Calendar Year	Number of Students Who Began the Program	Students Available for Graduation	Number of On-Time Graduates	On-Time Completion Rate
2020	9	9	3	33%
2021	0	0	0	0%

Student's Initials:	Date:
---------------------	-------

Initial only after you have had sufficient time to read and understand the information.

Job Placement Rates

Includes data for the two calendar years prior to reporting.

Calendar	Number	Number of	Graduates	Graduates	Placement
Year	of	Graduates	Available for	Employed	Rate %
	Students		Employment	in the Field	Employed
	Who				in the Field
	Began				
	Program				
2020	9	5	4	4	100%
2021	0	0	0	0	0%

You may obtain from the institution a list of the employment positions determined to be in the field for which a student received education and training by contacting the Director of Career Services.



Gainfully Employed Categories

Includes data for the two calendar years prior to reporting.

Part-Time vs. Full-Time Employment

Calendar Year	Graduates Employed in the Field 20-29 Hours per Week	Graduates Employed in the Field at Least 30 Hours per Week	Total Graduates Employed in the Field
2020	2	2	4
2021	0	0	0

Student's Initials:	Date:

Initial only after you have had sufficient time to read and understand the information.

Single Position vs. Concurrent Aggregated Position

Calendar Year	Graduates Employed in the Field in a Single Position	Graduates Employed in the Field in Concurrent Aggregated Positions	Total Graduates Employed in the Field
2020	4	0	4
2021	0	0	0

Self-Employed / Freelance Positions

Calendar Year	Graduates Employed who are Self- Employed or Working Freelance	Total Graduate Employed in the Field
2020	0	4
2021		0



Institutional Employment

Calendar Year	Graduates Employed in the Field who are Employed by the Institution, an Employer Owned by the Institution, or an Employer who Shares Ownership with the Institution.	Total Graduates Employed in the Field
2020	0	4
2021	0	0

Student's Initials:		Date:	_	
Initial only after y	you have had s	ufficient time to rea	d and understand	the information.

License Examination Passage Rates

Includes data for the two calendar years prior to reporting.

Calendar Year	Number of Graduates in Calendar Year	Number of Graduates Taking Exam	Number Who Passed First Available Exam	Number Who Failed First Available Exam	Passage Rate
2020	6	6	6	0	100%
2021	0	0	0	0	0%

Licensure examination passage data is not available from the state agency administering the examination. We are unable to collect data from # graduates.

tudent's Initials: Date:

Initial only after you have had sufficient time to read and understand the information.



Salary and Wage Information

Includes data for the two calendar years prior to reporting.

Annual salary and wages reported for graduates employed in the field.

Calen	Graduat	Gradu	\$10 ,	\$25,	\$30,	\$45,	\$50 ,	\$55,	No
dar	es	ates	001 -	001 -	001 -	001 -	001 -	001 -	Salar
Year	Availabl	Emplo	\$15 ,	\$30,	\$35,	\$50 ,	\$55 ,	\$60,	y
	e for	yed in	000	000	000	000	000	000	Repor
	Employ	Field							ted
	ment								
2020	4	4	2	1	1	0	0	0	0
2021	0	0	0	0	0	0	0	0	0

A list of sources used to substantiate salary disclosures is available from the school. Please see the Director of Career Services.

Student's Initials:	Date:
Initial only after you have had s	sufficient time to read and understand the information.

Cost of Educational Program

Total charges for the program for students completing on-time in 2021: NA. Total charges may be higher for students that do not complete on-time.

Total charges for the program for students completing on-time in 2020: \$28,052. Total charges may be higher for students that do not complete on-time.

Student's Initials:	Date:
Initial only after you have had s	ufficient time to read and understand the information.



Federal Student Loan Debt

Calendar	Most recent	The	The average	The
Year(s)	three-year	percentage of	amount of	percentage of
	cohort default	enrolled	federal student	graduates in
	rate, as	students in	loan debt of	2020/2021
	reported by the	2020/2021	2020/2021	who took out
	United State	receiving	graduates who	federal
	Department of	federal	took out	student loans
	Education ¹	student loans	federal student	to pay for this
		to pay for this	loans at this	program.
		program.	institution.	
2020	4.8%	89%	\$18,881	80%
2021	0.70%	NA	\$17,636	NA

¹The percentage of students who defaulted on their federal student loans is called the Cohort Default Rate (CDR). It shows the percentage of this school's students who were more than 270 days (9 months) behind on their federal student loans within three years of when the first payment was due. This is the most recent CDR reported by the U.S. Department of Education.

Initial a	only after s	vou have had	sufficient tin	ne to read and	understand	the information.
IIII CICIL (mily with	you mare muu	Sufficient till	ic to i caa aiia	unaci stana	the minute mution.

Student's Initials: _____ Date: ____





This fact sheet is filed with the Bureau for Private Postsecondary Education. Regardless of any information you may have relating to completion rates, placement rates, starting salaries, or license exam passage rates, this fact sheet contains the information as calculated pursuant to state law.

Any questions a student may have regarding this fact sheet that have not been satisfactorily answered by the institution may be directed to the Bureau for Private Postsecondary Education at 1747 N. Market Blvd, Suite 225, Sacramento, CA 95834, www.bppe.ca.gov, toll-free telephone number (888)370-7589 or by fax (916)263-1897.

Student Name – Print	-
Student Signature	Date
School Official	- Date



Definitions

- "Number of Students who Began the Program" means the number of students who began a program who were scheduled to complete the program within 100% of the published program length within the reporting calendar year and excludes all students who cancelled during the cancellation period.
- "Students Available for Graduation" is the number of students who began the program minus the number of students who have died, been incarcerated, or been called to active military duty.
- "Number of On-time Graduates" is the number of students who completed the program within 100% of the published program length within the reporting calendar year.
- "On-time Completion Rate" is the number of on-time graduates divided by the number of students available for graduation.
- "150% Graduates" is the number of students who completed the program within 150% of the program length (includes on-time graduates).
- "150% Completion Rate" is the number of students who completed the program in the reported calendar year within 150% of the published program length, including on-time graduates, divided by the number of students available for graduation.
- "Graduates Available for Employment" means the number of graduates minus the number of graduates unavailable for employment.
- "Graduates Unavailable for Employment" means the graduates who, after graduation,
 die, become incarcerated, are called to active military duty, are international students that
 leave the United States or do not have a visa allowing employment in the United States,
 or continuing their education in an accredited or bureau-approved postsecondary
 institution.
- "Graduates Employed in the Field" means graduates who beginning within six months after a student completes the applicable educational program are gainfully employed, whose employment has been reported, and for whom the institution has documented verification of employment. For occupations for which the state requires passing an examination available after a student completes an applicable educational program.
- "Placement Rate Employed in the Field" is calculated by dividing the number of graduates gainfully employed in the filed by the number of graduates available for employment.
- "Number of Graduates Taking Exam" is the number of graduates who took the first available exam in the reported calendar year.
- "First Available Exam Date" is the date for the first available exam after a student completed a program.
- "Passage Rate" is calculated by dividing the number of graduates who passed the exam by the number of graduates who took the reported licensing exam.



Platt College 1551 South Douglass Rd, Anaheim CA 92806 714-333-9606 • <u>www.plattcollege.edu</u>

- "Number Who Passed First Available Exam" is the number of graduates who took and passed the first available licensing exam after completing the program.
- "No Salary Information Reported" is the number of graduates for whom, after making reasonable attempts, the school was not able to obtain salary information.



Student's Right To Cancel

1. You may cancel your contract for school, without any penalty or obligation up to and including the seventh calendar day following your first class session as described in the Notice of Cancellation form that will be given to you at the first class you attend.

Read the Notice of Cancellation form for an explanation of your cancellation rights and responsibilities. If you have lost your Notice of Cancellation form, ask the school for a sample copy.

- 2. After the end of the cancellation period, you also have the right to stop school at any time, and you have the right to receive a refund for the part of the course not taken. Your refund rights are described in the contract. If you have lost your contract, ask the school for a description of the refund policy
- 3. If the school closes before you graduate, you may be entitled to a refund. Contact the Bureau for Private Postsecondary Education at the address and telephone number printed below for information.
- 4. If you have any complaints, questions, or problems which you cannot work out with the school, write or call:

Bureau for Private Postsecondary Education PO Box 980818 Sacramento, CA 95798-0818 (916) 574-7774

Student's Initials:	Date:	
Initial only after you hav	ve had sufficient time to read	d and understand the information



SCHOOL PERFORMANCE FACT SHEET CALENDAR YEARS 2020 & 2021

Vocational Nursing, AS – 17 Months

On-Time Completion Rates (Graduation Rates)

Includes data for the two calendar years prior to reporting.

Calendar Year	Number of Students Who Began the Program	Students Available for Graduation	Number of On-Time Graduates	On-Time Completion Rate
2020	0	0	0	0
2021	0	0	0	0

Student's Initials:	Date:
---------------------	-------

Initial only after you have had sufficient time to read and understand the information.

Job Placement Rates

Includes data for the two calendar years prior to reporting.

Calendar Year	Number of Students Who Began Program	Number of Graduates	Graduates Available for Employment	Graduates Employed in the Field	Placement Rate % Employed in the Field
2020	0	0	0	0	0
2021	0	0	0	0	0

You may obtain from the institution a list of the employment positions determined to be in the field for which a student received education and training by contacting the Director of Career Services.



Gainfully Employed Categories

Includes data for the two calendar years prior to reporting.

Part-Time vs. Full-Time Employment

Calendar Year	Graduates Employed in the Field 20-29 Hours per Week	Graduates Employed in the Field at Least 30 Hours per Week	Total Graduates Employed in the Field
2020	0	0	0
2021	0	0	0

Student's Initials:	Date:
Initial only after you have had so	ufficient time to read and understand the information.

Calendar Year	Graduates Employed in the Field in a Single Position	Graduates Employed in the Field in Concurrent Aggregated Positions	Total Graduates Employed in the Field
2020	0	0	0
2021	0	0	0

Single Position vs. Concurrent Aggregated Position

Self-Employed / Freelance Positions

Calendar Year	Graduates Employed who are Self- Employed or Working Freelance	Total Graduate Employed in the Field
2020	0	0
2021	0	0



Institutional Employment

Calendar Year	Graduates Employed in the Field who are Employed by the Institution, an Employer Owned by the Institution, or an Employer who Shares Ownership with the Institution.	Total Graduates Employed in the Field
2020	0	0
2021	0	0

Student's Initials:		Date:	_	
Initial only after y	you have had s	ufficient time to rea	d and understand	the information.

License Examination Passage Rates

Includes data for the two calendar years prior to reporting. This program does not have a license examination.

Calendar Year	Number of Graduates in Calendar Year	Number of Graduates Taking Exam	Number Who Passed First Available Exam	Number Who Failed First Available Exam	Passage Rate
2020	NA	NA	NA	NA	NA
2021	NA	NA	NA	NA	NA

Licensure examination passage data is not available from the state agency administering the examination. We are unable to collect data from 0 graduates.

Student's Initials: _		Date:		-		
Initial only after y	ou have had s	ufficiei	it time to read	and unders	tand the info	ormation.



Salary and Wage Information

Includes data for the two calendar years prior to reporting.

Annual salary and wages reported for graduates employed in the field.

Calen dar Year	Graduat es Availabl e for Employ ment	Gradu ates Emplo yed in Field	\$20, 001 - \$25, 000	\$35, 001 - \$40, 000	\$40, 001 - \$45, 000	\$45, 001 - \$50, 000	\$50, 001 - \$55, 000	\$55, 001 - \$60, 000	No Salar y Repor ted
2020	0	0	0	0	0	0	0	0	0
2021	0	0	0	0	0	0	0	0	0

A list of sources used to substantia	te salary disclosures is available from the school. Please see
the Director of Career Services.	
Student's Initials:	Date:

Initial only after you have had sufficient time to read and understand the information.

Cost of Educational Program

Total charges for the program for students completing on-time in 2021: \$33,567. Total charges may be higher for students that do not complete on-time.

Total charges for the program for students completing on-time in 2020: \$32,950. Total charges may be higher for students that do not complete on-time.

Student's Initials:	Date:	

Initial only after you have had sufficient time to read and understand the information.



Federal Student Loan Debt

Calendar Year(s)	Most recent three-year cohort default rate, as reported by the United State Department of Education ¹	The percentage of enrolled students in 2020/2021 receiving federal student loans to pay for this program.	The average amount of federal student loan debt of 2020/2021 graduates who took out federal student loans at this institution.	The percentage of graduates in 2020/2021 who took out federal student loans to pay for this program.
2020	4.8%	NA	\$18,881	NA
2021	0.70%	NA	\$17,636	NA

¹The percentage of students who defaulted on their federal student loans is called the Cohort Default Rate (CDR). It shows the percentage of this school's students who were more than 270 days (9 months) behind on their federal student loans within three years of when the first payment was due. This is the most recent CDR reported by the U.S. Department of Education.

Student's Initials: ______ Date: ______

Initial only after you have had sufficient time to read and understand the information.





This fact sheet is filed with the Bureau for Private Postsecondary Education. Regardless of any information you may have relating to completion rates, placement rates, starting salaries, or license exam passage rates, this fact sheet contains the information as calculated pursuant to state law.

Any questions a student may have regarding this fact sheet that have not been satisfactorily answered by the institution may be directed to the Bureau for Private Postsecondary Education at 1747 N. Market Blvd, Suite 225, Sacramento, CA 95834, www.bppe.ca.gov, toll-free telephone number (888)370-7589 or by fax (916)263-1897.

Student Name – Print		
Student Signature	Date	
School Official	Date	



Definitions

- "Number of Students who Began the Program" means the number of students who began a program who were scheduled to complete the program within 100% of the published program length within the reporting calendar year and excludes all students who cancelled during the cancellation period.
- "Students Available for Graduation" is the number of students who began the program minus the number of students who have died, been incarcerated, or been called to active military duty.
- "Number of On-time Graduates" is the number of students who completed the program within 100% of the published program length within the reporting calendar year.
- "On-time Completion Rate" is the number of on-time graduates divided by the number of students available for graduation.
- "150% Graduates" is the number of students who completed the program within 150% of the program length (includes on-time graduates).
- "150% Completion Rate" is the number of students who completed the program in the reported calendar year within 150% of the published program length, including on-time graduates, divided by the number of students available for graduation.
- "Graduates Available for Employment" means the number of graduates minus the number of graduates unavailable for employment.
- "Graduates Unavailable for Employment" means the graduates who, after graduation,
 die, become incarcerated, are called to active military duty, are international students that
 leave the United States or do not have a visa allowing employment in the United States,
 or continuing their education in an accredited or bureau-approved postsecondary
 institution.
- "Graduates Employed in the Field" means graduates who beginning within six months after a student completes the applicable educational program are gainfully employed, whose employment has been reported, and for whom the institution has documented verification of employment. For occupations for which the state requires passing an examination available after a student completes an applicable educational program.
- "Placement Rate Employed in the Field" is calculated by dividing the number of graduates gainfully employed in the filed by the number of graduates available for employment.
- "Number of Graduates Taking Exam" is the number of graduates who took the first available exam in the reported calendar year.
- "First Available Exam Date" is the date for the first available exam after a student completed a program.
- "Passage Rate" is calculated by dividing the number of graduates who passed the exam by the number of graduates who took the reported licensing exam.





- "Number Who Passed First Available Exam" is the number of graduates who took and passed the first available licensing exam after completing the program.
- "No Salary Information Reported" is the number of graduates for whom, after making reasonable attempts, the school was not able to obtain salary information.



Student's Right To Cancel

1. You may cancel your contract for school, without any penalty or obligation up to and including the seventh calendar day following your first class session as described in the Notice of Cancellation form that will be given to you at the first class you attend.

Read the Notice of Cancellation form for an explanation of your cancellation rights and responsibilities. If you have lost your Notice of Cancellation form, ask the school for a sample copy.

- 2. After the end of the cancellation period, you also have the right to stop school at any time, and you have the right to receive a refund for the part of the course not taken. Your refund rights are described in the contract. If you have lost your contract, ask the school for a description of the refund policy
- 3. If the school closes before you graduate, you may be entitled to a refund. Contact the Bureau for Private Postsecondary Education at the address and telephone number printed below for information.
- 4. If you have any complaints, questions, or problems which you cannot work out with the school, write or call:

Bureau for Private Postsecondary Education PO Box 980818 Sacramento, CA 95798-0818 (916) 574-7774

Student's Initials:	Date	:		
Initial only after	you have had sufficient	time to read and	understand tl	ne information.



SCHOOL PERFORMANCE FACT SHEET CALENDAR YEARS 2020 & 2021

Vocational Nursing, Diploma – 14 Months

On-Time Completion Rates (Graduation Rates)

Includes data for the two calendar years prior to reporting.

Calendar Year	Number of Students Who Began the Program	Students Available for Graduation	Number of On-Time Graduates	On-Time Completion Rate
2020	0	0	0	0
2021	0	0	0	0

Student's Initials:	Date:
---------------------	-------

Initial only after you have had sufficient time to read and understand the information.

Job Placement Rates

Includes data for the two calendar years prior to reporting.

Calendar	Number	Number of	Graduates	Graduates	Placement
Year	of	Graduates	Available for	Employed	Rate %
	Students		Employment	in the Field	Employed
	Who				in the Field
	Began				
	Program				
2020	0	0	0	0	0
2021	0	0	0	0	0

You may obtain from the institution a list of the employment positions determined to be in the field for which a student received education and training by contacting the Director of Career Services.



Gainfully Employed Categories

Includes data for the two calendar years prior to reporting.

Part-Time vs. Full-Time Employment

Calendar Year	Graduates Employed in the Field 20-29 Hours per Week	Graduates Employed in the Field at Least 30 Hours per Week	Total Graduates Employed in the Field
2020	0	0	0
2021	0	0	0

Student's Initials:	Date:	
Initial only after yo	ou have had sufficient time to r	ead and understand the information.

Single Position vs. Concurrent Aggregated Position

Calendar Year	Graduates Employed in the Field in a Single Position	Graduates Employed in the Field in Concurrent Aggregated Positions	Total Graduates Employed in the Field
2020	0	0	0
2021	0	0	0

Self-Employed / Freelance Positions

Calendar Year	Graduates Employed who are Self- Employed or Working Freelance	Total Graduate Employed in the Field
2020	0	0
2021	0	0



Institutional Employment

Calendar Year	Graduates Employed in the Field who are Employed by the Institution, an Employer Owned by the Institution, or an Employer who Shares Ownership with the Institution.	Total Graduates Employed in the Field
2020	0	0
2021	0	0

Student's Initials:	Date:
Initial only after you have had s	ufficient time to read and understand the information.

License Examination Passage Rates

Includes data for the two calendar years prior to reporting. This program does not have a license examination.

Calendar Year	Number of Graduates in Calendar Year	Number of Graduates Taking Exam	Number Who Passed First Available Exam	Number Who Failed First Available Exam	Passage Rate
2020	NA	NA	NA	NA	NA
2021	NA	NA	NA	NA	NA

Licensure examination passage data is not available from the state agency administering the examination. We are unable to collect data from 0 graduates.

Student's Initials:	Date:				
Initial only after you have had sufficient time to read and understand the information.					



Salary and Wage Information

Includes data for the two calendar years prior to reporting.

Annual salary and wages reported for graduates employed in the field.

Calen	Graduat	Gradu	\$20,	\$35,	\$40,	\$45,	\$50 ,	\$55,	No
dar	es	ates	001 -	001 -	001 -	001 -	001 -	001 -	Salar
Year	Availabl	Emplo	\$25 ,	\$40 ,	\$45,	\$50 ,	\$55 ,	\$60 ,	\mathbf{y}
	e for	yed in	000	000	000	000	000	000	Repor
	Employ	Field							ted
	ment								
2020	0	0	0	0	0	0	0	0	0
2021	0	0	0	0	0	0	0	0	0

A list of sources used to substantiate salary disclosures is available from the school. Please see the Director of Career Services.

Student's Initials:		Date:				
Initial only after	vou have had	sufficient time	to read and	understand	the information.	

Cost of Educational Program

Total charges for the program for students completing on-time in 2021: \$30,513. Total charges may be higher for students that do not complete on-time.

Total charges for the program for students completing on-time in 2020: \$29,950. Total charges may be higher for students that do not complete on-time.

may be higher for	students that do	not coi	mplete on-time	e.		
Student's Initials:		Date:		_		

Initial only after you have had sufficient time to read and understand the information.



Federal Student Loan Debt

Calendar	Most recent	The	The average	The
Year(s)	three-year	percentage of	amount of	percentage of
	cohort default	enrolled	federal student	graduates in
	rate, as	students in	loan debt of	2020/2021
	reported by the	2020/2021	2020/2021	who took out
	United State	receiving	graduates who	federal
	Department of	federal	took out	student loans
	Education ¹	student loans	federal student	to pay for this
		to pay for this	loans at this	program.
		program.	institution.	
	I.			
2020	4.8%	NA	\$18,881	NA

¹The percentage of students who defaulted on their federal student loans is called the Cohort Default Rate (CDR). It shows the percentage of this school's students who were more than 270 days (9 months) behind on their federal student loans within three years of when the first payment was due. This is the most recent CDR reported by the U.S. Department of Education.

	Student's Initials:	Date:	
--	---------------------	-------	--

Initial only after you have had sufficient time to read and understand the information.





This fact sheet is filed with the Bureau for Private Postsecondary Education. Regardless of any information you may have relating to completion rates, placement rates, starting salaries, or license exam passage rates, this fact sheet contains the information as calculated pursuant to state law.

Any questions a student may have regarding this fact sheet that have not been satisfactorily answered by the institution may be directed to the Bureau for Private Postsecondary Education at 1747 N. Market Blvd, Suite 225, Sacramento, CA 95834, www.bppe.ca.gov, toll-free telephone number (888)370-7589 or by fax (916)263-1897.

Student Name – Print	-
Student Signature	Date
School Official	Date



Definitions

- "Number of Students who Began the Program" means the number of students who began a program who were scheduled to complete the program within 100% of the published program length within the reporting calendar year and excludes all students who cancelled during the cancellation period.
- "Students Available for Graduation" is the number of students who began the program minus the number of students who have died, been incarcerated, or been called to active military duty.
- "Number of On-time Graduates" is the number of students who completed the program within 100% of the published program length within the reporting calendar year.
- "On-time Completion Rate" is the number of on-time graduates divided by the number of students available for graduation.
- "150% Graduates" is the number of students who completed the program within 150% of the program length (includes on-time graduates).
- "150% Completion Rate" is the number of students who completed the program in the reported calendar year within 150% of the published program length, including on-time graduates, divided by the number of students available for graduation.
- "Graduates Available for Employment" means the number of graduates minus the number of graduates unavailable for employment.
- "Graduates Unavailable for Employment" means the graduates who, after graduation,
 die, become incarcerated, are called to active military duty, are international students that
 leave the United States or do not have a visa allowing employment in the United States,
 or continuing their education in an accredited or bureau-approved postsecondary
 institution.
- "Graduates Employed in the Field" means graduates who beginning within six months after a student completes the applicable educational program are gainfully employed, whose employment has been reported, and for whom the institution has documented verification of employment. For occupations for which the state requires passing an examination available after a student completes an applicable educational program.
- "Placement Rate Employed in the Field" is calculated by dividing the number of graduates gainfully employed in the filed by the number of graduates available for employment.
- "Number of Graduates Taking Exam" is the number of graduates who took the first available exam in the reported calendar year.
- "First Available Exam Date" is the date for the first available exam after a student completed a program.





- "Passage Rate" is calculated by dividing the number of graduates who passed the exam by the number of graduates who took the reported licensing exam.
- "Number Who Passed First Available Exam" is the number of graduates who took and passed the first available licensing exam after completing the program.
- "No Salary Information Reported" is the number of graduates for whom, after making reasonable attempts, the school was not able to obtain salary information.



Student's Right To Cancel

- 1. You may cancel your contract for school, without any penalty or obligation up to and including the seventh calendar day following your first class session as described in the Notice of Cancellation form that will be given to you at the first class you attend.
 - Read the Notice of Cancellation form for an explanation of your cancellation rights and responsibilities. If you have lost your Notice of Cancellation form, ask the school for a sample copy.
- 2. After the end of the cancellation period, you also have the right to stop school at any time, and you have the right to receive a refund for the part of the course not taken. Your refund rights are described in the contract. If you have lost your contract, ask the school for a description of the refund policy
- 3. If the school closes before you graduate, you may be entitled to a refund. Contact the Bureau for Private Postsecondary Education at the address and telephone number printed below for information.
- 4. If you have any complaints, questions, or problems which you cannot work out with the school, write or call:

Bureau for Private Postsecondary Education PO Box 980818 Sacramento, CA 95798-0818 (916) 574-7774

Student's Initials:	Date	<u> </u>		
Initial only after yo	ou have had sufficient	time to read and	understand tl	he information



SCHOOL PERFORMANCE FACT SHEET CALENDAR YEARS 2020 & 2021

Veterinary Technology, AS – 19 Months

On-Time Completion Rates (Graduation Rates)

Includes data for the two calendar years prior to reporting.

Calendar Year	Number of Students Who Began the Program	Students Available for Graduation	Number of On-Time Graduates	On-Time Completion Rate
2020	67	66	34	52%

Student's Initials:	Date:

Initial only after you have had sufficient time to read and understand the information.

Students Completing Within 150% of the Published Program Length

Calendar Year	Number of Students Who Began the Program	Students Available for Graduation	150% Graduates	150% Completion Rate
2018	50	50	30	60%
2019	65	65	43	66%
2020	67	66	38	58%
2021	130	130	69	53%

Student's Initials:	Date:	

Initial only after you have had sufficient time to read and understand the information.



Job Placement Rates

Includes data for the two calendar years prior to reporting.

Calendar Year	Number of Students Who Began Program	Number of Graduates	Graduates Available for Employment	Graduates Employed in the Field	Placement Rate % Employed in the Field
2020	67	38	40	32	80%
2021	130	69	40	34	85%

You may obtain from the institution a list of the employment positions determined to be in the field for which a student received education and training by contacting the Director of Career Services.

Gainfully Employed Categories

Includes data for the two calendar years prior to reporting.

Part-Time vs. Full-Time Employment

Calendar Year	Graduates Employed in the Field 20-29 Hours per Week	Graduates Employed in the Field at Least 30 Hours per Week	Total Graduates Employed in the Field
2020	8	24	32
2021	4	30	34

Student's Initials:	Date:	
Initial only after you ha	ve had sufficient time to	read and understand the information.



Single Position vs. Concurrent Aggregated Position

Calendar Year	Graduates Employed in the Field in a Single Position	Graduates Employed in the Field in Concurrent Aggregated Positions	Total Graduates Employed in the Field
2020	32	0	32
2021	34	0	34

Self-Employed / Freelance Positions

Calendar Year	Graduates Employed who are Self- Employed or Working Freelance	Total Graduate Employed in the Field
2020	0	32
2021	0	34

Institutional Employment

Calendar	Graduates Employed in the Field who are	Total Graduates
Year	Employed by the Institution, an Employer	Employed in the
	Owned by the Institution, or an Employer	Field
	who Shares Ownership with the Institution.	
2020	0	32
2021	0	34

Student's Initials:	Date:	
Initial only after you ha	ive had sufficient time	e to read and understand the information.



License Examination Passage Rates

Includes data for the two calendar years prior to reporting. This program does not have a license examination.

Calendar Year	Number of Graduates in Calendar Year	Number of Graduates Taking Exam	Number Who Passed First Available Exam	Number Who Failed First Available Exam	Passage Rate
2020	NA	NA	NA	NA	NA
2021	NA	NA	NA	NA	NA

Licensure examination passage data is not available from the state agency administering the examination. We are unable to collect data from 0 graduates.

Student's Initials:	Date:
Initial only after you have had s	ufficient time to read and understand the information.



Salary and Wage Information

Includes data for the two calendar years prior to reporting.

Annual salary and wages reported for graduates employed in the field.

Cale	Gradu	Grad	\$10 ,	\$15,	\$20,	\$25,	\$30,	\$35,	\$40,	\$45,	No
ndar	ates	uates	001	001	001	001	001	001	001	001	Sala
Year	Availa	Empl	-	-	-	-	-	-	-	-	ry
	ble for	oyed	\$15,	\$20 ,	\$25 ,	\$30,	\$35,	\$40 ,	\$45,	\$50 ,	Rep
	Emplo	in	000	000	000	000	000	000	000	000	orte
	yment	Field									d
2020	40	32	3	5	0	15	7	1	1	0	0
2021	40	34	0	3	0	0	11	13	5	1	1

A list of sources used to substantiate salary disclosures is available from the school. Please see the Director of Career Services.

Student's Initials:	Date:		
Initial only after you have h	ad sufficient tii	me to read and understand the inf	formation.
	Cost of Edu	cational Program	
Total charges for the program charges may be higher for study		ompleting on-time in 2021: \$35,298 ot complete on-time.	50. Total
Total charges for the program may be higher for students that		ompleting on-time in 2020: \$34,648. ete on-time.	Total charges
Student's Initials:	Date:		

Initial only after you have had sufficient time to read and understand the information.



Federal Student Loan Debt

Calendar	Most recent	The	The average	The
Year(s)	three-year	percentage of	amount of	percentage of
	cohort default	enrolled	federal student	graduates in
	rate, as	students in	loan debt of	2020/2021
	reported by the	2020/2021	2020/2021	who took out
	United State	receiving	graduates who	federal
	Department of	federal	took out	student loans
	Education ¹	student loans	federal student	to pay for this
		to pay for this	loans at this	program.
		program.	institution.	
2020	4.8%	81%	\$18,881	92%
2021	0.70%	73%	\$17,636	42%

The percentage of students who defaulted on their federal student loans is called the Cohort Default Rate (CDR). It shows the percentage of this school's students who were more than 270 days (9 months) behind on their federal student loans within three years of when the first payment was due. This is the most recent CDR reported by the U.S. Department of Education.

Student's Initials: ______ Date: ______

Initial only after you have had sufficient time to read and understand the information.





This fact sheet is filed with the Bureau for Private Postsecondary Education. Regardless of any information you may have relating to completion rates, placement rates, starting salaries, or license exam passage rates, this fact sheet contains the information as calculated pursuant to state law.

Any questions a student may have regarding this fact sheet that have not been satisfactorily answered by the institution may be directed to the Bureau for Private Postsecondary Education at 1747 N. Market Blvd, Suite 225, Sacramento, CA 95834, www.bppe.ca.gov, toll-free telephone number (888)370-7589 or by fax (916)263-1897.

G. 1 AV P. A	
Student Name – Print	
Student Signature	Date
School Official	Date



Definitions

- "Number of Students who Began the Program" means the number of students who began a program who were scheduled to complete the program within 100% of the published program length within the reporting calendar year and excludes all students who cancelled during the cancellation period.
- "Students Available for Graduation" is the number of students who began the program minus the number of students who have died, been incarcerated, or been called to active military duty.
- "Number of On-time Graduates" is the number of students who completed the program within 100% of the published program length within the reporting calendar year.
- "On-time Completion Rate" is the number of on-time graduates divided by the number of students available for graduation.
- "150% Graduates" is the number of students who completed the program within 150% of the program length (includes on-time graduates).
- "150% Completion Rate" is the number of students who completed the program in the reported calendar year within 150% of the published program length, including on-time graduates, divided by the number of students available for graduation.
- "Graduates Available for Employment" means the number of graduates minus the number of graduates unavailable for employment.
- "Graduates Unavailable for Employment" means the graduates who, after graduation,
 die, become incarcerated, are called to active military duty, are international students that
 leave the United States or do not have a visa allowing employment in the United States,
 or continuing their education in an accredited or bureau-approved postsecondary
 institution.
- "Graduates Employed in the Field" means graduates who beginning within six months after a student completes the applicable educational program are gainfully employed, whose employment has been reported, and for whom the institution has documented verification of employment. For occupations for which the state requires passing an examination available after a student completes an applicable educational program.
- "Placement Rate Employed in the Field" is calculated by dividing the number of graduates gainfully employed in the filed by the number of graduates available for employment.
- "Number of Graduates Taking Exam" is the number of graduates who took the first available exam in the reported calendar year.
- "First Available Exam Date" is the date for the first available exam after a student completed a program.
- "Passage Rate" is calculated by dividing the number of graduates who passed the exam by the number of graduates who took the reported licensing exam.



Platt College 1400 South Douglass Rd Suite 150, Anaheim CA 92806 714-333-9606 • www.plattcollege.edu

- "Number Who Passed First Available Exam" is the number of graduates who took and passed the first available licensing exam after completing the program.
- "No Salary Information Reported" is the number of graduates for whom, after making reasonable attempts, the school was not able to obtain salary information.



Student's Right To Cancel

1. You may cancel your contract for school, without any penalty or obligation up to and including the seventh calendar day following your first class session as described in the Notice of Cancellation form that will be given to you at the first class you attend.

Read the Notice of Cancellation form for an explanation of your cancellation rights and responsibilities. If you have lost your Notice of Cancellation form, ask the school for a sample copy.

- 2. After the end of the cancellation period, you also have the right to stop school at any time, and you have the right to receive a refund for the part of the course not taken. Your refund rights are described in the contract. If you have lost your contract, ask the school for a description of the refund policy
- 3. If the school closes before you graduate, you may be entitled to a refund. Contact the Bureau for Private Postsecondary Education at the address and telephone number printed below for information.
- 4. If you have any complaints, questions, or problems which you cannot work out with the school, write or call:

Bureau for Private Postsecondary Education PO Box 980818 Sacramento, CA 95798-0818 (916) 574-7774

Student's Initials:	Date:	<u> </u>
Initial only after you ha	ve had sufficient time to read a	nd understand the information



SCHOOL PERFORMANCE FACT SHEET CALENDAR YEARS 2020 & 2021

Web Development Programming and Coding, Diploma – 7 Months On-Time Completion Rates (Graduation Rates)

Includes data for the two calendar years prior to reporting.

Calendar Year	Number of Students Who Began the Program	Students Available for Graduation	Number of On-Time Graduates	On-Time Completion Rate
2020	0	0	0	0%
2021		0	0	0%

Student's Initials:	Date:
---------------------	-------

Initial only after you have had sufficient time to read and understand the information.

Job Placement Rates

Includes data for the two calendar years prior to reporting.

Calendar	Number	Number of	Graduates	Graduates	Placement
Year	of	Graduates	Available for	Employed	Rate %
	Students		Employment	in the Field	Employed
	Who				in the Field
	Began				
	Program				
2020	0	0	0	0	0%
2021	0	0	0	0	0%

You may obtain from the institution a list of the employment positions determined to be in the field for which a student received education and training by contacting the Director of Career Services.



Gainfully Employed Categories

Includes data for the two calendar years prior to reporting.

Part-Time vs. Full-Time Employment

Calendar Year	Graduates Employed in the Field 20-29 Hours per Week	Graduates Employed in the Field at Least 30 Hours per Week	Total Graduates Employed in the Field
2020	0	0	0
2021	0	0	0

Student's Initials:	Date:	
Initial only after you ha	ave had sufficient time	e to read and understand the information

Single Position vs. Concurrent Aggregated Position

Calendar	Graduates	Graduates Employed in	Total Graduates
Year	Employed in the	the Field in Concurrent	Employed in the
	Field in a Single	Aggregated Positions	Field
	Position		
2020	0	0	0
2021	0	0	0



Self-Employed / Freelance Positions

Calendar Year	Graduates Employed who are Self- Employed or Working Freelance	Total Graduate Employed in the Field
2020	0	0
2021	0	0

Institutional Employment

Calendar Year	Graduates Employed in the Field who are Employed by the Institution, an Employer Owned by the Institution, or an Employer who Shares Ownership with the Institution.	Total Graduates Employed in the Field
2020	0	0
2021	0	0

Student's Initials:	Date:			
Initial only after you have	had sufficient tim	ne to read and unde	rstand the information.	



License Examination Passage Rates

Includes data for the two calendar years prior to reporting. This program does not have a license examination.

Calendar Year	Number of Graduates in Calendar Year	Number of Graduates Taking Exam	Number Who Passed First Available Exam	Number Who Failed First Available Exam	Passage Rate
2020	NA	NA	NA	NA	NA
2021	NA	NA	NA	NA	NA

Licensure examination passage data is not available from the state agency administering the examination. We are unable to collect data from 0 graduates.

Student's Initials:	Date:
Initial only after you have had so	ufficient time to read and understand the information.



Includes data for the two calendar years prior to reporting.

Annual salary and wages reported for graduates employed in the field.

Calen	Graduat	Gradu	\$10 ,	\$15,	\$30,	\$35,	\$55 ,	\$80,	No
dar	es	ates	001 -	001 -	001 -	001 -	001 -	000 -	Salar
Year	Availabl	Emplo	\$15 ,	\$20 ,	\$35,	\$40,	\$60 ,	\$85,	y
	e for	yed in	000	000	000	000	000	001	Repor
	Employ	Field							ted
	ment								
2020	0	0	0	0	0	0	0	0	0
2020		•	Ŭ	-					

A list of sources used to substantiate salary disclosures is available from the school. Please see the Director of Career Services.

Student's Initials:	Date:	
Initial only after you have h	ad sufficient tim	ne to read and understand the information.
	~ 451	
	Cost of Educ	ational Program
Total charges for the program be higher for students that do		npleting on-time in 2021: NA. Total charges may -time.
Total charges for the program may be higher for students that		impleting on-time in 2020: \$9,831. Total charges te on-time.
Student's Initials:	Date:	
Initial only after you have h	ad sufficient tim	ne to read and understand the information.

Federal Student Loan Debt

Platt College 1400 South Douglass Rd Suite 150, Anaheim CA 92806 714-333-9606 • www.plattcollege.edu

Calendar	Most recent	The	The average	The
Year(s)	three-year	percentage of	amount of	percentage of
	cohort default	enrolled	federal student	graduates in
	rate, as	students in	loan debt of	2020/2021
	reported by the	2020/2021	2020/2021	who took out
	United State	receiving	graduates who	federal
	Department of	federal	took out	student loans
	Education ¹	student loans	federal student	to pay for this
		to pay for this	loans at this	program.
		program.	institution.	
2020	4.8%	0%	\$18,881	0%
2021	0.70%	0%	\$17,636	0%

¹The percentage of students who defaulted on their federal student loans is called the Cohort Default Rate (CDR). It shows the percentage of this school's students who were more than 270 days (9 months) behind on their federal student loans within three years of when the first payment was due. This is the most recent CDR reported by the U.S. Department of Education.

Student's Initials:	Date:

Initial only after you have had sufficient time to read and understand the information.

This fact sheet is filed with the Bureau for Private Postsecondary Education. Regardless of any information you may have relating to completion rates, placement rates, starting salaries, or

Platt College 1400 South Douglass Rd Suite 150, Anaheim CA 92806 714-333-9606 • www.plattcollege.edu

license exam passage rates, this fact sheet contains the information as calculated pursuant to state law.

Any questions a student may have regarding this fact sheet that have not been satisfactorily answered by the institution may be directed to the Bureau for Private Postsecondary Education at 1747 N. Market Blvd, Suite 225, Sacramento, CA 95834, www.bppe.ca.gov, toll-free telephone number (888)370-7589 or by fax (916)263-1897.

Student Name – Print	
Student Signature	Date
School Official	Date

Definitions

• "Number of Students who Began the Program" means the number of students who began a program who were scheduled to complete the program within 100% of the published



program length within the reporting calendar year and excludes all students who cancelled during the cancellation period.

- "Students Available for Graduation" is the number of students who began the program minus the number of students who have died, been incarcerated, or been called to active military duty.
- "Number of On-time Graduates" is the number of students who completed the program within 100% of the published program length within the reporting calendar year.
- "On-time Completion Rate" is the number of on-time graduates divided by the number of students available for graduation.
- "150% Graduates" is the number of students who completed the program within 150% of the program length (includes on-time graduates).
- "150% Completion Rate" is the number of students who completed the program in the reported calendar year within 150% of the published program length, including on-time graduates, divided by the number of students available for graduation.
- "Graduates Available for Employment" means the number of graduates minus the number of graduates unavailable for employment.
- "Graduates Unavailable for Employment" means the graduates who, after graduation,
 die, become incarcerated, are called to active military duty, are international students that
 leave the United States or do not have a visa allowing employment in the United States,
 or continuing their education in an accredited or bureau-approved postsecondary
 institution.
- "Graduates Employed in the Field" means graduates who beginning within six months after a student completes the applicable educational program are gainfully employed, whose employment has been reported, and for whom the institution has documented verification of employment. For occupations for which the state requires passing an examination available after a student completes an applicable educational program.
- "Placement Rate Employed in the Field" is calculated by dividing the number of graduates gainfully employed in the filed by the number of graduates available for employment.
- "Number of Graduates Taking Exam" is the number of graduates who took the first available exam in the reported calendar year.
- "First Available Exam Date" is the date for the first available exam after a student completed a program.
- "Passage Rate" is calculated by dividing the number of graduates who passed the exam by the number of graduates who took the reported licensing exam.
- "Number Who Passed First Available Exam" is the number of graduates who took and passed the first available licensing exam after completing the program.
- "No Salary Information Reported" is the number of graduates for whom, after making reasonable attempts, the school was not able to obtain salary information.



Student's Right To Cancel

714-333-9606 • www.plattcollege.edu

1. You may cancel your contract for school, without any penalty or obligation up to and including the seventh calendar day following your first class session as described in the Notice of Cancellation form that will be given to you at the first class you attend.

Read the Notice of Cancellation form for an explanation of your cancellation rights and responsibilities. If you have lost your Notice of Cancellation form, ask the school for a sample copy.

- 2. After the end of the cancellation period, you also have the right to stop school at any time, and you have the right to receive a refund for the part of the course not taken. Your refund rights are described in the contract. If you have lost your contract, ask the school for a description of the refund policy
- 3. If the school closes before you graduate, you may be entitled to a refund. Contact the Bureau for Private Postsecondary Education at the address and telephone number printed below for information.
- 4. If you have any complaints, questions, or problems which you cannot work out with the school, write or call:

Bureau for Private Postsecondary Education PO Box 980818 Sacramento, CA 95798-0818 (916) 574-7774

Student's Initials:	Date:	
Initial only after you have	ve had sufficient time to read	and understand the information